

# Situation Report #593 COVID-19

Grey Bruce Health Unit | Incident Management System

October 31, 2021

Current Situation: The province, including Grey Bruce, are in <u>Step 3</u>, see <u>Provincial Plans</u> to reopen safely.

# Follow the 3 W's – <u>W</u>ash hands frequently, <u>W</u>atch distance (ideally 6ft), and <u>W</u>ear face covering correctly, and the 2 A's - Avoid Crowds and Arrange for outdoor activities instead of indoors whenever possible.

GET YOUR VACCINE - SEE THE SCHEDULE

Ontario Releases Plan to Safely Reopen Ontario and Manage COVID-19 for the Long-Term | Ontario Newsroom Have a Safe and Happy Halloween!

# Case counts and vaccine data is taken from GBHU Epidemiological Reports as of 23:59 hrs, October 30, 2021: All data is preliminary and subject to change. Future situation reports will be updated accordingly.

- 4 new cases reported in past 24 hours in Grey Bruce: 1 Brockton, 1 Hanover, 1 Kincardine, 1 West Grey
- 2413 confirmed cases
- 33 active cases
- 213 active high-risk contacts
- 2353 resolved cases
- 2 confirmed local active cases hospitalized in Grey Bruce due to COVID-19
  - o 0 confirmed case from Grey Bruce is hospitalized outside of Grey Bruce due to COVID-19
- 15 deaths in Grey Bruce
  - +1 death related to a Grey Bruce resident that acquired the infection and was treated outside of Grey Bruce
  - +7 deaths related to Grey Bruce residents that acquired the infection in Grey Bruce however passed away outside of Grey Bruce
  - Local and Provincial data may not align as cases with unconfirmed cause of death are not included above but <u>are</u> included in the Provincial data.
- 121 cases reported in health care workers; reports health care workers living in Grey Bruce and working both in and outside Grey Bruce

# Active Outbreaks:

- 0 Facility(ies) in COVID-19 outbreak. Reported in <u>Hospitals</u>
- 0 Facility(ies) in COVID-19 outbreak. Reported in Long-Term Care/Retirement Homes
- 0 Facility(ies) in COVID-19 outbreak. Reported in <u>Schools</u>
- 1 Facility(ies) in COVID-19 outbreak. Reported in <u>Childcare Centres</u>
  - Vicki's Sandbox Daycare, Hanover

#### Dismissed Cohort(s) - based on 1 case (probable or confirmed) - (more than 1 confirmed case triggers outbreak)

- <u>O Childcare Facility(ies) reporting dismissed cohort(s)</u>
- <u>4 School(s) reporting dismissed cohorts(s)</u>
  - 2 Cohorts Kincardine District Senior School
  - o 1 Cohort Hanover Heights Community School
  - o 1 Cohort Huron Heights Public School
  - 1 Cohort Kincardine Tiverton Township Public School

### Vaccine – for detailed information please visit Website and Dashboard

- 1,349 COVID-19 vaccines given in the past 7 days
- 242,455 total doses of COVID-19 vaccine administered in Grey and Bruce

# Future Vaccination Planning: Vaccine Schedule

- For week of November 1st, first and second dose Pop-Up vaccine Clinics details at <u>Vaccine Schedule</u> (Make sure to scroll to the proper page of the schedule)
- Clinics are walk-in, no appointment needed. Please review the schedule above.

## Actions Taken In the Past 24 Hours:

- Media Release Enhanced COVID-19 Vaccine Clinics as Eligibility Expands
- GBHU COVID-19 Team continue with case and contact management, reporting, and responding to COVID-19 related calls. Contact tracing exceeds provincial targets with 100% of all cases contacted within 24 hours
- GBHU Team continue to ensure essential public health activities not related to COVID-19

Provincial COVID-19 Data - https://covid-19.ontario.ca/data

- Provincial Testing Data
- <u>Provincial Hospitalization Data</u>
- Provincial Likely Source of Infection Data
- <u>Raw Data to Download Provincial</u>

## PLEASE NOTE: All data is preliminary and subject to change. Future situation reports will be updated accordingly.

#### **Media Relations**

Media inquiries should be directed to <u>AdminMedicalOfficer@publichealthgreybruce.on.ca</u> 519-376-9420 or 1-800-263-3456 ext. 3940

Vaccine data overview not available on holidays and weekends. Will be updated Monday, November 1.

Resolved and Active Case by Municipality data not available on holidays and weekends. Will be updated Monday, November 1.



# Situation Report #592 COVID-19

Grey Bruce Health Unit | Incident Management System

October 30, 2021

Current Situation: The province, including Grey Bruce, are in <u>Step 3</u>

Follow the 3 W's – <u>W</u>ash hands frequently, <u>W</u>atch distance (ideally 6ft), and <u>W</u>ear face covering correctly, and the 2 A's - <u>A</u>void Crowds and <u>A</u>rrange for outdoor activities instead of indoors whenever possible.

GET YOUR VACCINE – <u>SEE THE SCHEDULE</u>

Ontario Releases Plan to Safely Reopen Ontario and Manage COVID-19 for the Long-Term | Ontario Newsroom

## Case counts and vaccine data is taken from GBHU Epidemiological Reports as of 23:59 hrs, October 29, 2021:

All data is preliminary and subject to change. Future situation reports will be updated accordingly.

- 1 new cases reported in past 24 hours in Grey Bruce: 1 Kincardine
- 2409 confirmed cases
- 28 active cases
- 216 active high-risk contacts
- 2354 resolved cases
- 2 confirmed local active cases hospitalized in Grey Bruce due to COVID-19
  - 0 confirmed case from Grey Bruce is hospitalized outside of Grey Bruce due to COVID-19
- 15 deaths in Grey Bruce
  - +1 death related to a Grey Bruce resident that acquired the infection and was treated outside of Grey Bruce
  - +7 deaths related to Grey Bruce residents that acquired the infection in Grey Bruce however passed away outside of Grey Bruce
  - Local and Provincial data may not align as cases with unconfirmed cause of death are not included above but <u>are</u> included in the Provincial data.
- 121 cases reported in health care workers; reports health care workers living in Grey Bruce and working both in and outside Grey Bruce

# **Active Outbreaks:**

- 0 Facility(ies) in COVID-19 outbreak. Reported in Hospitals
- 0 Facility(ies) in COVID-19 outbreak. Reported in <u>Long-Term Care/Retirement Homes</u>
- 0 Facility(ies) in COVID-19 outbreak. Reported in <u>Schools</u>
- 1 Facility(ies) in COVID-19 outbreak. Reported in <u>Childcare Centres</u>
  - Vicki's Sandbox Daycare, Hanover

## Dismissed Cohort(s) – based on 1 case (probable or confirmed) - (more than 1 confirmed case triggers outbreak)

- <u>O Childcare Facility(ies) reporting dismissed cohort(s)</u>
- <u>4 School(s) reporting dismissed cohorts(s)</u>
  - 2 Cohorts Kincardine District Senior School
  - 1 Cohort Hanover Heights Community School
  - o 1 Cohort Huron Heights Public School
  - 1 Cohort Kincardine Tiverton Township Public School

### Vaccine – for detailed information please visit Website and Dashboard

- 1,349 COVID-19 vaccines given in the past 7 days
- 242,455 total doses of COVID-19 vaccine administered in Grey and Bruce

## Future Vaccination Planning: Vaccine Schedule

- For week of November 1st, first and second dose Pop-Up vaccine Clinics details at <u>Vaccine Schedule</u> (Make sure to scroll to the proper page of the schedule)
- Clinics are walk-in, no appointment needed. Please review the schedule above.

## Actions Taken In the Past 24 Hours:

- ٠
- GBHU COVID-19 Team continue with case and contact management, reporting, and responding to COVID-19 related calls. Contact tracing exceeds provincial targets with 100% of all cases contacted within 24 hours
- GBHU Team continue to ensure essential public health activities not related to COVID-19

Provincial COVID-19 Data - https://covid-19.ontario.ca/data

- Provincial Testing Data
- Provincial Hospitalization Data
- <u>Provincial Likely Source of Infection Data</u>
- Raw Data to Download Provincial

## PLEASE NOTE: All data is preliminary and subject to change. Future situation reports will be updated accordingly.

#### **Media Relations**

Media inquiries should be directed to <u>AdminMedicalOfficer@publichealthgreybruce.on.ca</u> 519-376-9420 or 1-800-263-3456 ext. 3940

Vaccine data overview not available on holidays and weekends. Will be updated Monday, November 1.

Resolved and Active Case by Municipality data not available on holidays and weekends. Will be updated Monday, November 1.



# Situation Report #591 COVID-19

Grey Bruce Health Unit | Incident Management System

October 29, 2021

Current Situation: The province, including Grey Bruce, are in <u>Step 3</u>

Follow the 3 W's – <u>W</u>ash hands frequently, <u>W</u>atch distance (ideally 6ft), and <u>W</u>ear face covering correctly, and the 2 A's - Avoid Crowds and Arrange for outdoor activities instead of indoors whenever possible.

GET YOUR VACCINE – <u>SEE THE SCHEDULE</u>

Ontario Releases Plan to Safely Reopen Ontario and Manage COVID-19 for the Long-Term | Ontario Newsroom

## Case counts and vaccine data is taken from GBHU Epidemiological Reports as of 23:59 hrs, October 28, 2021:

All data is preliminary and subject to change. Future situation reports will be updated accordingly.

- 5 new cases reported in past 24 hours in Grey Bruce: 4 Kincardine, 1 Northern Bruce Peninsula
- 2407 confirmed cases
- 28 active cases
- 203 active high-risk contacts
- 2352 resolved cases
- 2 confirmed local active cases hospitalized in Grey Bruce due to COVID-19
  - o 0 confirmed case from Grey Bruce is hospitalized outside of Grey Bruce due to COVID-19
- 15 deaths in Grey Bruce
  - +1 death related to a Grey Bruce resident that acquired the infection and was treated outside of Grey Bruce
  - +7 deaths related to Grey Bruce residents that acquired the infection in Grey Bruce however passed away outside of Grey Bruce
  - Local and Provincial data may not align as cases with unconfirmed cause of death are not included above but <u>are</u> included in the Provincial data.
- 121 cases reported in health care workers; reports health care workers living in Grey Bruce and working both in and outside Grey Bruce

# Active Outbreaks:

- 0 Facility(ies) in COVID-19 outbreak. Reported in Hospitals
- 0 Facility(ies) in COVID-19 outbreak. Reported in <u>Long-Term Care/Retirement Homes</u>
- 0 Facility(ies) in COVID-19 outbreak. Reported in <u>Schools</u>
- 0 Facility(ies) in COVID-19 outbreak. Reported in <u>Childcare Centres</u>

Dismissed Cohort(s) – based on 1 case (probable or confirmed) - (more than 1 confirmed case triggers outbreak)

- <u>1 Childcare Facility(ies) reporting dismissed cohort(s)</u>
  - Vicki's Sandbox Daycare, Hanover
- <u>4 School(s) reporting dismissed cohorts(s)</u>
  - 2 Cohorts Kincardine District Senior School
  - o 1 Cohort Hanover Heights Community School
  - o 1 Cohort Huron Heights Public School
  - o 1 Cohort Kincardine Tiverton Township Public School

## Vaccine – for detailed information please visit Website and Dashboard

- 1,349 COVID-19 vaccines given in the past 7 days
- 242,455 total doses of COVID-19 vaccine administered in Grey and Bruce

# Future Vaccination Planning: Vaccine Schedule

- For week of October 25th, first and second dose Pop-Up vaccine Clinics details at <u>Vaccine Schedule</u> (Make sure to scroll to the proper page of the schedule)
- Clinics are walk-in, no appointment needed. Please review the schedule above.

## Actions Taken In the Past 24 Hours:

- GBHU COVID-19 Team continue with case and contact management, reporting, and responding to COVID-19 related calls. Contact tracing exceeds provincial targets with 100% of all cases contacted within 24 hours
- GBHU Team continue to ensure essential public health activities not related to COVID-19

Provincial COVID-19 Data - https://covid-19.ontario.ca/data

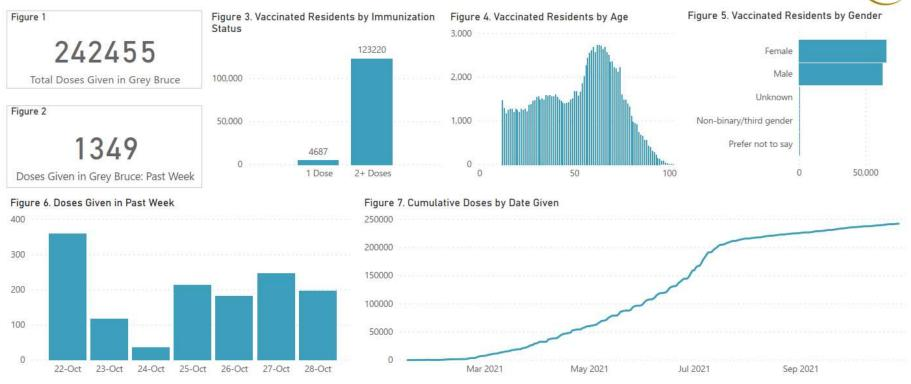
- Provincial Testing Data
- Provincial Hospitalization Data
- Provincial Likely Source of Infection Data
- Raw Data to Download Provincial

## PLEASE NOTE: All data is preliminary and subject to change. Future situation reports will be updated accordingly.

#### Media Relations

Media inquiries should be directed to AdminMedicalOfficer@publichealthgreybruce.on.ca 519-376-9420 or 1-800-263-3456 ext. 3940

# **GREY BRUCE COVID-19 VACCINATION OVERVIEW**



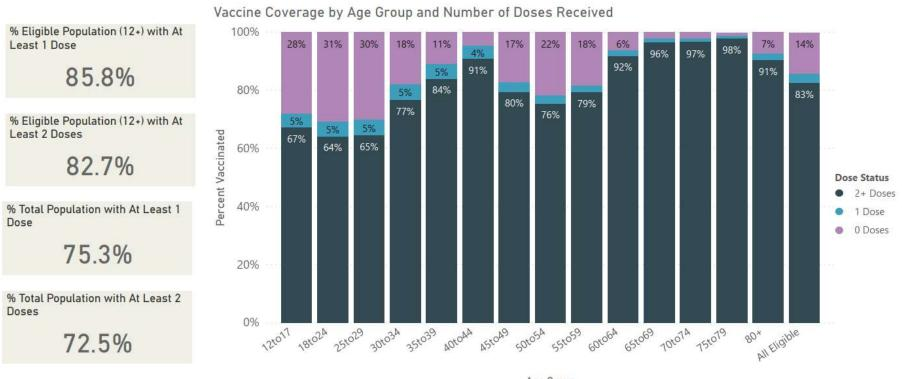
PUBLIC

FAIT

Data notes: Figures 1, 2, 6, and 7 represent COVID-19 vaccines administered in the Grey Bruce Health Region, both by the Grey Bruce Health Unit and participating partner organizations. These figures include all doses administered in Grey Bruce, regardless of whether they were given to Grey Bruce residents. These include first, second and any subsequent doses, and do not represent a unique count of individuals. Figures 3, 4, and 5 represent residents of Grey Bruce, who have received one or more doses of a COVID-19 vaccine, regardless of where the vaccine was received Data source: data extracted from COVax-ON via IntelliHEALTH.

Data last refreshed October 29, 2021. Data are refreshed daily on weekdays and are current up to 11:59 PM on the previous day.

# **GREY BRUCE COVID-19 VACCINATION COVERAGE**



Data notes: Population coverage estimates represent residents of Grey Bruce who have received one or more doses of a COVID-19 vaccine, regardless of where the vaccine was received. Data source: Number of vaccinated clients extracted from COVax-ON via IntelliHEALTH. Population estimates: Ministry of Finance Population Projections by County from CY2015 - CY2041, based on the CY2017 Census Note that labels in the figure "Vaccine Coverage by Age Group and Number of Doses Received" may not be visible if the percentage is small. Data last refreshed October 29, 2021. Data are refreshed daily on weekdays and are current up to 11:59 PM on the previous day.

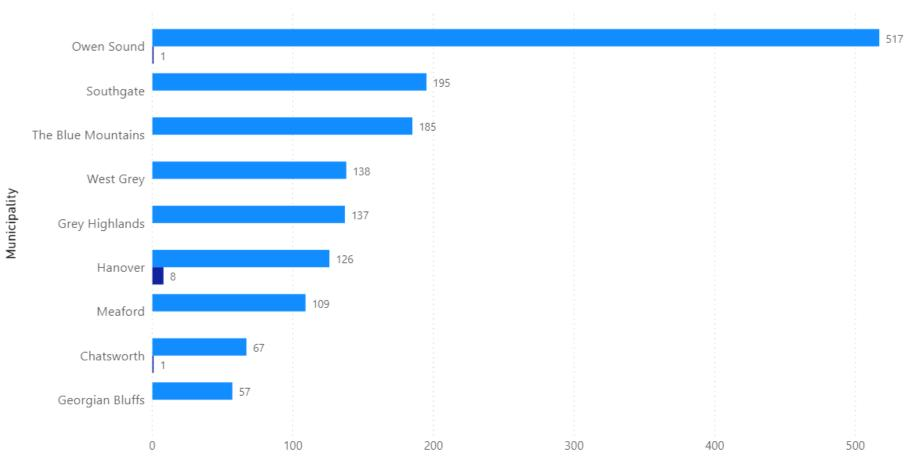
Age Group

PUBLIC

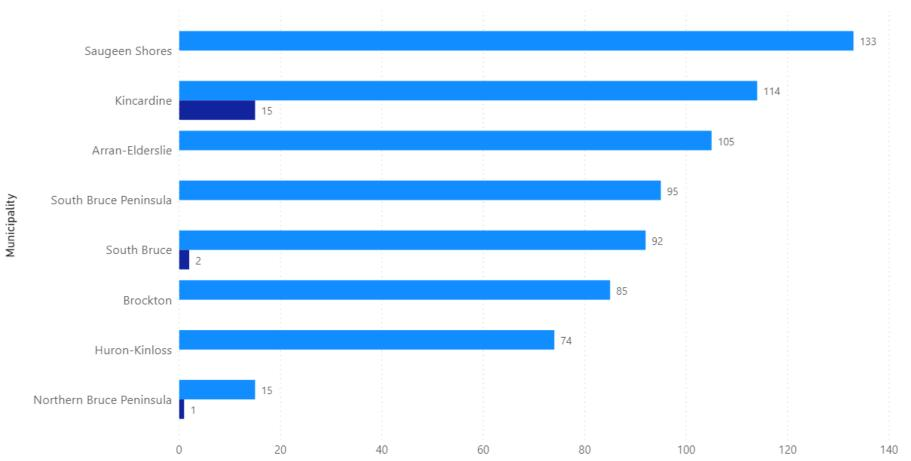
FAITH

# Grey County

Resolved
Active

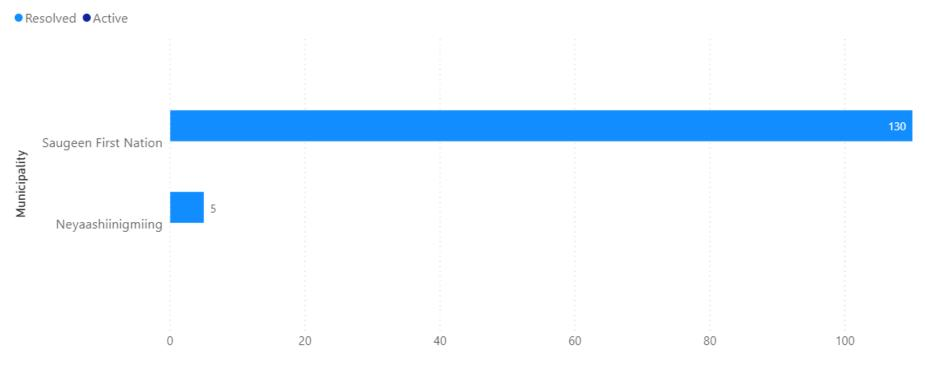


### Bruce County



Resolved
Active

### **First Nation Communities**





# Situation Report #590 COVID-19

Grey Bruce Health Unit | Incident Management System

October 28, 2021

Current Situation: The province, including Grey Bruce, are in <u>Step 3</u>

Follow the 3 W's – <u>W</u>ash hands frequently, <u>W</u>atch distance (ideally 6ft), and <u>W</u>ear face covering correctly, and the 2 A's - Avoid Crowds and Arrange for outdoor activities instead of indoors whenever possible.

GET YOUR VACCINE – SEE THE SCHEDULE

Ontario Releases Plan to Safely Reopen Ontario and Manage COVID-19 for the Long-Term | Ontario Newsroom

# Case counts and vaccine data is taken from GBHU Epidemiological Reports as of 23:59 hrs, October 27, 2021:

All data is preliminary and subject to change. Future situation reports will be updated accordingly.

- 17 new cases reported in past 24 hours in Grey Bruce: 9 Kincardine, 7 Hanover, 1 South Bruce
- 2404 confirmed cases
- 27 active cases
- 114 active high-risk contacts
- 2350 resolved cases
- 2 confirmed local active cases hospitalized in Grey Bruce due to COVID-19
  - o 0 confirmed case from Grey Bruce is hospitalized outside of Grey Bruce due to COVID-19
- 15 deaths in Grey Bruce
  - +1 death related to a Grey Bruce resident that acquired the infection and was treated outside of Grey Bruce
  - +7 deaths related to Grey Bruce residents that acquired the infection in Grey Bruce however passed away outside of Grey Bruce
  - Local and Provincial data may not align as cases with unconfirmed cause of death are not included above but <u>are</u> included in the Provincial data.
- 120 cases reported in health care workers; reports health care workers living in Grey Bruce and working both in and outside Grey Bruce

# **Active Outbreaks:**

- 0 Facility(ies) in COVID-19 outbreak. Reported in Hospitals
- 0 Facility(ies) in COVID-19 outbreak. Reported in Long-Term Care/Retirement Homes
- 0 Facility(ies) in COVID-19 outbreak. Reported in <u>Schools</u>
- 0 Facility(ies) in COVID-19 outbreak. Reported in <u>Childcare Centres</u>

Dismissed Cohort(s) – based on 1 case (probable or confirmed) - (more than 1 confirmed case triggers outbreak)

- <u>1 Childcare Facility(ies) reporting dismissed cohort(s)</u>
  - Vicki's Sandbox Daycare, Hanover
- <u>4 School(s) reporting dismissed cohorts(s)</u>
  - 2 Cohorts Kincardine District Senior School
  - o 1 Cohort Hanover Heights Community School
  - o 1 Cohort Huron Heights Public School
  - 1 Cohort Kincardine Tiverton Township Public School

## Vaccine – for detailed information please visit Website and Dashboard

- 1,493 COVID-19 vaccines given in the past 7 days
- 242,229 total doses of COVID-19 vaccine administered in Grey and Bruce

# Future Vaccination Planning: Vaccine Schedule

- For week of October 25th, first and second dose Pop-Up vaccine Clinics details at <u>Vaccine Schedule</u> (Make sure to scroll to the proper page of the schedule)
- Clinics are walk-in, no appointment needed. Please review the schedule above.

## Actions Taken In the Past 24 Hours:

- GBHU COVID-19 Team continue with case and contact management, reporting, and responding to COVID-19 related calls. Contact tracing exceeds provincial targets with 100% of all cases contacted within 24 hours
- GBHU Team continue to ensure essential public health activities not related to COVID-19

Provincial COVID-19 Data - https://covid-19.ontario.ca/data

- Provincial Testing Data
- Provincial Hospitalization Data
- Provincial Likely Source of Infection Data
- Raw Data to Download Provincial

## PLEASE NOTE: All data is preliminary and subject to change. Future situation reports will be updated accordingly.

#### Media Relations

Media inquiries should be directed to AdminMedicalOfficer@publichealthgreybruce.on.ca 519-376-9420 or 1-800-263-3456 ext. 3940

# **GREY BRUCE COVID-19 VACCINATION OVERVIEW**

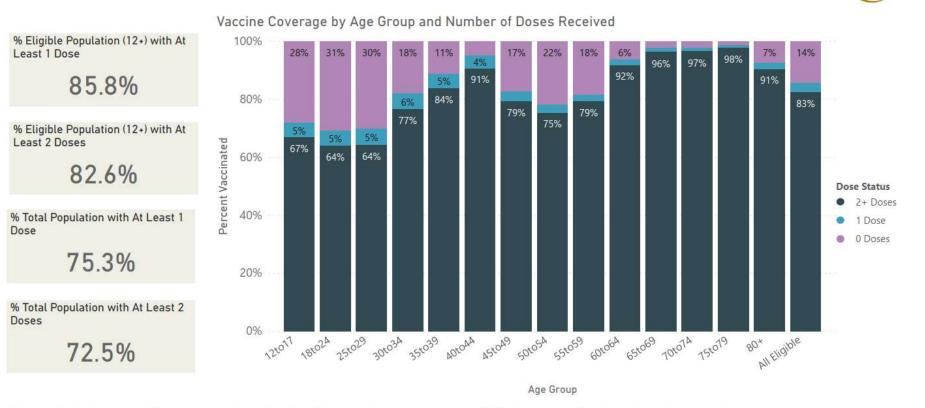
Figure 5. Vaccinated Residents by Gender Figure 1 Figure 3. Vaccinated Residents by Immunization Figure 4. Vaccinated Residents by Age Status 3.000 242229 123097 Female Male 2.000 Total Doses Given in Grey Bruce 100,000 Unknown Figure 2 50.000 1.000 Non-binary/third gender 1493 Prefer not to say 4749 0 2+ Doses 0 50 100 0 50.000 1 Dose Doses Given in Grey Bruce: Past Week Figure 6. Doses Given in Past Week Figure 7. Cumulative Doses by Date Given 400 250000 200000 300 150000 200 100000 100 50000 0 0 22-Oct 23-Oct 24-Oct 25-Oct 26-Oct 27-Oct Mar 2021 21-Oct May 2021 Jul 2021 Sep 2021

PUBLIC

Data notes: Figures 1, 2, 6, and 7 represent COVID-19 vaccines administered in the Grey Bruce Health Region, both by the Grey Bruce Health Unit and participating partner organizations. These figures include all doses administered in Grey Bruce, regardless of whether they were given to Grey Bruce residents. These include first, second and any subsequent doses, and do not represent a unique count of individuals. Figures 3, 4, and 5 represent residents of Grey Bruce, who have received one or more doses of a COVID-19 vaccine, regardless of where the vaccine was received Data source: data extracted from COVax-ON via IntelliHEALTH.

Data last refreshed October 28, 2021. Data are refreshed daily on weekdays and are current up to 11:59 PM on the previous day.

# **GREY BRUCE COVID-19 VACCINATION COVERAGE**



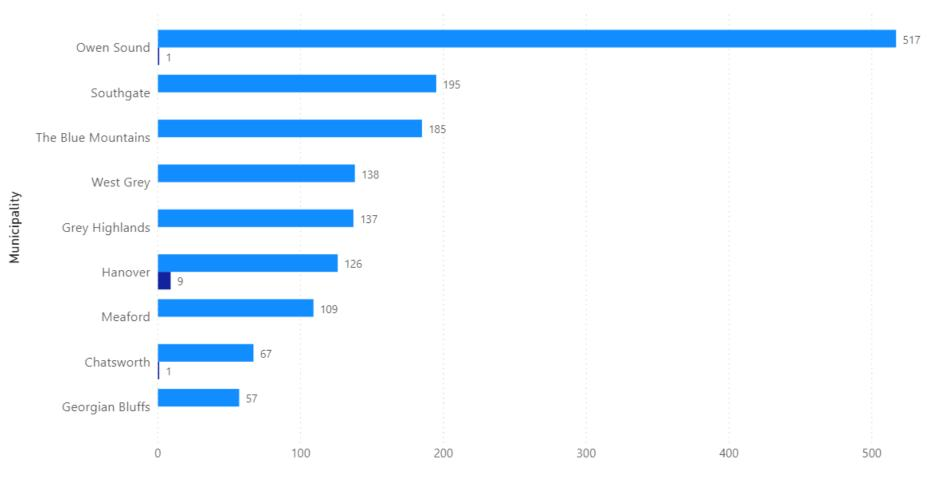
PUBLIC

Data notes: Population coverage estimates represent residents of Grey Bruce who have received one or more doses of a COVID-19 vaccine, regardless of where the vaccine was received. Data source: Number of vaccinated clients extracted from COVax-ON via IntelliHEALTH. Population estimates: Ministry of Finance Population Projections by County from CY2015 - CY2041, based on the CY2017 Census Note that labels in the figure 'Vaccine Coverage by Age Group and Number of Doses Received' may not be visible if the percentage is small.

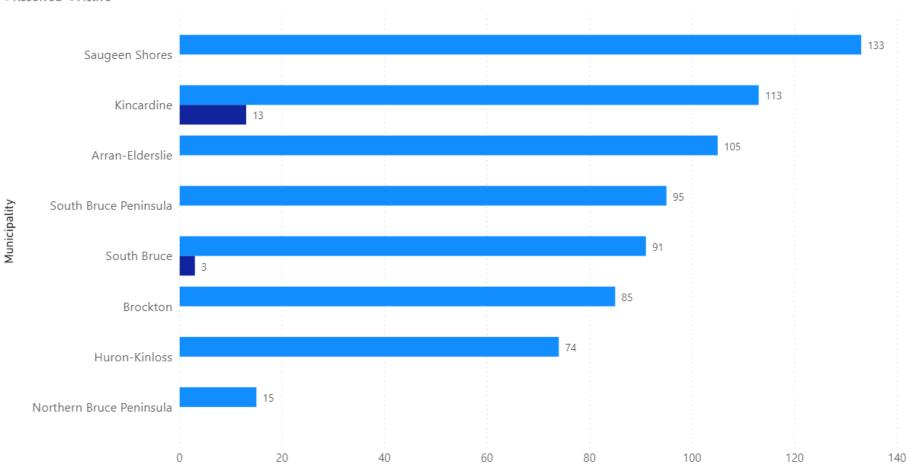
Data last refreshed October 28, 2021. Data are refreshed daily on weekdays and are current up to 11:59 PM on the previous day.

# Grey County

Resolved
Active

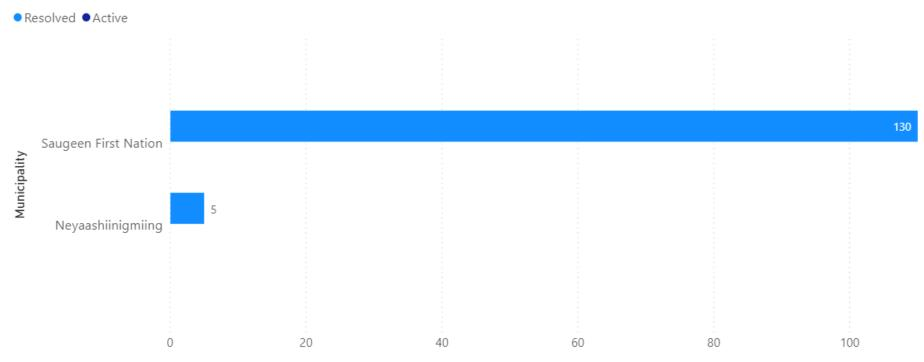


#### Bruce County



Resolved
Active

### **First Nation Communities**





# Situation Report #589 COVID-19

Grey Bruce Health Unit | Incident Management System

October 27, 2021

Current Situation: The province, including Grey Bruce, are in <u>Step 3</u>

Follow the 3 W's – <u>W</u>ash hands frequently, <u>W</u>atch distance (ideally 6ft), and <u>W</u>ear face covering correctly, and the 2 A's - <u>A</u>void Crowds and <u>A</u>rrange for outdoor activities instead of indoors whenever possible.

GET YOUR VACCINE – <u>SEE THE SCHEDULE</u>

Ontario Releases Plan to Safely Reopen Ontario and Manage COVID-19 for the Long-Term | Ontario Newsroom

## Case counts and vaccine data is taken from GBHU Epidemiological Reports as of 23:59 hrs, October 26, 2021:

All data is preliminary and subject to change. Future situation reports will be updated accordingly.

- 1 new cases reported in past 24 hours in Grey Bruce: 1 Owen Sound
- 2387 confirmed cases
- 12 active cases
- 84 active high-risk contacts
- 2348 resolved cases
- 2 confirmed local active cases hospitalized in Grey Bruce due to COVID-19
  - 0 confirmed case from Grey Bruce is hospitalized outside of Grey Bruce due to COVID-19
- 15 deaths in Grey Bruce
  - +1 death related to a Grey Bruce resident that acquired the infection and was treated outside of Grey Bruce
  - +7 deaths related to Grey Bruce residents that acquired the infection in Grey Bruce however passed away outside of Grey Bruce
  - Local and Provincial data may not align as cases with unconfirmed cause of death are not included above but <u>are</u> included in the Provincial data.
- 120 cases reported in health care workers; reports health care workers living in Grey Bruce and working both in and outside Grey Bruce

# **Active Outbreaks:**

- 0 Facility(ies) in COVID-19 outbreak. Reported in Hospitals
- 0 Facility(ies) in COVID-19 outbreak. Reported in Long-Term Care/Retirement Homes
- 0 Facility(ies) in COVID-19 outbreak. Reported in <u>Schools</u>
- 0 Facility(ies) in COVID-19 outbreak. Reported in <u>Childcare Centres</u>

## Dismissed Cohort(s) – based on 1 case (probable or confirmed) - (more than 1 confirmed case triggers outbreak)

<u>O Childcare Facility(ies) reporting dismissed cohort(s)</u>

- <u>2 School(s) reporting dismissed cohorts(s)</u>
  - 2 Cohorts Kincardine District Senior School
  - o 1 Cohort Hanover Heights Community School

### Vaccine – for detailed information please visit Website and Dashboard

- 1,783 COVID-19 vaccines given in the past 7 days
- 241,992 total doses of COVID-19 vaccine administered in Grey and Bruce

# Future Vaccination Planning: Vaccine Schedule

- For week of October 25th, first and second dose Pop-Up vaccine Clinics details at <u>Vaccine Schedule</u> (Make sure to scroll to the proper page of the schedule)
- Clinics are walk-in, no appointment needed. Please review the schedule above.

## Actions Taken In the Past 24 Hours:

- GBHU COVID-19 Team continue with case and contact management, reporting, and responding to COVID-19 related calls. Contact tracing exceeds provincial targets with 100% of all cases contacted within 24 hours
- GBHU Team continue to ensure essential public health activities not related to COVID-19

#### Provincial COVID-19 Data - https://covid-19.ontario.ca/data

- <u>Provincial Testing Data</u>
- Provincial Hospitalization Data
- Provincial Likely Source of Infection Data
- <u>Raw Data to Download Provincial</u>

## PLEASE NOTE: All data is preliminary and subject to change. Future situation reports will be updated accordingly.

#### **Media Relations**

Media inquiries should be directed to <u>AdminMedicalOfficer@publichealthgreybruce.on.ca</u> 519-376-9420 or 1-800-263-3456 ext. 3940

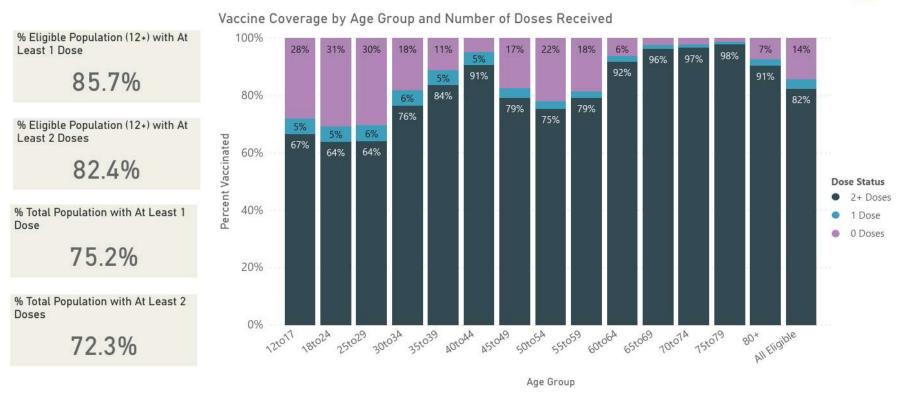
# Vaccine Data Overview Report

#### PUBLIC **GREY BRUCE COVID-19 VACCINATION OVERVIEW** HEALTH Figure 3. Vaccinated Residents by Immunization Figure 4. Vaccinated Residents by Age Figure 5. Vaccinated Residents by Gender Figure 1 Status 3,000 241992 122873 Female Male 2,000 Total Doses Given in Grey Bruce 100,000 Unknown Figure 2 50,000 1.000 Non-binary/third gender 1783 Prefer not to say 4863 0 0 50 2+ Doses 0 100 0 50,000 Doses Given in Grey Bruce: Past Week 1 Dose Figure 6. Doses Given in Past Week Figure 7. Cumulative Doses by Date Given 600 250000 200000 400 150000 100000 200 50000 0 0 23-Oct 25-Oct 20-Oct 21-Oct 22-Oct 24-Oct 26-Oct Mar 2021 May 2021 Jul 2021 Sep 2021

Data notes: Figures 1, 2, 6, and 7 represent COVID-19 vaccines administered in the Grey Bruce Health Region, both by the Grey Bruce Health Unit and participating partner organizations. These figures include all doses administered in Grey Bruce, regardless of whether they were given to Grey Bruce residents. These include first, second and any subsequent doses, and do not represent a unique count of individuals. Figures 3, 4, and 5 represent residents of Grey Bruce, who have received one or more doses of a COVID-19 vaccine, regardless of where the vaccine was received Data source: data extracted from COVax-ON via IntelliHEALTH.

Data last refreshed October 27, 2021. Data are refreshed daily on weekdays and are current up to 11:59 PM on the previous day.

# **GREY BRUCE COVID-19 VACCINATION COVERAGE**

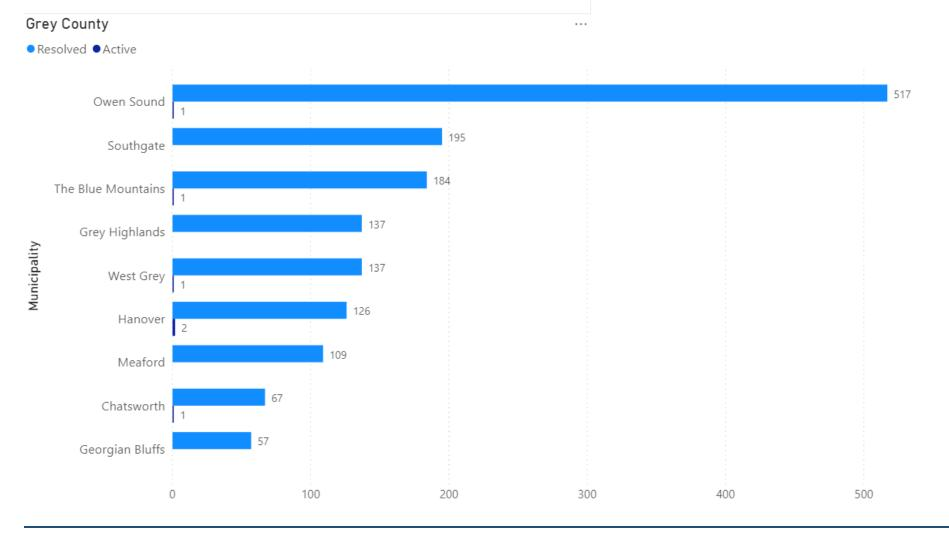


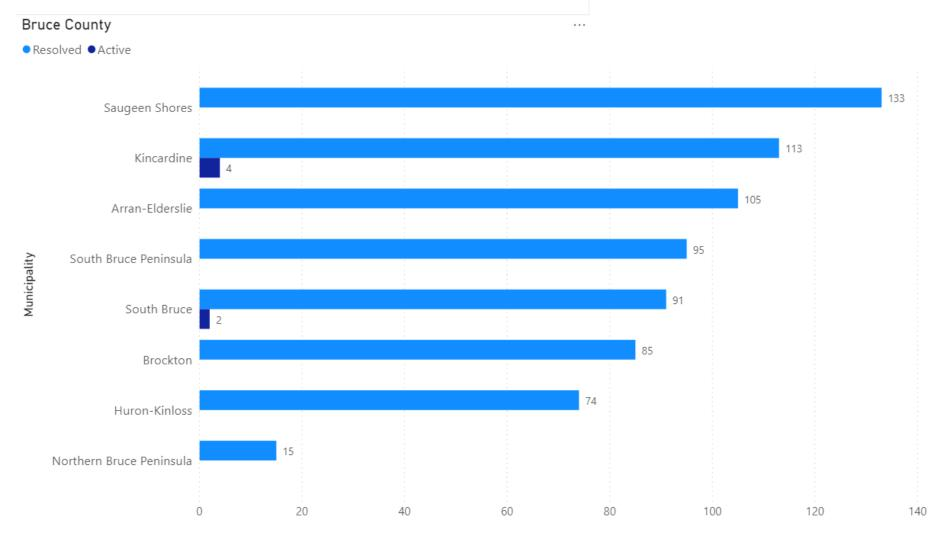
PUBLIC

AITH

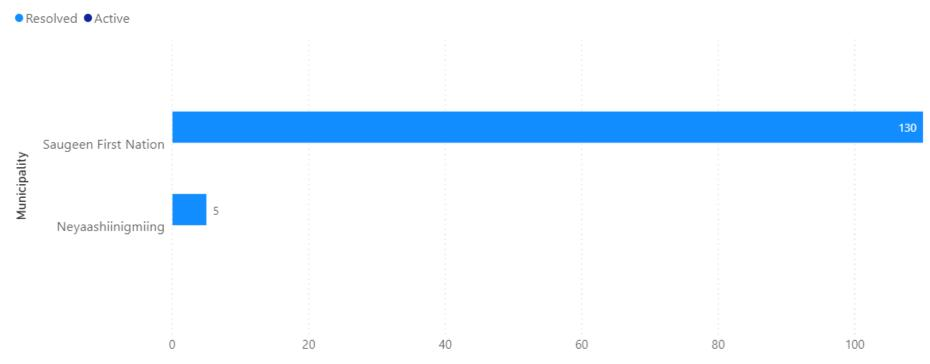
Data notes: Population coverage estimates represent residents of Grey Bruce who have received one or more doses of a COVID-19 vaccine, regardless of where the vaccine was received. Data source: Number of vaccinated clients extracted from COVax-ON via IntelliHEALTH. Population estimates: Ministry of Finance Population Projections by County from CY2015 - CY2041, based on the CY2017 Census Note that labels in the figure 'Vaccine Coverage by Age Group and Number of Doses Received' may not be visible if the percentage is small.

Data last refreshed October 27, 2021. Data are refreshed daily on weekdays and are current up to 11:59 PM on the previous day.





## First Nation Communities





# Situation Report #588 COVID-19

Grey Bruce Health Unit | Incident Management System

October 26, 2021

Current Situation: The province, including Grey Bruce, are in <u>Step 3</u>

Follow the 3 W's – <u>W</u>ash hands frequently, <u>W</u>atch distance (ideally 6ft), and <u>W</u>ear face covering correctly, and the 2 A's - <u>A</u>void Crowds and <u>A</u>rrange for outdoor activities instead of indoors whenever possible.

GET YOUR VACCINE – <u>SEE THE SCHEDULE</u>

Ontario Releases Plan to Safely Reopen Ontario and Manage COVID-19 for the Long-Term | Ontario Newsroom

## Case counts and vaccine data is taken from GBHU Epidemiological Reports as of 23:59 hrs, October 25, 2021:

All data is preliminary and subject to change. Future situation reports will be updated accordingly.

- 2 new cases reported in past 24 hours in Grey Bruce: 1 Hanover, 1 Kincardine
- 2386 confirmed cases
- 13 active cases
- 85 active high-risk contacts
- 2346 resolved cases
- 2 confirmed local active cases hospitalized in Grey Bruce due to COVID-19
  - 0 confirmed case from Grey Bruce is hospitalized outside of Grey Bruce due to COVID-19
- 15 deaths in Grey Bruce
  - +1 death related to a Grey Bruce resident that acquired the infection and was treated outside of Grey Bruce
  - +7 deaths related to Grey Bruce residents that acquired the infection in Grey Bruce however passed away outside of Grey Bruce
  - Local and Provincial data may not align as cases with unconfirmed cause of death are not included above but <u>are</u> included in the Provincial data.
- 120 cases reported in health care workers; reports health care workers living in Grey Bruce and working both in and outside Grey Bruce

# **Active Outbreaks:**

- 0 Facility(ies) in COVID-19 outbreak. Reported in Hospitals
- 0 Facility(ies) in COVID-19 outbreak. Reported in Long-Term Care/Retirement Homes
- 0 Facility(ies) in COVID-19 outbreak. Reported in <u>Schools</u>
- 0 Facility(ies) in COVID-19 outbreak. Reported in <u>Childcare Centres</u>

## Dismissed Cohort(s) – based on 1 case (probable or confirmed) - (more than 1 confirmed case triggers outbreak)

<u>O Childcare Facility(ies) reporting dismissed cohort(s)</u>

- <u>1 School(s) reporting dismissed cohorts(s)</u>
  - o 2 Cohorts Kincardine District Senior School

## Vaccine – for detailed information please visit Website and Dashboard

- 1,892 COVID-19 vaccines given in the past 7 days
- 241,790 total doses of COVID-19 vaccine administered in Grey and Bruce

# Future Vaccination Planning: Vaccine Schedule

- For week of October 25th, first and second dose Pop-Up vaccine Clinics details at <u>Vaccine Schedule</u> (Make sure to scroll to the proper page of the schedule)
- Clinics are walk-in, no appointment needed. Please review the schedule above.

# Actions Taken In the Past 24 Hours:

- Halloween Message from the MOH Message from the MOH (publichealthgreybruce.on.ca)
- GBHU COVID-19 Team continue with case and contact management, reporting, and responding to COVID-19 related calls. Contact tracing exceeds provincial targets with 100% of all cases contacted within 24 hours
- GBHU Team continue to ensure essential public health activities not related to COVID-19

Provincial COVID-19 Data - https://covid-19.ontario.ca/data

- Provincial Testing Data
- Provincial Hospitalization Data
- <u>Provincial Likely Source of Infection Data</u>
- <u>Raw Data to Download Provincial</u>

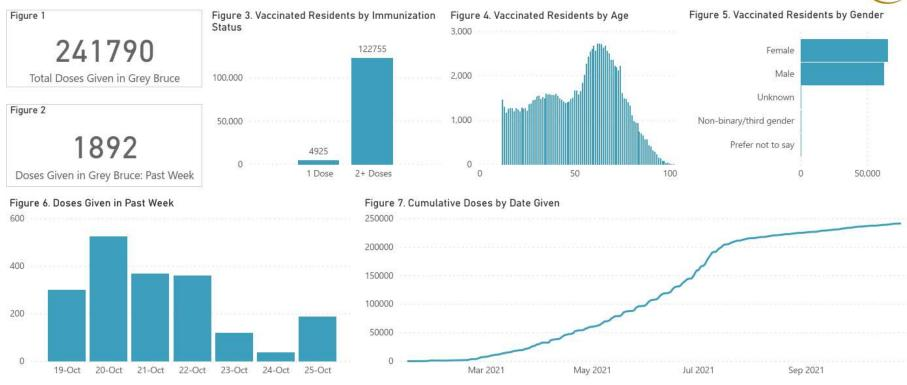
# PLEASE NOTE: All data is preliminary and subject to change. Future situation reports will be updated accordingly.

### **Media Relations**

Media inquiries should be directed to <u>AdminMedicalOfficer@publichealthgreybruce.on.ca</u> 519-376-9420 or 1-800-263-3456 ext. 3940

# Vaccine Data Overview Report

# **GREY BRUCE COVID-19 VACCINATION OVERVIEW**

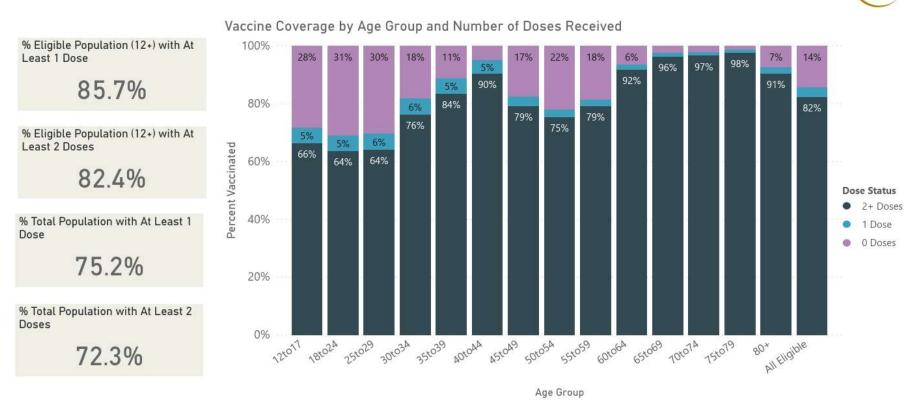


PUBLIC

Data notes: Figures 1, 2, 6, and 7 represent COVID-19 vaccines administered in the Grey Bruce Health Region, both by the Grey Bruce Health Unit and participating partner organizations. These figures include all doses administered in Grey Bruce, regardless of whether they were given to Grey Bruce residents. These include first, second and any subsequent doses, and do not represent a unique count of individuals. Figures 3, 4, and 5 represent residents of Grey Bruce, who have received one or more doses of a COVID-19 vaccine, regardless of where the vaccine was received Data source: data extracted from COVax-ON via IntelliHEALTH.

Data last refreshed October 26, 2021. Data are refreshed daily on weekdays and are current up to 11:59 PM on the previous day.

# **GREY BRUCE COVID-19 VACCINATION COVERAGE**

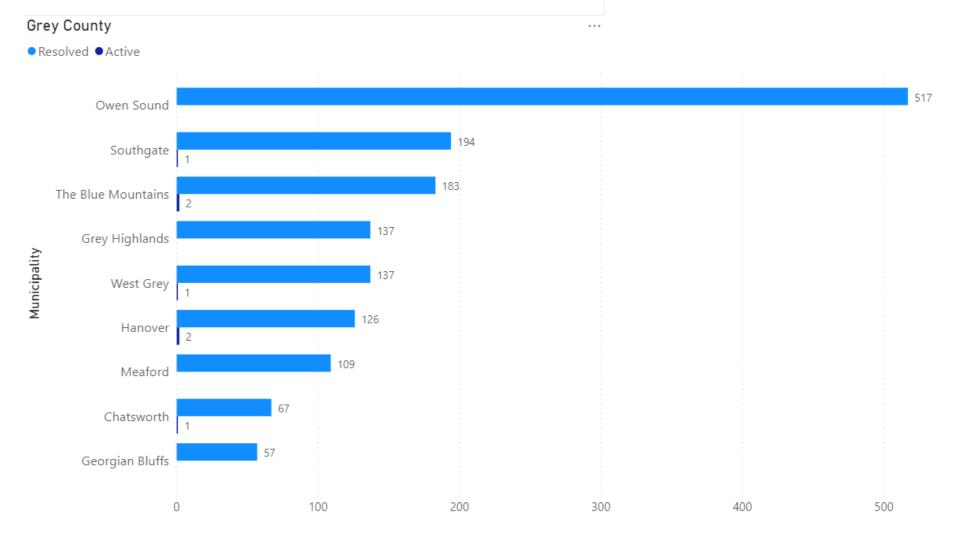


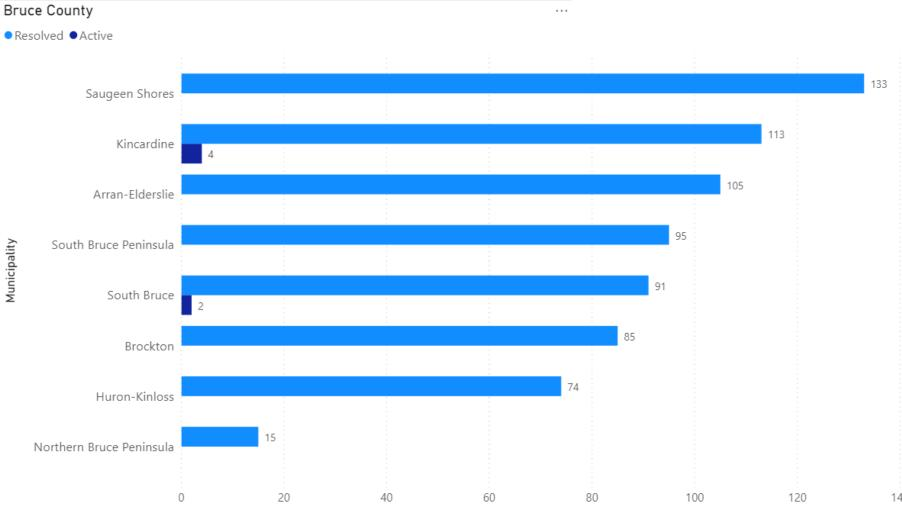
PUBLIC

FAITH

Data notes: Population coverage estimates represent residents of Grey Bruce who have received one or more doses of a COVID-19 vaccine, regardless of where the vaccine was received. Data source: Number of vaccinated clients extracted from COVax-ON via IntelliHEALTH. Population estimates: Ministry of Finance Population Projections by County from CY2015 - CY2041, based on the CY2017 Census. Note that labels in the figure "Vaccine Coverage by Age Group and Number of Doses Received" may not be visible if the percentage is small.

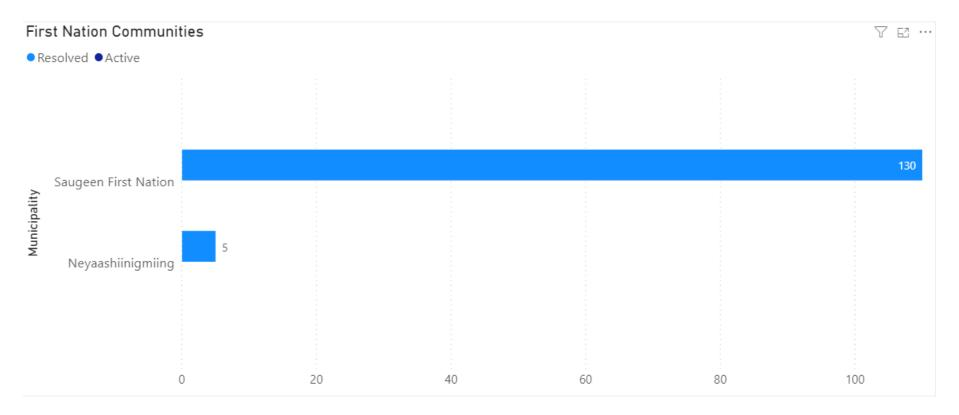
Data last refreshed October 26, 2021. Data are refreshed daily on weekdays and are current up to 11:59 PM on the previous day.





...

140





# Situation Report #587 COVID-19

Grey Bruce Health Unit | Incident Management System

October 25, 2021

Current Situation: The province, including Grey Bruce, are in <u>Step 3</u>

Follow the 3 W's – <u>W</u>ash hands frequently, <u>W</u>atch distance (ideally 6ft), and <u>W</u>ear face covering correctly, and the 2 A's - <u>A</u>void Crowds and <u>A</u>rrange for outdoor activities instead of indoors whenever possible.

GET YOUR VACCINE – <u>SEE THE SCHEDULE</u>

Ontario Releases Plan to Safely Reopen Ontario and Manage COVID-19 for the Long-Term | Ontario Newsroom

## Case counts and vaccine data is taken from GBHU Epidemiological Reports as of 23:59 hrs, October 24, 2021:

All data is preliminary and subject to change. Future situation reports will be updated accordingly.

- 1 new cases reported in past 24 hours in Grey Bruce: 1 Kincardine
- 2384 confirmed cases
- 13 active cases
- 77 active high-risk contacts
- 2344 resolved cases
- 2 confirmed local active cases hospitalized in Grey Bruce due to COVID-19
  - 1 confirmed case from Grey Bruce is hospitalized outside of Grey Bruce due to COVID-19
- 15 deaths in Grey Bruce
  - +1 death related to a Grey Bruce resident that acquired the infection and was treated outside of Grey Bruce
  - +7 deaths related to Grey Bruce residents that acquired the infection in Grey Bruce however passed away outside of Grey Bruce
  - Local and Provincial data may not align as cases with unconfirmed cause of death are not included above but <u>are</u> included in the Provincial data.
- 120 cases reported in health care workers; reports health care workers living in Grey Bruce and working both in and outside Grey Bruce

# **Active Outbreaks:**

- 0 Facility(ies) in COVID-19 outbreak. Reported in Hospitals
- 0 Facility(ies) in COVID-19 outbreak. Reported in Long-Term Care/Retirement Homes
- 0 Facility(ies) in COVID-19 outbreak. Reported in <u>Schools</u>
- 0 Facility(ies) in COVID-19 outbreak. Reported in <u>Childcare Centres</u>

## Dismissed Cohort(s) – based on 1 case (probable or confirmed) - (more than 1 confirmed case triggers outbreak)

<u>O Childcare Facility(ies) reporting dismissed cohort(s)</u>

- <u>1 School(s) reporting dismissed cohorts(s)</u>
  - o 2 Cohorts Kincardine District Senior School

## Vaccine – for detailed information please visit Website and Dashboard

- 2,017 COVID-19 vaccines given in the past 7 days
- 241,541 total doses of COVID-19 vaccine administered in Grey and Bruce

# Future Vaccination Planning: Vaccine Schedule

- For week of October 25th, first and second dose Pop-Up vaccine Clinics details at <u>Vaccine Schedule</u> (Make sure to scroll to the proper page of the schedule)
- Clinics are walk-in, no appointment needed. Please review the schedule above.

# Actions Taken In the Past 24 Hours:

- GBHU COVID-19 Team continue with case and contact management, reporting, and responding to COVID-19 related calls. Contact tracing exceeds provincial targets with 100% of all cases contacted within 24 hours
- GBHU Team continue to ensure essential public health activities not related to COVID-19

Provincial COVID-19 Data - https://covid-19.ontario.ca/data

- Provincial Testing Data
- Provincial Hospitalization Data
- Provincial Likely Source of Infection Data
- <u>Raw Data to Download Provincial</u>

## PLEASE NOTE: All data is preliminary and subject to change. Future situation reports will be updated accordingly.

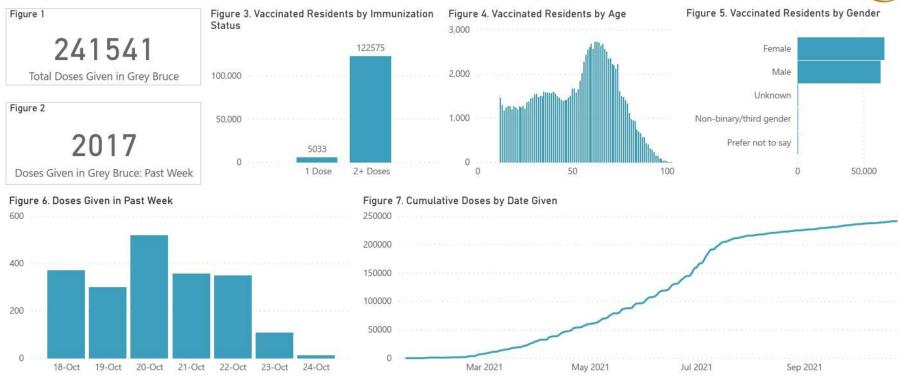
#### **Media Relations**

Media inquiries should be directed to <u>AdminMedicalOfficer@publichealthgreybruce.on.ca</u> 519-376-9420 or 1-800-263-3456 ext. 3940

# Vaccine Data Overview Report

# **GREY BRUCE COVID-19 VACCINATION OVERVIEW**

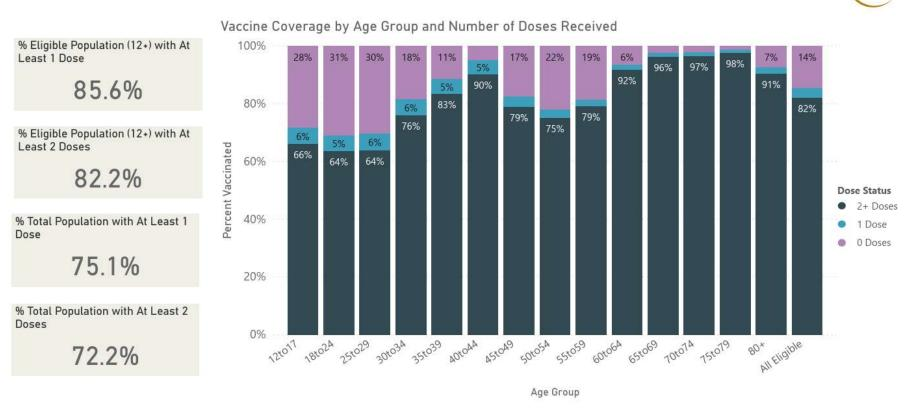




Data notes: Figures 1, 2, 6, and 7 represent COVID-19 vaccines administered in the Grey Bruce Health Region, both by the Grey Bruce Health Unit and participating partner organizations. These figures include all doses administered in Grey Bruce, regardless of whether they were given to Grey Bruce residents. These include first, second and any subsequent doses, and do not represent a unique count of individuals. Figures 3, 4, and 5 represent residents of Grey Bruce, who have received one or more doses of a COVID-19 vaccine, regardless of where the vaccine was received Data source: data extracted from COVax-ON via IntelliHEALTH.

Data last refreshed October 25, 2021. Data are refreshed daily on weekdays and are current up to 11:59 PM on the previous day.

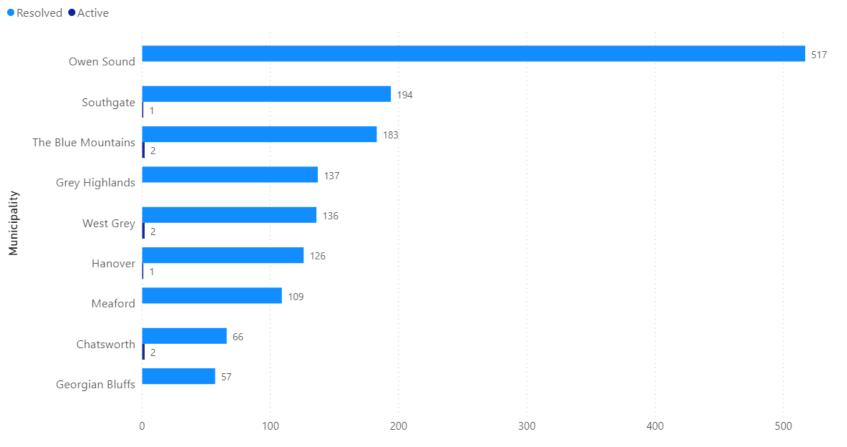
# **GREY BRUCE COVID-19 VACCINATION COVERAGE**



PUBLIC

Data notes: Population coverage estimates represent residents of Grey Bruce who have received one or more doses of a COVID-19 vaccine, regardless of where the vaccine was received. Data source: Number of vaccinated clients extracted from COVax-ON via IntelliHEALTH. Population estimates: Ministry of Finance Population Projections by County from CY2015 - CY2041, based on the CY2017 Census Note that labels in the figure 'Vaccine Coverage by Age Group and Number of Doses Received' may not be visible if the percentage is small.

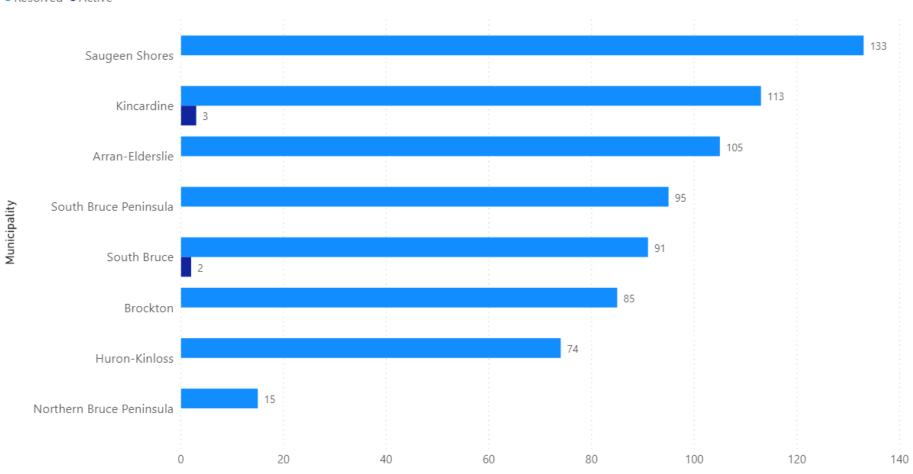
Data last refreshed October 25, 2021. Data are refreshed daily on weekdays and are current up to 11:59 PM on the previous day.



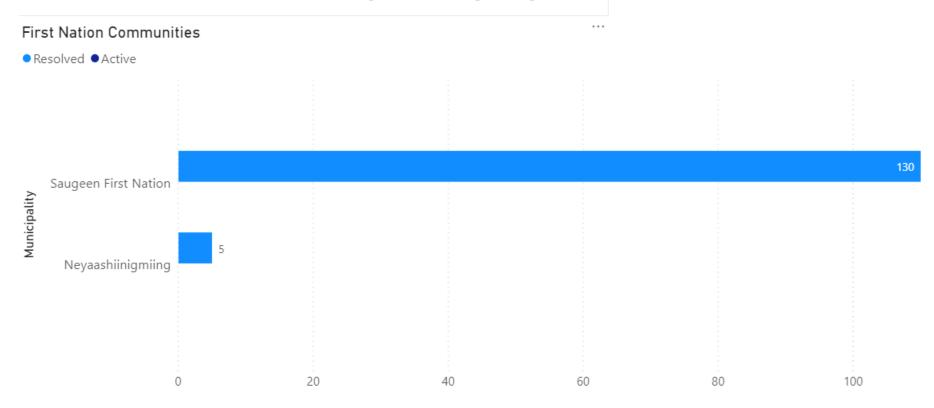
...

Grey County

#### Bruce County



Resolved
Active





### Situation Report #586 COVID-19

Grey Bruce Health Unit | Incident Management System

October 24, 2021

Current Situation: The province, including Grey Bruce, are in <u>Step 3</u>

Follow the 3 W's – <u>W</u>ash hands frequently, <u>W</u>atch distance (ideally 6ft), and <u>W</u>ear face covering correctly, and the 2 A's - Avoid Crowds and Arrange for outdoor activities instead of indoors whenever possible.

GET YOUR VACCINE – SEE THE SCHEDULE

Ontario Releases Plan to Safely Reopen Ontario and Manage COVID-19 for the Long-Term | Ontario Newsroom

### Case counts and vaccine data is taken from GBHU Epidemiological Reports as of 23:59 hrs, October 23, 2021:

All data is preliminary and subject to change. Future situation reports will be updated accordingly.

- 3 new cases reported in past 24 hours in Grey Bruce: 1 Chatsworth, 1 Hanover, 1 South Bruce
- 2384 confirmed cases
- 14 active cases
- 73 active high-risk contacts
- 2343 resolved cases
- 2 confirmed local active cases hospitalized in Grey Bruce due to COVID-19
  - 1 confirmed case from Grey Bruce is hospitalized outside of Grey Bruce due to COVID-19
- 15 deaths in Grey Bruce
  - +1 death related to a Grey Bruce resident that acquired the infection and was treated outside of Grey Bruce
  - +7 deaths related to Grey Bruce residents that acquired the infection in Grey Bruce however passed away outside of Grey Bruce
  - Local and Provincial data may not align as cases with unconfirmed cause of death are not included above but <u>are</u> included in the Provincial data.
- 120 cases reported in health care workers; reports health care workers living in Grey Bruce and working both in and outside Grey Bruce

### **Active Outbreaks:**

- 0 Facility(ies) in COVID-19 outbreak. Reported in Hospitals
- 0 Facility(ies) in COVID-19 outbreak. Reported in Long-Term Care/Retirement Homes
- 0 Facility(ies) in COVID-19 outbreak. Reported in <u>Schools</u>
- 0 Facility(ies) in COVID-19 outbreak. Reported in <u>Childcare Centres</u>

### Dismissed Cohort(s) – based on 1 case (probable or confirmed) - (more than 1 confirmed case triggers outbreak)

<u>O Childcare Facility(ies) reporting dismissed cohort(s)</u>

- <u>1 School(s) reporting dismissed cohorts(s)</u>
  - o 2 Cohorts Kincardine District Senior School

### Vaccine – for detailed information please visit Website and Dashboard

- 1,501 COVID-19 vaccines given in the past 7 days
- 240,475 total doses of COVID-19 vaccine administered in Grey and Bruce

### Future Vaccination Planning: Vaccine Schedule

- For week of October 25th, first and second dose Pop-Up vaccine Clinics details at <u>Vaccine Schedule</u> (Make sure to scroll to the proper page of the schedule)
- Clinics are walk-in, no appointment needed. Please review the schedule above.

### Actions Taken In the Past 24 Hours:

- GBHU COVID-19 Team continue with case and contact management, reporting, and responding to COVID-19 related calls. Contact tracing exceeds provincial targets with 100% of all cases contacted within 24 hours
- GBHU Team continue to ensure essential public health activities not related to COVID-19

Provincial COVID-19 Data - https://covid-19.ontario.ca/data

- Provincial Testing Data
- Provincial Hospitalization Data
- Provincial Likely Source of Infection Data
- <u>Raw Data to Download Provincial</u>

### PLEASE NOTE: All data is preliminary and subject to change. Future situation reports will be updated accordingly.

#### **Media Relations**

Media inquiries should be directed to AdminMedicalOfficer@publichealthgreybruce.on.ca 519-376-9420 or 1-800-263-3456 ext. 3940

Vaccine data overview not available on holidays and weekends. Will be updated Monday, October 25.

**Resolved and Active Case by Municipality** data not available on holidays and weekends. Will be updated Monday, October 25.



### Situation Report #585 COVID-19

Grey Bruce Health Unit | Incident Management System

October 23, 2021

Current Situation: The province, including Grey Bruce, are in <u>Step 3</u>

Follow the 3 W's – <u>W</u>ash hands frequently, <u>W</u>atch distance (ideally 6ft), and <u>W</u>ear face covering correctly, and the 2 A's - <u>A</u>void Crowds and <u>A</u>rrange for outdoor activities instead of indoors whenever possible.

GET YOUR VACCINE – <u>SEE THE SCHEDULE</u>

Ontario Releases Plan to Safely Reopen Ontario and Manage COVID-19 for the Long-Term | Ontario Newsroom

### Case counts and vaccine data is taken from GBHU Epidemiological Reports as of 23:59 hrs, October 22, 2021:

All data is preliminary and subject to change. Future situation reports will be updated accordingly.

- 2 new cases reported in past 24 hours in Grey Bruce: 1 Kincardine, 1 Southgate
- 2381 confirmed cases
- 16 active cases
- 72 active high-risk contacts
- 2338 resolved cases
- 2 confirmed local active cases hospitalized in Grey Bruce due to COVID-19
  - 1 confirmed case from Grey Bruce is hospitalized outside of Grey Bruce due to COVID-19
- 15 deaths in Grey Bruce
  - +1 death related to a Grey Bruce resident that acquired the infection and was treated outside of Grey Bruce
  - +7 deaths related to Grey Bruce residents that acquired the infection in Grey Bruce however passed away outside of Grey Bruce
  - Local and Provincial data may not align as cases with unconfirmed cause of death are not included above but <u>are</u> included in the Provincial data.
- 120 cases reported in health care workers; reports health care workers living in Grey Bruce and working both in and outside Grey Bruce

### **Active Outbreaks:**

- 0 Facility(ies) in COVID-19 outbreak. Reported in Hospitals
- 0 Facility(ies) in COVID-19 outbreak. Reported in Long-Term Care/Retirement Homes
- 0 Facility(ies) in COVID-19 outbreak. Reported in <u>Schools</u>
- 0 Facility(ies) in COVID-19 outbreak. Reported in <u>Childcare Centres</u>

### Dismissed Cohort(s) – based on 1 case (probable or confirmed) - (more than 1 confirmed case triggers outbreak)

<u>O Childcare Facility(ies) reporting dismissed cohort(s)</u>

- <u>1 School(s) reporting dismissed cohorts(s)</u>
  - o 2 Cohorts Kincardine District Senior School

### Vaccine – for detailed information please visit Website and Dashboard

- 1,501 COVID-19 vaccines given in the past 7 days
- 240,475 total doses of COVID-19 vaccine administered in Grey and Bruce

### Future Vaccination Planning: Vaccine Schedule

- For week of October 18th, first and second dose Pop-Up vaccine Clinics details at <u>Vaccine Schedule</u> (Make sure to scroll to the proper page of the schedule)
- Clinics are walk-in, no appointment needed. Please review the schedule above.

### Actions Taken In the Past 24 Hours:

- GBHU COVID-19 Team continue with case and contact management, reporting, and responding to COVID-19 related calls. Contact tracing exceeds provincial targets with 100% of all cases contacted within 24 hours
- GBHU Team continue to ensure essential public health activities not related to COVID-19

Provincial COVID-19 Data - https://covid-19.ontario.ca/data

- Provincial Testing Data
- Provincial Hospitalization Data
- Provincial Likely Source of Infection Data
- <u>Raw Data to Download Provincial</u>

### PLEASE NOTE: All data is preliminary and subject to change. Future situation reports will be updated accordingly.

#### **Media Relations**

Media inquiries should be directed to AdminMedicalOfficer@publichealthgreybruce.on.ca 519-376-9420 or 1-800-263-3456 ext. 3940

Vaccine data overview not available on holidays and weekends. Will be updated Monday, October 25.

**Resolved and Active Case by Municipality** data not available on holidays and weekends. Will be updated Monday, October 25.



### Situation Report #584 COVID-19

Grey Bruce Health Unit | Incident Management System

October 22, 2021

### Current Situation: The province, including Grey Bruce, are in Step 3

### Follow the 3 W's – <u>W</u>ash hands frequently, <u>W</u>atch distance (ideally 6ft), and <u>W</u>ear face covering correctly, and the 2 A's - <u>A</u>void Crowds and <u>A</u>rrange for outdoor activities instead of indoors whenever possible. <u>GET YOUR VACCINE – SEE THE SCHEDULE</u>

Case counts and vaccine data is taken from GBHU Epidemiological Reports as of 23:59 hrs, October 21, 2021: All data is preliminary and subject to change. Future situation reports will be updated accordingly.

- 1 new cases reported in past 24 hours in Grey Bruce: 1 South Bruce
- 2379 confirmed cases
- 16 active cases
- 32 active high-risk contacts
- 2336 resolved cases
- 2 confirmed local active cases hospitalized in Grey Bruce due to COVID-19
  - $\circ$  1 confirmed case from Grey Bruce is hospitalized outside of Grey Bruce due to COVID-19
- 15 deaths in Grey Bruce
  - +1 death related to a Grey Bruce resident that acquired the infection and was treated outside of Grey Bruce
  - +7 deaths related to Grey Bruce residents that acquired the infection in Grey Bruce however passed away outside of Grey Bruce
  - Local and Provincial data may not align as cases with unconfirmed cause of death are not included above but <u>are</u> included in the Provincial data.
- 120 cases reported in health care workers; reports health care workers living in Grey Bruce and working both in and outside Grey Bruce

### **Active Outbreaks:**

- 0 Facility(ies) in COVID-19 outbreak. Reported in Hospitals
- 0 Facility(ies) in COVID-19 outbreak. Reported in <u>Long-Term Care/Retirement Homes</u>
- 0 Facility(ies) in COVID-19 outbreak. Reported in <u>Schools</u>
- 0 Facility(ies) in COVID-19 outbreak. Reported in <u>Childcare Centres</u>

### Dismissed Cohort(s) – based on 1 case (probable or confirmed) - (more than 1 confirmed case triggers outbreak)

- <u>O Childcare Facility(ies) reporting dismissed cohort(s)</u>
- <u>0 School(s) reporting dismissed cohorts(s)</u>

### Vaccine – for detailed information please visit Website and Dashboard

- 1,501 COVID-19 vaccines given in the past 7 days
- 240,475 total doses of COVID-19 vaccine administered in Grey and Bruce

### Future Vaccination Planning: Vaccine Schedule

- For week of October 18th, first and second dose Pop-Up vaccine Clinics details at <u>Vaccine Schedule</u> (Make sure to scroll to the proper page of the schedule)
- Clinics are walk-in, no appointment needed. Please review the schedule above.

### Actions Taken In the Past 24 Hours:

- GBHU COVID-19 Team continue with case and contact management, reporting, and responding to COVID-19 related calls. Contact tracing exceeds provincial targets with 100% of all cases contacted within 24 hours
- GBHU Team continue to ensure essential public health activities not related to COVID-19

Provincial COVID-19 Data - https://covid-19.ontario.ca/data

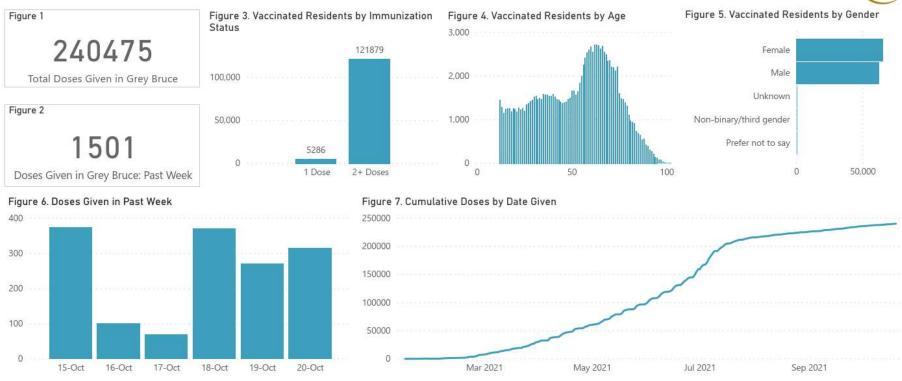
- Provincial Testing Data
- Provincial Hospitalization Data
- Provincial Likely Source of Infection Data
- <u>Raw Data to Download Provincial</u>

### PLEASE NOTE: All data is preliminary and subject to change. Future situation reports will be updated accordingly.

#### **Media Relations**

Media inquiries should be directed to AdminMedicalOfficer@publichealthgreybruce.on.ca 519-376-9420 or 1-800-263-3456 ext. 3940

# **GREY BRUCE COVID-19 VACCINATION OVERVIEW**



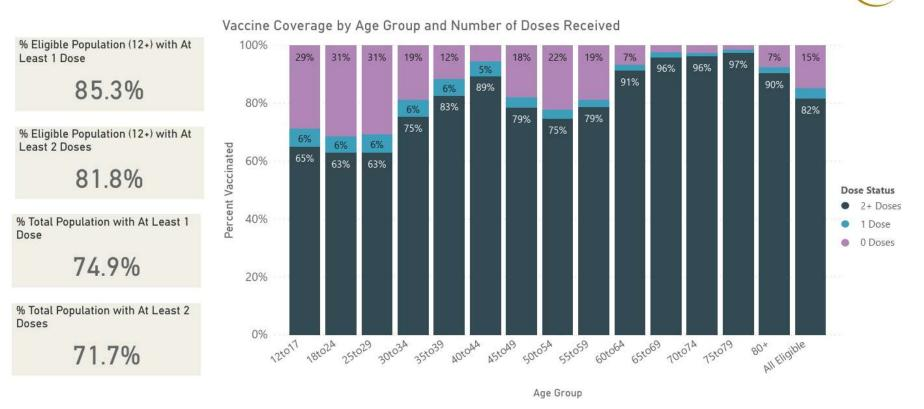
PUBLIC

AITH

Data notes: Figures 1, 2, 6, and 7 represent COVID-19 vaccines administered in the Grey Bruce Health Region, both by the Grey Bruce Health Unit and participating partner organizations. These figures include all doses administered in Grey Bruce, regardless of whether they were given to Grey Bruce residents. These include first, second and any subsequent doses, and do not represent a unique count of individuals. Figures 3, 4, and 5 represent residents of Grey Bruce, who have received one or more doses of a COVID-19 vaccine, regardless of where the vaccine was received Data source: data extracted from COVax-ON via IntelliHEALTH.

Data last refreshed October 22, 2021. Data are refreshed daily on weekdays and are current up to 11:59 PM on the previous day.

# **GREY BRUCE COVID-19 VACCINATION COVERAGE**



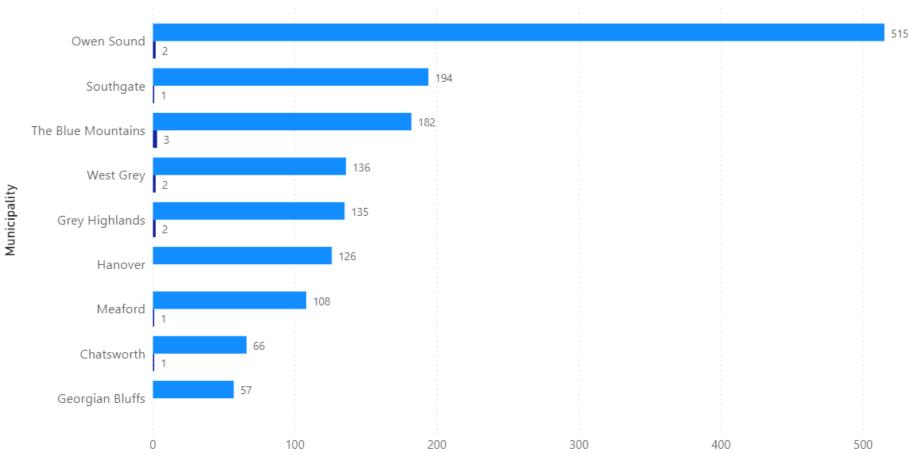
PUBLIC

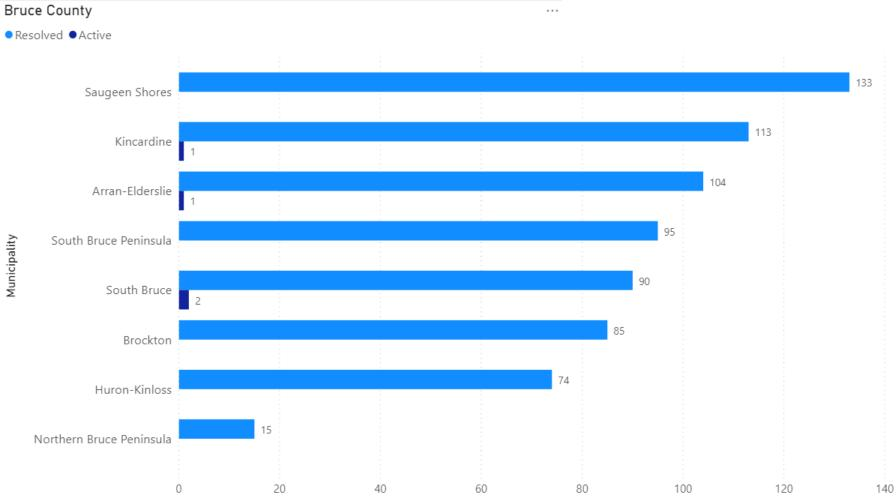
AITH

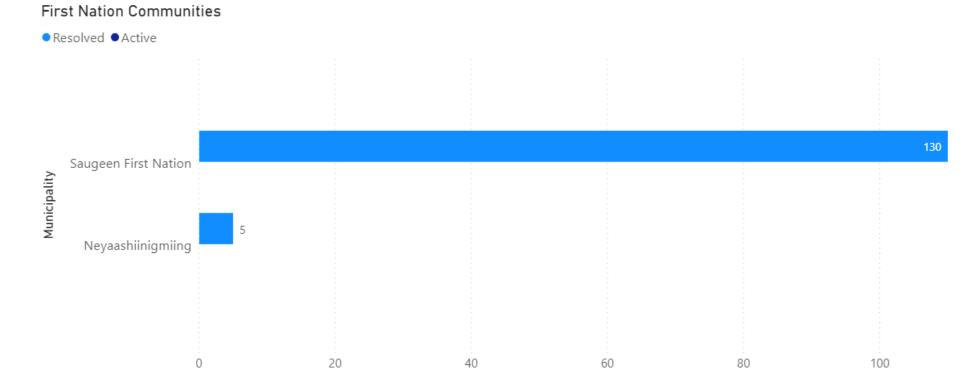
Data notes: Population coverage estimates represent residents of Grey Bruce who have received one or more doses of a COVID-19 vaccine, regardless of where the vaccine was received. Data source: Number of vaccinated clients extracted from COVax-ON via IntelliHEALTH. Population estimates: Ministry of Finance Population Projections by County from CY2015 - CY2041, based on the CY2017 Census Note that labels in the figure 'Vaccine Coverage by Age Group and Number of Doses Received' may not be visible if the percentage is small. Data last refreshed October 22, 2021. Data are refreshed daily on weekdays and are current up to 11:59 PM on the previous day.

### Grey County

Resolved
Active









### Situation Report #583 COVID-19

Grey Bruce Health Unit | Incident Management System

October 21, 2021

Current Situation: The province, including Grey Bruce, are in Step 3

Follow the 3 W's – <u>W</u>ash hands frequently, <u>W</u>atch distance (ideally 6ft), and <u>W</u>ear face covering correctly, and the 2 A's - <u>A</u>void Crowds and <u>A</u>rrange for outdoor activities instead of indoors whenever possible. <u>GET YOUR VACCINE – SEE THE SCHEDULE</u>

Case counts and vaccine data is taken from GBHU Epidemiological Reports as of 23:59 hrs, October 20, 2021: All data is preliminary and subject to change. Future situation reports will be updated accordingly.

- 1 new cases reported in past 24 hours in Grey Bruce: 1 Southgate
- 2377 confirmed cases
- 17 active cases
- 41 active high-risk contacts
- 2333 resolved cases
- 1 confirmed local active cases hospitalized in Grey Bruce due to COVID-19
  - $\circ$  1 confirmed case from Grey Bruce is hospitalized outside of Grey Bruce due to COVID-19
- 15 deaths in Grey Bruce
  - +1 death related to a Grey Bruce resident that acquired the infection and was treated outside of Grey Bruce
  - +7 deaths related to Grey Bruce residents that acquired the infection in Grey Bruce however passed away outside of Grey Bruce
  - Local and Provincial data may not align as cases with unconfirmed cause of death are not included above but <u>are</u> included in the Provincial data.
- 120 cases reported in health care workers; reports health care workers living in Grey Bruce and working both in and outside Grey Bruce

### **Active Outbreaks:**

- 0 Facility(ies) in COVID-19 outbreak. Reported in Hospitals
- 0 Facility(ies) in COVID-19 outbreak. Reported in <u>Long-Term Care/Retirement Homes</u>
- 0 Facility(ies) in COVID-19 outbreak. Reported in <u>Schools</u>
- 0 Facility(ies) in COVID-19 outbreak. Reported in <u>Childcare Centres</u>

### Dismissed Cohort(s) – based on 1 case (probable or confirmed) - (more than 1 confirmed case triggers outbreak)

- <u>O Childcare Facility(ies) reporting dismissed cohort(s)</u>
- <u>O School(s) reporting dismissed cohorts(s)</u>

### Vaccine – for detailed information please visit Website and Dashboard

- 1,868 COVID-19 vaccines given in the past 7 days
- 240,475 total doses of COVID-19 vaccine administered in Grey and Bruce

### Future Vaccination Planning: Vaccine Schedule

- For week of October 18th, first and second dose Pop-Up vaccine Clinics details at <u>Vaccine Schedule</u> (Make sure to scroll to the proper page of the schedule)
- Clinics are walk-in, no appointment needed. Please review the schedule above.

### Actions Taken In the Past 24 Hours:

- Media Release Influenza Vaccine in Grey-Bruce 2021
- Media Release Enhanced COVID-19 Vaccine Certificate with QR Code and Verify Ontario App Available
- Media Release GO-Vaxx Bus COVID-19 Vaccine Bus Coming to Grey-Bruce
- GBHU COVID-19 Team continue with case and contact management, reporting, and responding to COVID-19 related calls. Contact tracing exceeds provincial targets with 100% of all cases contacted within 24 hours
- GBHU Team continue to ensure essential public health activities not related to COVID-19

Provincial COVID-19 Data - https://covid-19.ontario.ca/data

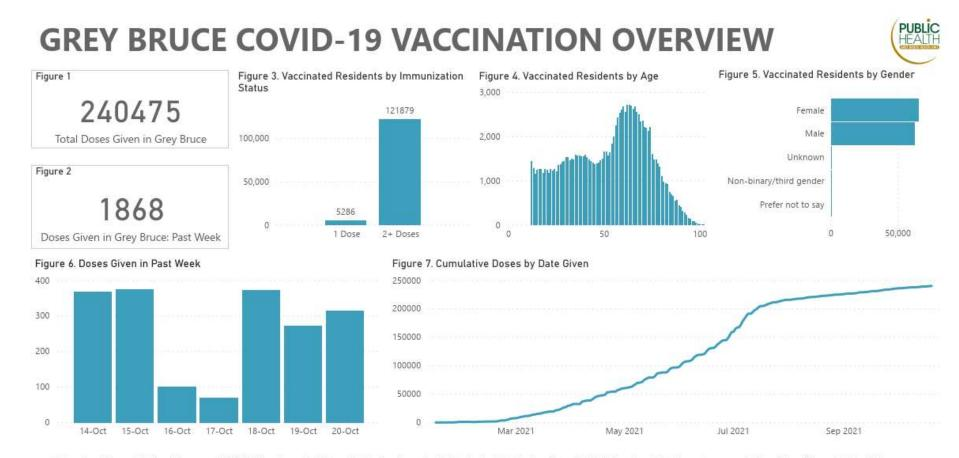
- Provincial Testing Data
- Provincial Hospitalization Data
- Provincial Likely Source of Infection Data
- <u>Raw Data to Download Provincial</u>

#### PLEASE NOTE: All data is preliminary and subject to change. Future situation reports will be updated accordingly.

#### **Media Relations**

Media inquiries should be directed to <u>AdminMedicalOfficer@publichealthgreybruce.on.ca</u> 519-376-9420 or 1-800-263-3456 ext. 3940

### Vaccine Data Overview Report

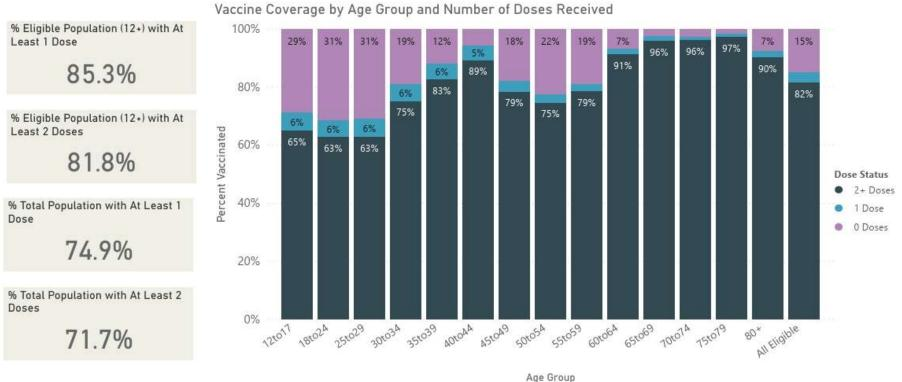


Data notes: Figures 1, 2, 6, and 7 represent COVID-19 vaccines administered in the Grey Bruce Health Region, both by the Grey Bruce Health Unit and participating partner organizations. These figures include all doses administered in Grey Bruce, regardless of whether they were given to Grey Bruce residents. These include first, second and any subsequent doses, and do not represent a unique count of individuals. Figures 3, 4, and 5 represent residents of Grey Bruce, who have received one or more doses of a COVID-19 vaccine, regardless of where the vaccine was received. Data source: data extracted from COVax-ON via IntelliHEALTH.

Data last refreshed October 21, 2021. Data are refreshed daily on weekdays and are current up to 11:59 PM on the previous day.

# **GREY BRUCE COVID-19 VACCINATION COVERAGE**





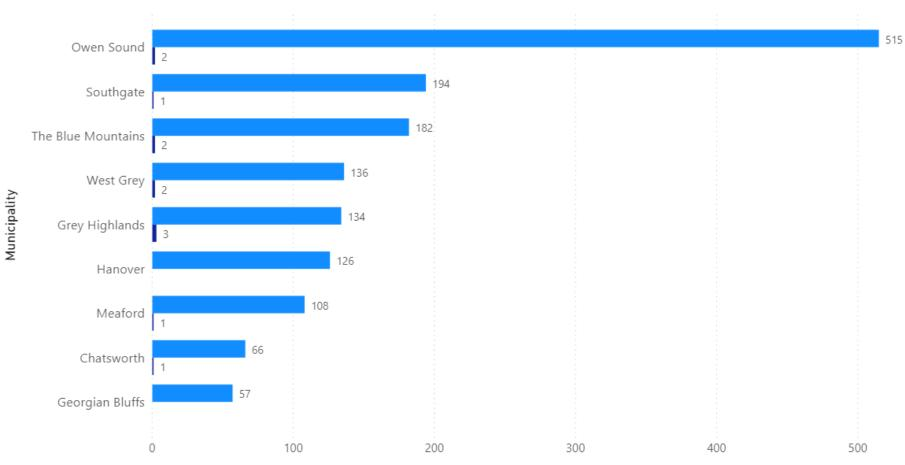
Age Group

Data notes: Population coverage estimates represent residents of Grey Bruce who have received one or more doses of a COVID-19 vaccine, regardless of where the vaccine was received. Data source: Number of vaccinated clients extracted from COVax-ON via IntelliHEALTH. Population estimates: Ministry of Finance Population Projections by County from CY2015 - CY2041, based on the CY2017 Census Note that labels in the figure 'Vaccine Coverage by Age Group and Number of Doses Received' may not be visible if the percentage is small.

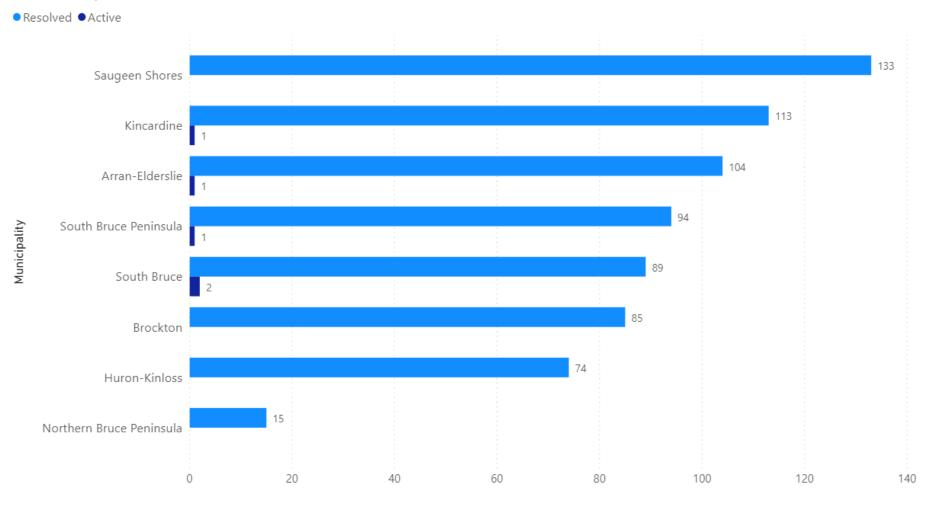
Data last refreshed October 21, 2021. Data are refreshed daily on weekdays and are current up to 11:59 PM on the previous day.

### Grey County

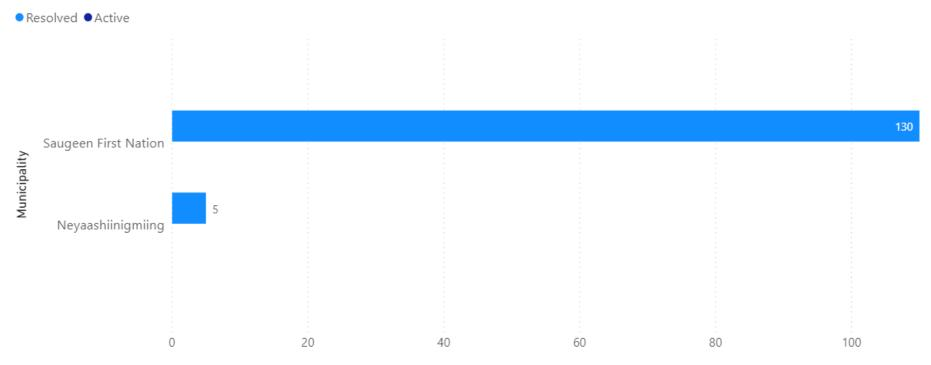
Resolved
Active



#### Bruce County



### **First Nation Communities**





### Situation Report #582 COVID-19

Grey Bruce Health Unit | Incident Management System

October 20, 2021

### Current Situation: The province, including Grey Bruce, are in Step 3

### Follow the 3 W's – <u>W</u>ash hands frequently, <u>W</u>atch distance (ideally 6ft), and <u>W</u>ear face covering correctly, and the 2 A's - <u>A</u>void Crowds and <u>A</u>rrange for outdoor activities instead of indoors whenever possible. <u>GET YOUR VACCINE – SEE THE SCHEDULE</u>

Case counts and vaccine data is taken from GBHU Epidemiological Reports as of 23:59 hrs, October 19, 2021: All data is preliminary and subject to change. Future situation reports will be updated accordingly.

- 1 new cases reported in past 24 hours in Grey Bruce: 1 Kincardine
- 2374 confirmed cases
- 18 active cases
- 44 active high-risk contacts
- 2329 resolved cases
- 1 confirmed local active cases hospitalized in Grey Bruce due to COVID-19
  - $\circ$  1 confirmed case from Grey Bruce is hospitalized outside of Grey Bruce due to COVID-19
- 15 deaths in Grey Bruce
  - +1 death related to a Grey Bruce resident that acquired the infection and was treated outside of Grey Bruce
  - +7 deaths related to Grey Bruce residents that acquired the infection in Grey Bruce however passed away outside of Grey Bruce
  - Local and Provincial data may not align as cases with unconfirmed cause of death are not included above but <u>are</u> included in the Provincial data.
- 120 cases reported in health care workers; reports health care workers living in Grey Bruce and working both in and outside Grey Bruce

### **Active Outbreaks:**

- 0 Facility(ies) in COVID-19 outbreak. Reported in Hospitals
- 0 Facility(ies) in COVID-19 outbreak. Reported in <u>Long-Term Care/Retirement Homes</u>
- 0 Facility(ies) in COVID-19 outbreak. Reported in <u>Schools</u>
- 0 Facility(ies) in COVID-19 outbreak. Reported in <u>Childcare Centres</u>

### Dismissed Cohort(s) – based on 1 case (probable or confirmed) - (more than 1 confirmed case triggers outbreak)

- <u>O Childcare Facility(ies) reporting dismissed cohort(s)</u>
- <u>0 School(s) reporting dismissed cohorts(s)</u>

### Vaccine – for detailed information please visit Website and Dashboard

- 1,818 COVID-19 vaccines given in the past 7 days
- 240,083 total doses of COVID-19 vaccine administered in Grey and Bruce

### Future Vaccination Planning: Vaccine Schedule

- For week of October 18th, first and second dose Pop-Up vaccine Clinics details at <u>Vaccine Schedule</u> (Make sure to scroll to the proper page of the schedule)
- Clinics are walk-in, no appointment needed. Please review the schedule above.

### Actions Taken In the Past 24 Hours:

- GBHU COVID-19 Team continue with case and contact management, reporting, and responding to COVID-19 related calls. Contact tracing exceeds provincial targets with 100% of all cases contacted within 24 hours
- GBHU Team continue to ensure essential public health activities not related to COVID-19

Provincial COVID-19 Data - https://covid-19.ontario.ca/data

- Provincial Testing Data
- Provincial Hospitalization Data
- Provincial Likely Source of Infection Data
- <u>Raw Data to Download Provincial</u>

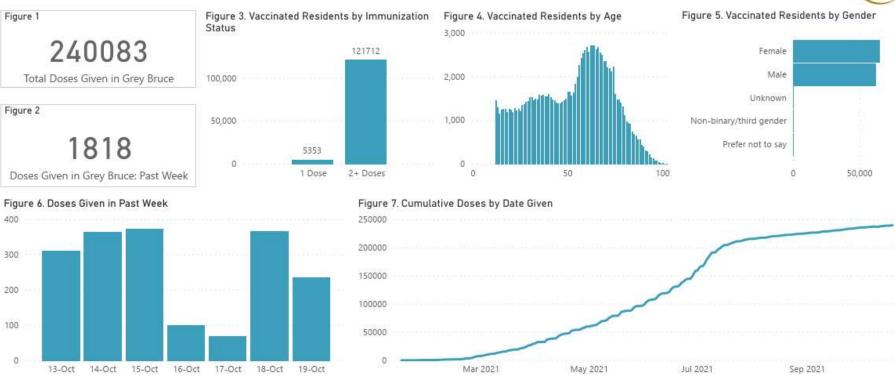
### PLEASE NOTE: All data is preliminary and subject to change. Future situation reports will be updated accordingly.

#### **Media Relations**

Media inquiries should be directed to <u>AdminMedicalOfficer@publichealthgreybruce.on.ca</u> 519-376-9420 or 1-800-263-3456 ext. 3940

### Vaccine Data Overview Report

# **GREY BRUCE COVID-19 VACCINATION OVERVIEW**



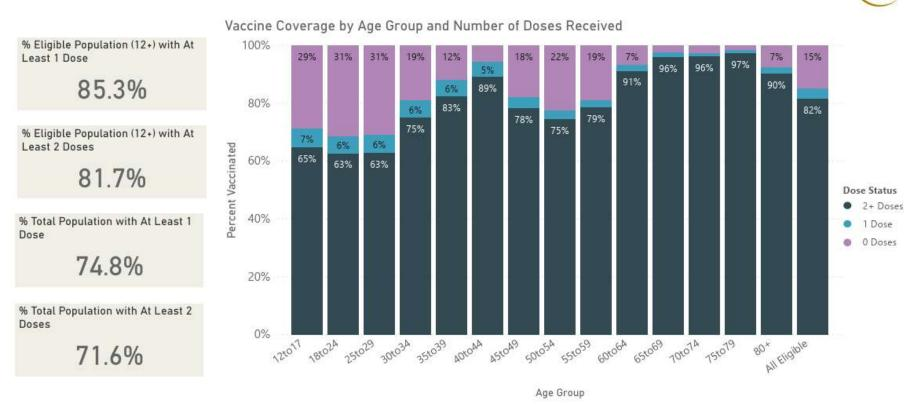
PUBLIC

HEALTH

Data notes: Figures 1, 2, 6, and 7 represent COVID-19 vaccines administered in the Grey Bruce Health Region, both by the Grey Bruce Health Unit and participating partner organizations. These figures include all doses administered in Grey Bruce, regardless of whether they were given to Grey Bruce residents. These include first, second and any subsequent doses, and do not represent a unique count of individuals. Figures 3, 4, and 5 represent residents of Grey Bruce, who have received one or more doses of a COVID-19 vaccine, regardless of where the vaccine was received Data source: data extracted from COVax-ON via IntelliHEALTH.

Data last refreshed October 20, 2021. Data are refreshed daily on weekdays and are current up to 11:59 PM on the previous day.

# **GREY BRUCE COVID-19 VACCINATION COVERAGE**

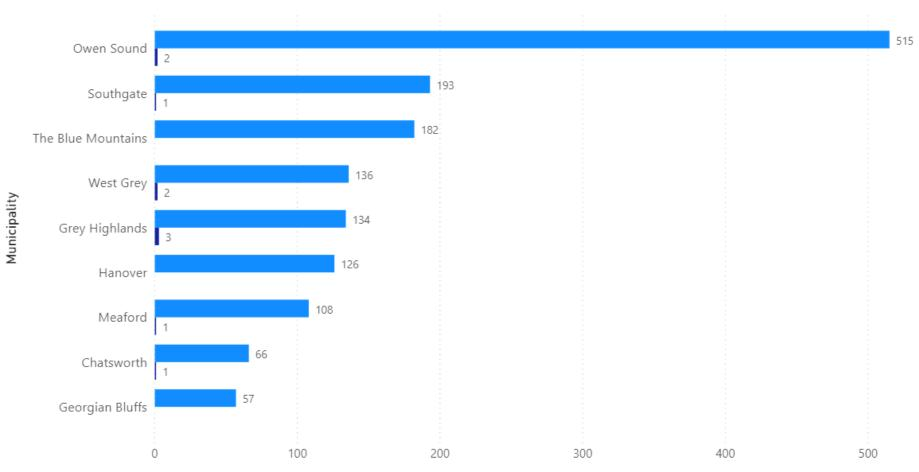


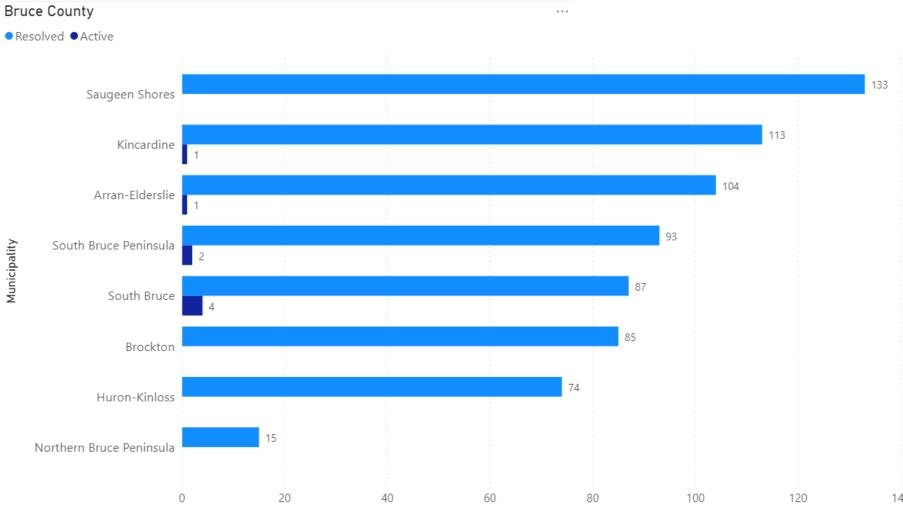
PUBLIC

Data notes: Population coverage estimates represent residents of Grey Bruce who have received one or more doses of a COVID-19 vaccine, regardless of where the vaccine was received. Data source: Number of vaccinated clients extracted from COVax-ON via IntelliHEALTH. Population estimates: Ministry of Finance Population Projections by County from CY2015 - CY2041, based on the CY2017 Census Note that labels in the figure 'Vaccine Coverage by Age Group and Number of Doses Received' may not be visible if the percentage is small. Data last refreshed October 20, 2021. Data are refreshed daily on weekdays and are current up to 11:59 PM on the previous day.

Grey County

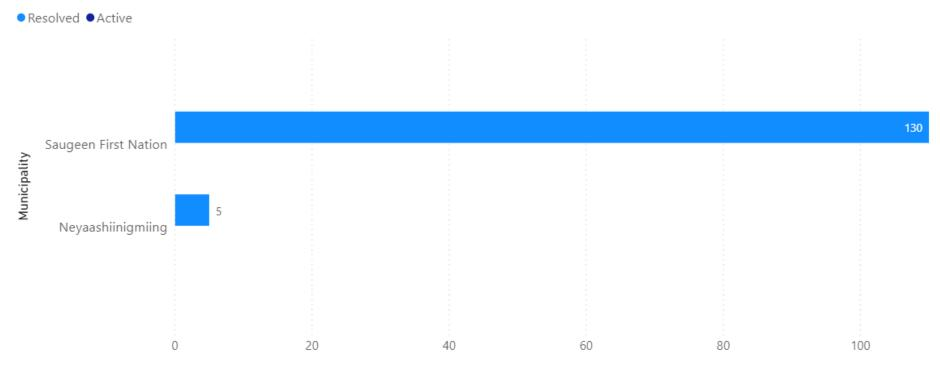
Resolved
Active





140

### **First Nation Communities**





### Situation Report #581 COVID-19

Grey Bruce Health Unit | Incident Management System

October 19, 2021

### Current Situation: The province, including Grey Bruce, are in Step 3

Follow the 3 W's – <u>W</u>ash hands frequently, <u>W</u>atch distance (ideally 6ft), and <u>W</u>ear face covering correctly, and the 2 A's - <u>A</u>void Crowds and <u>A</u>rrange for outdoor activities instead of indoors whenever possible. <u>GET YOUR VACCINE – SEE THE SCHEDULE</u>

Case counts and vaccine data is taken from GBHU Epidemiological Reports as of 23:59 hrs, October 18, 2021: All data is preliminary and subject to change. Future situation reports will be updated accordingly.

- 0 new cases reported in past 24 hours in Grey Bruce:
- 2373 confirmed cases
- 22 active cases
- 51 active high-risk contacts
- 2328 resolved cases
- 1 confirmed local active cases hospitalized in Grey Bruce due to COVID-19
  - $\circ$  1 confirmed case from Grey Bruce is hospitalized outside of Grey Bruce due to COVID-19
- 15 deaths in Grey Bruce
  - +1 death related to a Grey Bruce resident that acquired the infection and was treated outside of Grey Bruce
  - +7 deaths related to Grey Bruce residents that acquired the infection in Grey Bruce however passed away outside of Grey Bruce
  - Local and Provincial data may not align as cases with unconfirmed cause of death are not included above but <u>are</u> included in the Provincial data.
- 120 cases reported in health care workers; reports health care workers living in Grey Bruce and working both in and outside Grey Bruce

### **Active Outbreaks:**

- 0 Facility(ies) in COVID-19 outbreak. Reported in Hospitals
- O Facility(ies) in COVID-19 outbreak. Reported in Long-Term Care/Retirement Homes
- 0 Facility(ies) in COVID-19 outbreak. Reported in <u>Schools</u>
- 0 Facility(ies) in COVID-19 outbreak. Reported in <u>Childcare Centres</u>

### Dismissed Cohort(s) – based on 1 case (probable or confirmed) - (more than 1 confirmed case triggers outbreak)

- <u>O Childcare Facility(ies) reporting dismissed cohort(s)</u>
- <u>O School(s) reporting dismissed cohorts(s)</u>

### Vaccine – for detailed information please visit Website and Dashboard

- 1,853 COVID-19 vaccines given in the past 7 days
- 239,818 total doses of COVID-19 vaccine administered in Grey and Bruce

### Future Vaccination Planning: Vaccine Schedule

- For week of October 18th, first and second dose Pop-Up vaccine Clinics details at Vaccine Schedule
- Clinics are walk-in, no appointment needed. Please review the schedule above.

### Actions Taken In the Past 24 Hours:

- GBHU COVID-19 Team continue with case and contact management, reporting, and responding to COVID-19 related calls. Contact tracing exceeds provincial targets with 100% of all cases contacted within 24 hours
- GBHU Team continue to ensure essential public health activities not related to COVID-19

Provincial COVID-19 Data - https://covid-19.ontario.ca/data

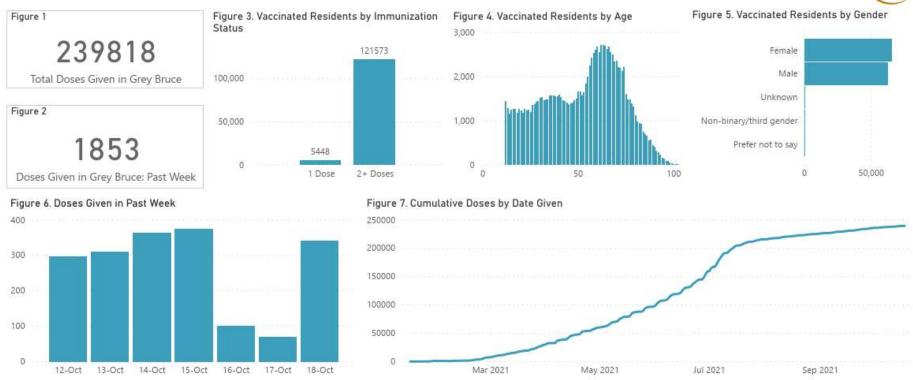
- Provincial Testing Data
- Provincial Hospitalization Data
- Provincial Likely Source of Infection Data
- <u>Raw Data to Download Provincial</u>

### PLEASE NOTE: All data is preliminary and subject to change. Future situation reports will be updated accordingly.

#### **Media Relations**

Media inquiries should be directed to <u>AdminMedicalOfficer@publichealthgreybruce.on.ca</u> 519-376-9420 or 1-800-263-3456 ext. 3940

# **GREY BRUCE COVID-19 VACCINATION OVERVIEW**



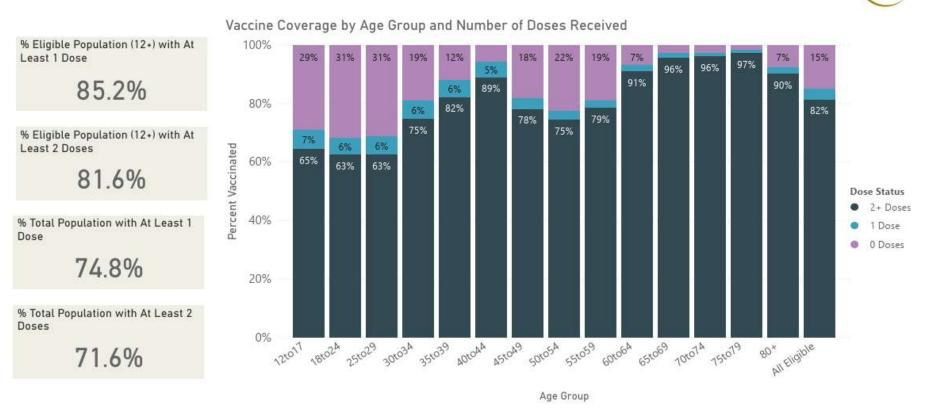
PUBLIC

FAITH

Data notes: Figures 1, 2, 6, and 7 represent COVID-19 vaccines administered in the Grey Bruce Health Region, both by the Grey Bruce Health Unit and participating partner organizations. These figures include all doses administered in Grey Bruce, regardless of whether they were given to Grey Bruce residents. These include first, second and any subsequent doses, and do not represent a unique count of individuals. Figures 3, 4, and 5 represent residents of Grey Bruce, who have received one or more doses of a COVID-19 vaccine, regardless of where the vaccine was received Data source: data extracted from COVax-ON via IntelliHEALTH.

Data last refreshed October 19, 2021. Data are refreshed daily on weekdays and are current up to 11:59 PM on the previous day.

# **GREY BRUCE COVID-19 VACCINATION COVERAGE**



PUBLIC

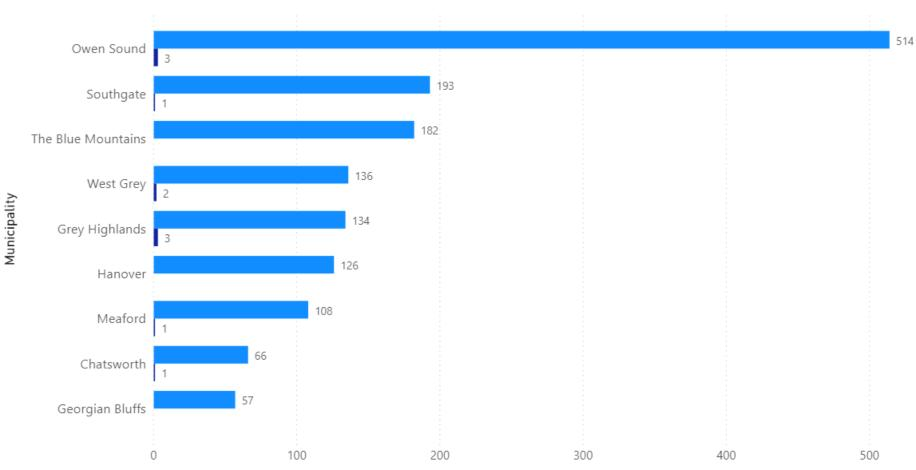
AITH

Data notes: Population coverage estimates represent residents of Grey Bruce who have received one or more doses of a COVID-19 vaccine, regardless of where the vaccine was received. Data source: Number of vaccinated clients extracted from COVax-ON via IntelliHEALTH. Population estimates: Ministry of Finance Population Projections by County from CY2015 - CY2041, based on the CY2017 Census Note that labels in the figure 'Vaccine Coverage by Age Group and Number of Doses Received' may not be visible if the percentage is small.

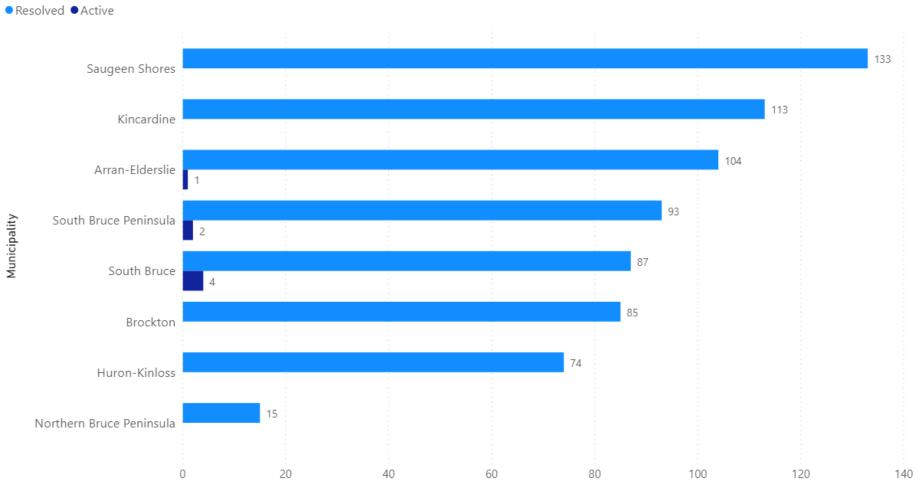
Data last refreshed October 19, 2021. Data are refreshed daily on weekdays and are current up to 11:59 PM on the previous day.

### Grey County

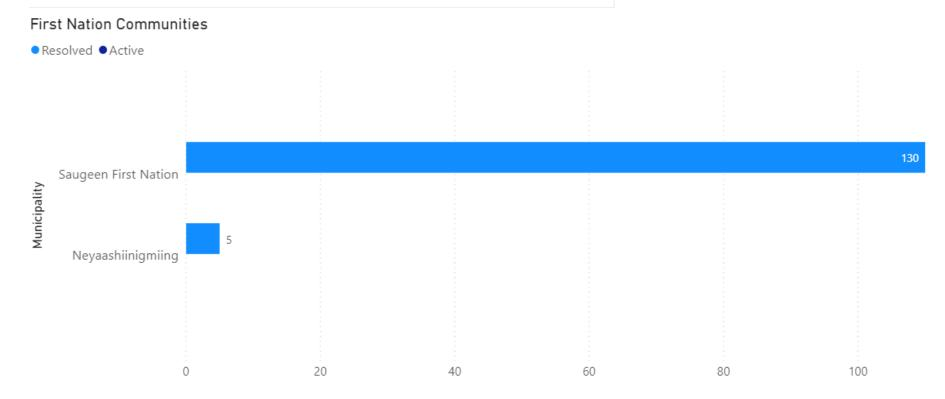
Resolved
Active



#### Bruce County



Municipality





### Situation Report #580 COVID-19

Grey Bruce Health Unit | Incident Management System

October 18, 2021

### Current Situation: The province, including Grey Bruce, are in Step 3

### Follow the 3 W's – <u>W</u>ash hands frequently, <u>W</u>atch distance (ideally 6ft), and <u>W</u>ear face covering correctly, and the 2 A's - <u>A</u>void Crowds and <u>A</u>rrange for outdoor activities instead of indoors whenever possible. <u>GET YOUR VACCINE – SEE THE SCHEDULE</u>

Case counts and vaccine data is taken from GBHU Epidemiological Reports as of 23:59 hrs, October 17, 2021: All data is preliminary and subject to change. Future situation reports will be updated accordingly.

- 2 new cases reported in past 24 hours in Grey Bruce: 2 West Grey
- 2373 confirmed cases
- 22 active cases
- 127 active high-risk contacts
- 2324 resolved cases
- 1 confirmed local active cases hospitalized in Grey Bruce due to COVID-19
  - $\circ$  1 confirmed case from Grey Bruce is hospitalized outside of Grey Bruce due to COVID-19
- 15 deaths in Grey Bruce
  - +1 death related to a Grey Bruce resident that acquired the infection and was treated outside of Grey Bruce
  - +7 deaths related to Grey Bruce residents that acquired the infection in Grey Bruce however passed away outside of Grey Bruce
  - Local and Provincial data may not align as cases with unconfirmed cause of death are not included above but <u>are</u> included in the Provincial data.
- 120 cases reported in health care workers; reports health care workers living in Grey Bruce and working both in and outside Grey Bruce

### **Active Outbreaks:**

- 0 Facility(ies) in COVID-19 outbreak. Reported in Hospitals
- 0 Facility(ies) in COVID-19 outbreak. Reported in <u>Long-Term Care/Retirement Homes</u>
- 0 Facility(ies) in COVID-19 outbreak. Reported in <u>Schools</u>
- 0 Facility(ies) in COVID-19 outbreak. Reported in <u>Childcare Centres</u>

### Dismissed Cohort(s) – based on 1 case (probable or confirmed) - (more than 1 confirmed case triggers outbreak)

- <u>O Childcare Facility(ies) reporting dismissed cohort(s)</u>
- <u>1 School(s) reporting dismissed cohorts(s)</u>
  - 4 cohort(s) Kincardine District Senior School

- 1,496 COVID-19 vaccines given in the past 7 days
- 239,455 total doses of COVID-19 vaccine administered in Grey and Bruce

### Future Vaccination Planning: Vaccine Schedule

- For week of October 18th, first and second dose Pop-Up vaccine Clinics details at Vaccine Schedule
- Clinics are walk-in, no appointment needed. Please review the schedule above.

### Actions Taken In the Past 24 Hours:

- Media Release GBHU Vaccine Clinics October 18 October 25
- GBHU COVID-19 Team continue with case and contact management, reporting, and responding to COVID-19 related calls. Contact tracing exceeds provincial targets with 100% of all cases contacted within 24 hours
- GBHU Team continue to ensure essential public health activities not related to COVID-19

Provincial COVID-19 Data - https://covid-19.ontario.ca/data

- Provincial Testing Data
- Provincial Hospitalization Data
- Provincial Likely Source of Infection Data
- Raw Data to Download Provincial

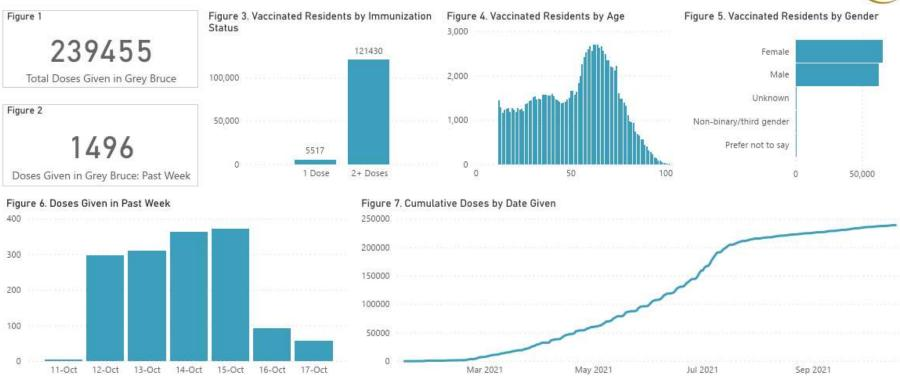
### PLEASE NOTE: All data is preliminary and subject to change. Future situation reports will be updated accordingly.

#### Media Relations

Media inquiries should be directed to AdminMedicalOfficer@publichealthgreybruce.on.ca 519-376-9420 or 1-800-263-3456 ext. 3940

### Vaccine Data Overview Report

# **GREY BRUCE COVID-19 VACCINATION OVERVIEW**



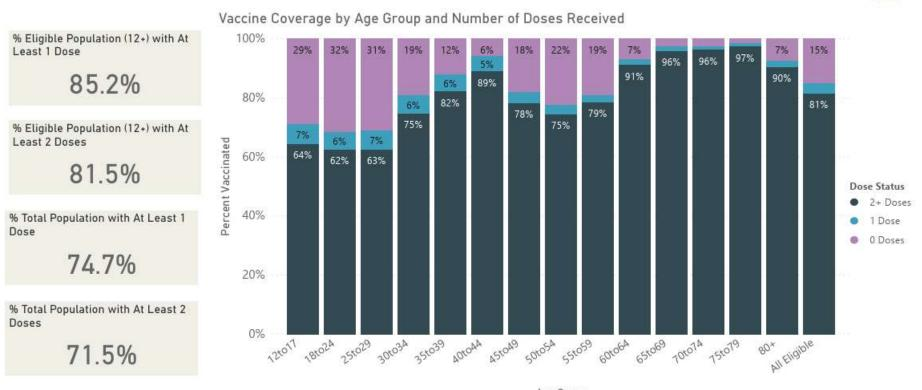
PUBLIC

HEALTH

Data notes: Figures 1, 2, 6, and 7 represent COVID-19 vaccines administered in the Grey Bruce Health Region, both by the Grey Bruce Health Unit and participating partner organizations. These figures include all doses administered in Grey Bruce, regardless of whether they were given to Grey Bruce residents. These include first, second and any subsequent doses, and do not represent a unique count of individuals. Figures 3, 4, and 5 represent residents of Grey Bruce, who have received one or more doses of a COVID-19 vaccine, regardless of where the vaccine was received. Data source: data extracted from COVax-ON via IntelliHEALTH.

Data last refreshed October 18, 2021. Data are refreshed daily on weekdays and are current up to 11:59 PM on the previous day.

# **GREY BRUCE COVID-19 VACCINATION COVERAGE**



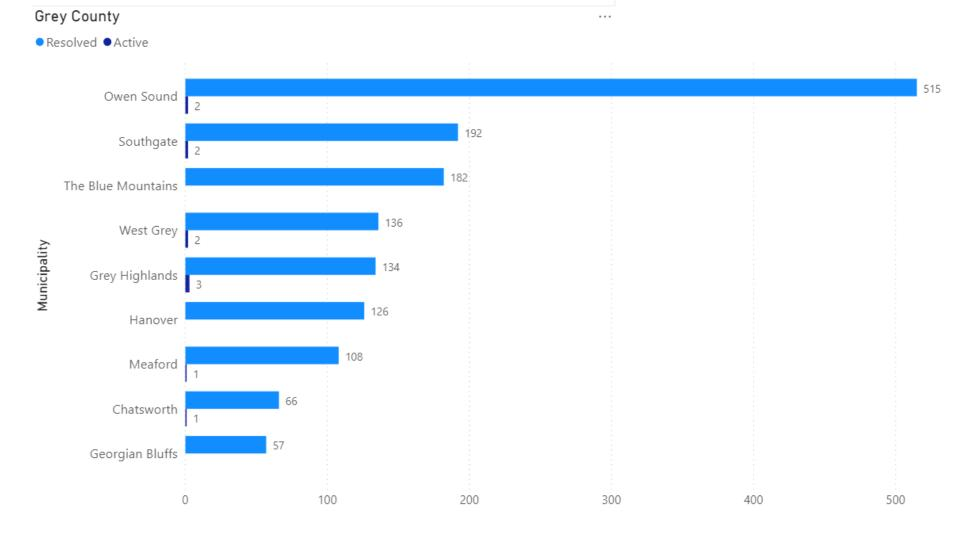
Age Group

PUBLIC

FAIT

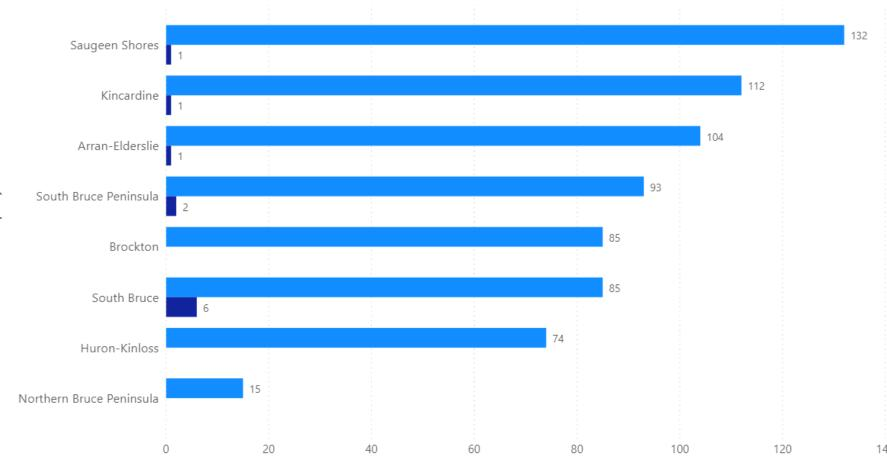
Data notes: Population coverage estimates represent residents of Grey Bruce who have received one or more doses of a COVID-19 vaccine, regardless of where the vaccine was received. Data source: Number of vaccinated clients extracted from COVax-ON via IntelliHEALTH. Population estimates: Ministry of Finance Population Projections by County from CY2015 - CY2041, based on the CY2017 Census Note that labels in the figure 'Vaccine Coverage by Age Group and Number of Doses Received' may not be visible if the percentage is small.

Data last refreshed October 18, 2021. Data are refreshed daily on weekdays and are current up to 11:59 PM on the previous day.



#### Bruce County

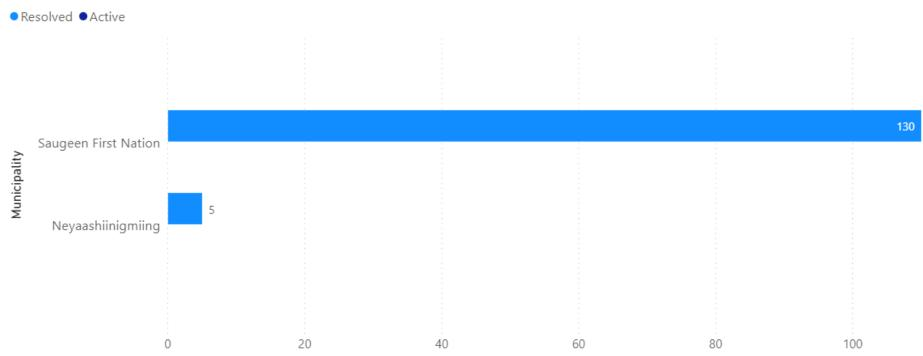
Resolved
Active



Municipality

140







### Situation Report #579 COVID-19

Grey Bruce Health Unit | Incident Management System

October 17, 2021

### Current Situation: The province, including Grey Bruce, are in Step 3

### Follow the 3 W's – <u>W</u>ash hands frequently, <u>W</u>atch distance (ideally 6ft), and <u>W</u>ear face covering correctly, and the 2 A's - <u>A</u>void Crowds and <u>A</u>rrange for outdoor activities instead of indoors whenever possible. <u>GET YOUR VACCINE – SEE THE SCHEDULE</u>

Case counts and vaccine data is taken from GBHU Epidemiological Reports as of 23:59 hrs, October 16, 2021: All data is preliminary and subject to change. Future situation reports will be updated accordingly.

- 1 new cases reported in past 24 hours in Grey Bruce: 1 Owen Sound
- 2370 confirmed cases
- 24 active cases
- 140 active high-risk contacts
- 2319 resolved cases
- 1 confirmed local active cases hospitalized in Grey Bruce due to COVID-19
  - o 2 confirmed case from Grey Bruce is hospitalized outside of Grey Bruce due to COVID-19
- 15 deaths in Grey Bruce
  - +1 death related to a Grey Bruce resident that acquired the infection and was treated outside of Grey Bruce
  - +7 deaths related to Grey Bruce residents that acquired the infection in Grey Bruce however passed away outside of Grey Bruce
  - Local and Provincial data may not align as cases with unconfirmed cause of death are not included above but <u>are</u> included in the Provincial data.
- 120 cases reported in health care workers; reports health care workers living in Grey Bruce and working both in and outside Grey Bruce

### **Active Outbreaks:**

- 0 Facility(ies) in COVID-19 outbreak. Reported in Hospitals
- 0 Facility(ies) in COVID-19 outbreak. Reported in <u>Long-Term Care/Retirement Homes</u>
- 0 Facility(ies) in COVID-19 outbreak. Reported in <u>Schools</u>
- 0 Facility(ies) in COVID-19 outbreak. Reported in <u>Childcare Centres</u>

### Dismissed Cohort(s) – based on 1 case (probable or confirmed) - (more than 1 confirmed case triggers outbreak)

- <u>O Childcare Facility(ies) reporting dismissed cohort(s)</u>
- <u>1 School(s) reporting dismissed cohorts(s)</u>
  - 4 cohort(s) Kincardine District Senior School

- 1,407 COVID-19 vaccines given in the past 7 days
- 238,880 total doses of COVID-19 vaccine administered in Grey and Bruce

### Future Vaccination Planning: Vaccine Schedule

- For week of October 12th, first and second dose Pop-Up vaccine Clinics details at Vaccine Schedule
- Clinics are walk-in, no appointment needed. Please review the schedule above.

### Actions Taken In the Past 24 Hours:

- GBHU COVID-19 Team continue with case and contact management, reporting, and responding to COVID-19 related calls. Contact tracing exceeds provincial targets with 100% of all cases contacted within 24 hours
- GBHU Team continue to ensure essential public health activities not related to COVID-19

Provincial COVID-19 Data - https://covid-19.ontario.ca/data

- Provincial Testing Data
- Provincial Hospitalization Data
- Provincial Likely Source of Infection Data
- <u>Raw Data to Download Provincial</u>

### PLEASE NOTE: All data is preliminary and subject to change. Future situation reports will be updated accordingly.

#### Media Relations

Media inquiries should be directed to AdminMedicalOfficer@publichealthgreybruce.on.ca 519-376-9420 or 1-800-263-3456 ext. 3940

Vaccine data overview not available on holidays and weekends. Will be updated Monday, October 18.

**Resolved and Active Case by Municipality** data not available on holidays and weekends. Will be updated Monday, October 18.



### Situation Report #578 COVID-19

Grey Bruce Health Unit | Incident Management System

October 16, 2021

### Current Situation: The province, including Grey Bruce, are in Step 3

### Follow the 3 W's – <u>W</u>ash hands frequently, <u>W</u>atch distance (ideally 6ft), and <u>W</u>ear face covering correctly, and the 2 A's - <u>A</u>void Crowds and <u>A</u>rrange for outdoor activities instead of indoors whenever possible. <u>GET YOUR VACCINE – SEE THE SCHEDULE</u>

Case counts and vaccine data is taken from GBHU Epidemiological Reports as of 23:59 hrs, October 15, 2021: All data is preliminary and subject to change. Future situation reports will be updated accordingly.

- 4 new cases reported in past 24 hours in Grey Bruce: 3 Grey Highlands, 1 Arran Elderslie
- 2368 confirmed cases
- 22 active cases
- 181 active high-risk contacts
- 2319 resolved cases
- 1 confirmed local active cases hospitalized in Grey Bruce due to COVID-19
  - $\circ$  2 confirmed case from Grey Bruce is hospitalized outside of Grey Bruce due to COVID-19
- 15 deaths in Grey Bruce
  - +1 death related to a Grey Bruce resident that acquired the infection and was treated outside of Grey Bruce
  - +7 deaths related to Grey Bruce residents that acquired the infection in Grey Bruce however passed away outside of Grey Bruce
  - Local and Provincial data may not align as cases with unconfirmed cause of death are not included above but <u>are</u> included in the Provincial data.
- 120 cases reported in health care workers; reports health care workers living in Grey Bruce and working both in and outside Grey Bruce

### **Active Outbreaks:**

- 0 Facility(ies) in COVID-19 outbreak. Reported in Hospitals
- 0 Facility(ies) in COVID-19 outbreak. Reported in <u>Long-Term Care/Retirement Homes</u>
- 0 Facility(ies) in COVID-19 outbreak. Reported in <u>Schools</u>
- 0 Facility(ies) in COVID-19 outbreak. Reported in <u>Childcare Centres</u>

### Dismissed Cohort(s) – based on 1 case (probable or confirmed) - (more than 1 confirmed case triggers outbreak)

- <u>O Childcare Facility(ies) reporting dismissed cohort(s)</u>
- <u>3 School(s) reporting dismissed cohorts(s)</u>
  - 1 cohort(s) Saugeen District Senior School

- 1 cohort(s) Port Elgin Saugeen Central School
- 4 cohort(s) Kincardine District Senior School

- 1,407 COVID-19 vaccines given in the past 7 days
- 238,880 total doses of COVID-19 vaccine administered in Grey and Bruce

### Future Vaccination Planning: Vaccine Schedule

- For week of October 12th, first and second dose Pop-Up vaccine Clinics details at Vaccine Schedule
- Clinics are walk-in, no appointment needed. Please review the schedule above.

### Actions Taken In the Past 24 Hours:

- GBHU COVID-19 Team continue with case and contact management, reporting, and responding to COVID-19 related calls. Contact tracing exceeds provincial targets with 100% of all cases contacted within 24 hours
- GBHU Team continue to ensure essential public health activities not related to COVID-19

Provincial COVID-19 Data - https://covid-19.ontario.ca/data

- Provincial Testing Data
- <u>Provincial Hospitalization Data</u>
- Provincial Likely Source of Infection Data
- <u>Raw Data to Download Provincial</u>

### PLEASE NOTE: All data is preliminary and subject to change. Future situation reports will be updated accordingly.

#### Media Relations

Media inquiries should be directed to <u>AdminMedicalOfficer@publichealthgreybruce.on.ca</u> 519-376-9420 or 1-800-263-3456 ext. 3940

Vaccine data overview not available on holidays and weekends. Will be updated Monday, October 18.

**Resolved and Active Case by Municipality** data not available on holidays and weekends. Will be updated Monday, October 18.



### Situation Report #577 COVID-19

Grey Bruce Health Unit | Incident Management System

October 15, 2021

### Current Situation: The province, including Grey Bruce, are in Step 3

### Follow the 3 W's – <u>W</u>ash hands frequently, <u>W</u>atch distance (ideally 6ft), and <u>W</u>ear face covering correctly, and the 2 A's - <u>A</u>void Crowds and <u>A</u>rrange for outdoor activities instead of indoors whenever possible. <u>GET YOUR VACCINE – SEE THE SCHEDULE</u>

Case counts and vaccine data is taken from GBHU Epidemiological Reports as of 23:59 hrs, October 14, 2021: All data is preliminary and subject to change. Future situation reports will be updated accordingly.

- 4 new cases reported in past 24 hours in Grey Bruce: 3 South Bruce, 1 Owen Sound
- 2364 confirmed cases
- 19 active cases
- 178 active high-risk contacts
- 2318 resolved cases
- 1 confirmed local active cases hospitalized in Grey Bruce due to COVID-19
  - o 2 confirmed case from Grey Bruce is hospitalized outside of Grey Bruce due to COVID-19
- 15 deaths in Grey Bruce
  - +1 death related to a Grey Bruce resident that acquired the infection and was treated outside of Grey Bruce
  - +7 deaths related to Grey Bruce residents that acquired the infection in Grey Bruce however passed away outside of Grey Bruce
  - Local and Provincial data may not align as cases with unconfirmed cause of death are not included above but <u>are</u> included in the Provincial data.
- 120 cases reported in health care workers; reports health care workers living in Grey Bruce and working both in and outside Grey Bruce

### **Active Outbreaks:**

- 0 Facility(ies) in COVID-19 outbreak. Reported in Hospitals
- 0 Facility(ies) in COVID-19 outbreak. Reported in <u>Long-Term Care/Retirement Homes</u>
- 0 Facility(ies) in COVID-19 outbreak. Reported in <u>Schools</u>
- 0 Facility(ies) in COVID-19 outbreak. Reported in <u>Childcare Centres</u>

### Dismissed Cohort(s) – based on 1 case (probable or confirmed) - (more than 1 confirmed case triggers outbreak)

- <u>O Childcare Facility(ies) reporting dismissed cohort(s)</u>
- <u>3 School(s) reporting dismissed cohorts(s)</u>
  - 1 cohort(s) Saugeen District Senior School

- 1 cohort(s) Port Elgin Saugeen Central School
- 4 cohort(s) Kincardine District Senior School

- 1,407 COVID-19 vaccines given in the past 7 days
- 238,880 total doses of COVID-19 vaccine administered in Grey and Bruce

### Future Vaccination Planning: Vaccine Schedule

- For week of October 12th, first and second dose Pop-Up vaccine Clinics details at Vaccine Schedule
- Clinics are walk-in, no appointment needed. Please review the schedule above.

### Actions Taken In the Past 24 Hours:

- GBHU COVID-19 Team continue with case and contact management, reporting, and responding to COVID-19 related calls. Contact tracing exceeds provincial targets with 100% of all cases contacted within 24 hours
- GBHU Team continue to ensure essential public health activities not related to COVID-19

Provincial COVID-19 Data - https://covid-19.ontario.ca/data

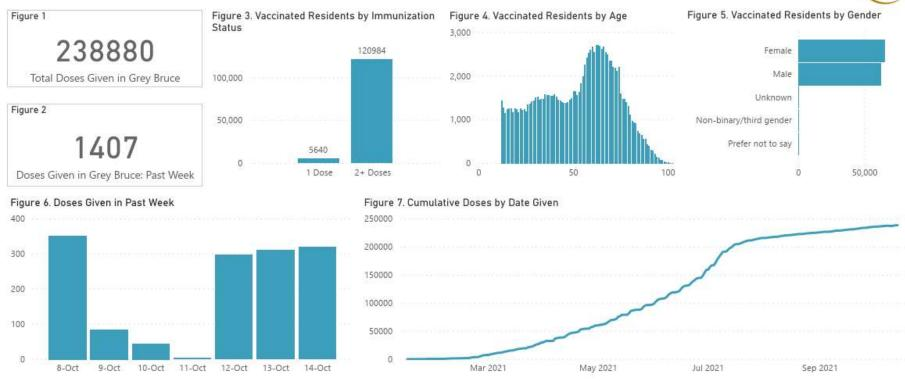
- Provincial Testing Data
- Provincial Hospitalization Data
- <u>Provincial Likely Source of Infection Data</u>
- <u>Raw Data to Download Provincial</u>

### PLEASE NOTE: All data is preliminary and subject to change. Future situation reports will be updated accordingly.

#### Media Relations

Media inquiries should be directed to AdminMedicalOfficer@publichealthgreybruce.on.ca 519-376-9420 or 1-800-263-3456 ext. 3940

# **GREY BRUCE COVID-19 VACCINATION OVERVIEW**

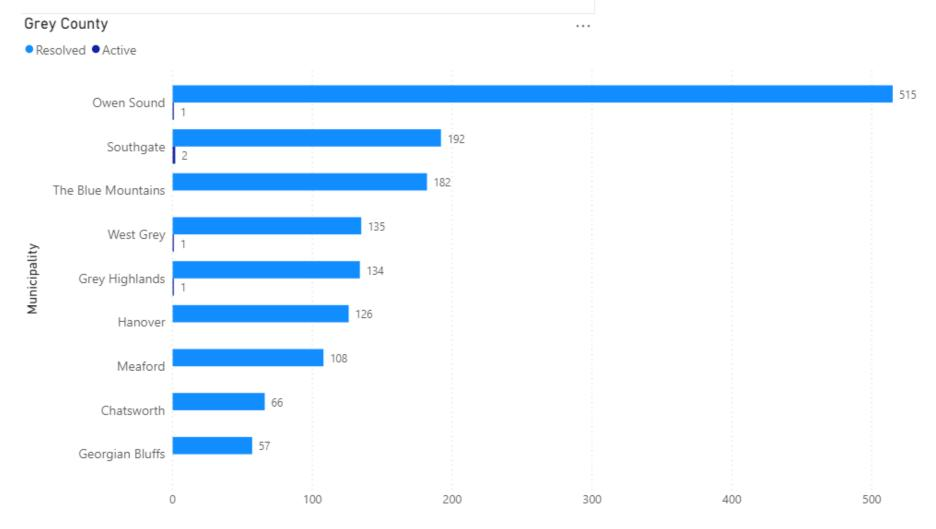


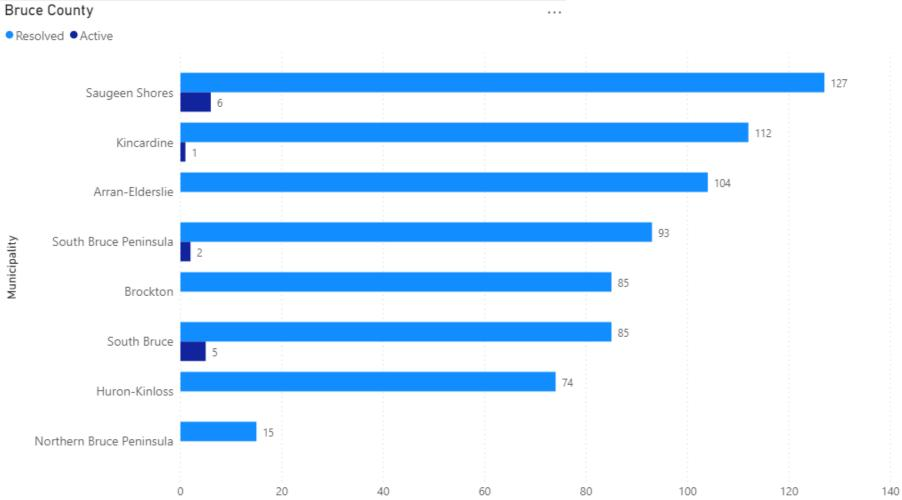
PUBLIC

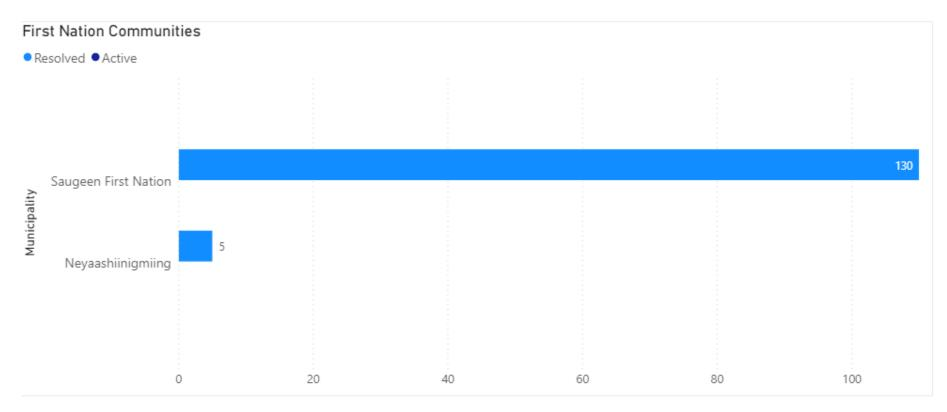
HFAITH

Data notes: Figures 1, 2, 6, and 7 represent COVID-19 vaccines administered in the Grey Bruce Health Region, both by the Grey Bruce Health Unit and participating partner organizations. These figures include all doses administered in Grey Bruce, regardless of whether they were given to Grey Bruce residents. These include first, second and any subsequent doses, and do not represent a unique count of individuals. Figures 3, 4, and 5 represent residents of Grey Bruce, who have received one or more doses of a COVID-19 vaccine, regardless of where the vaccine was received Data source: data extracted from COVax-ON via IntelliHEALTH.

Data last refreshed October 15, 2021. Data are refreshed daily on weekdays and are current up to 11:59 PM on the previous day.









### Situation Report #576 COVID-19

Grey Bruce Health Unit | Incident Management System

October 14, 2021

### Current Situation: The province, including Grey Bruce, are in Step 3

### Follow the 3 W's – <u>W</u>ash hands frequently, <u>W</u>atch distance (ideally 6ft), and <u>W</u>ear face covering correctly, and the 2 A's - <u>A</u>void Crowds and <u>A</u>rrange for outdoor activities instead of indoors whenever possible. <u>GET YOUR VACCINE – SEE THE SCHEDULE</u>

Case counts and vaccine data is taken from GBHU Epidemiological Reports as of 23:59 hrs, October 13, 2021: All data is preliminary and subject to change. Future situation reports will be updated accordingly.

- 0 new cases reported in past 24 hours in Grey Bruce:
- 2360 confirmed cases
- 22 active cases
- 182 active high-risk contacts
- 2311 resolved cases
- 1 confirmed local active cases hospitalized in Grey Bruce due to COVID-19
  - o 2 confirmed case from Grey Bruce is hospitalized outside of Grey Bruce due to COVID-19
- 15 deaths in Grey Bruce
  - +1 death related to a Grey Bruce resident that acquired the infection and was treated outside of Grey Bruce
  - +7 deaths related to Grey Bruce residents that acquired the infection in Grey Bruce however passed away outside of Grey Bruce
  - Local and Provincial data may not align as cases with unconfirmed cause of death are not included above but <u>are</u> included in the Provincial data.
- 120 cases reported in health care workers; reports health care workers living in Grey Bruce and working both in and outside Grey Bruce

### **Active Outbreaks:**

- 0 Facility(ies) in COVID-19 outbreak. Reported in Hospitals
- 0 Facility(ies) in COVID-19 outbreak. Reported in <u>Long-Term Care/Retirement Homes</u>
- 0 Facility(ies) in COVID-19 outbreak. Reported in <u>Schools</u>
- 0 Facility(ies) in COVID-19 outbreak. Reported in <u>Childcare Centres</u>

### Dismissed Cohort(s) – based on 1 case (probable or confirmed) - (more than 1 confirmed case triggers outbreak)

- <u>O Childcare Facility(ies) reporting dismissed cohort(s)</u>
- <u>3 School(s) reporting dismissed cohorts(s)</u>
  - 1 cohort(s) Saugeen District Senior School

- 1 cohort(s) Port Elgin Saugeen Central School
- 4 cohort(s) Kincardine District Senior School

- 1,328 COVID-19 vaccines given in the past 7 days
- 238,549 total doses of COVID-19 vaccine administered in Grey and Bruce

### Future Vaccination Planning: Vaccine Schedule

- For week of October 12th, first and second dose Pop-Up vaccine Clinics details at Vaccine Schedule
- Clinics are walk-in, no appointment needed. Please review the schedule above.

### Actions Taken In the Past 24 Hours:

- GBHU COVID-19 Team continue with case and contact management, reporting, and responding to COVID-19 related calls. Contact tracing exceeds provincial targets with 100% of all cases contacted within 24 hours
- GBHU Team continue to ensure essential public health activities not related to COVID-19

Provincial COVID-19 Data - https://covid-19.ontario.ca/data

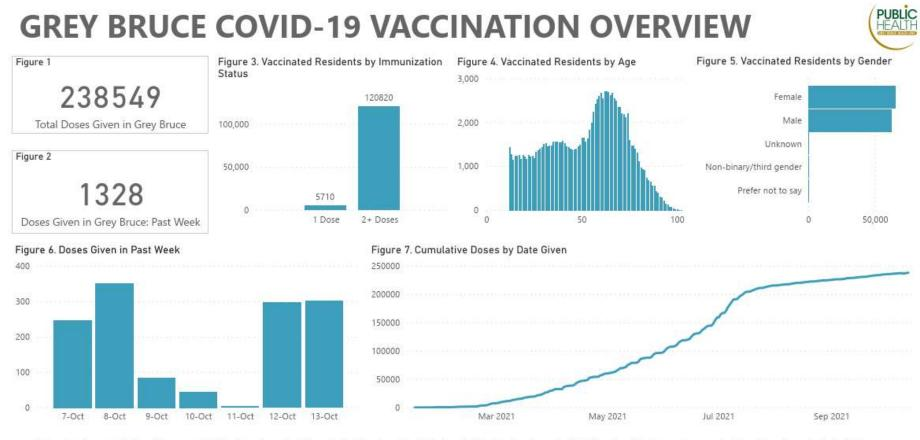
- Provincial Testing Data
- Provincial Hospitalization Data
- <u>Provincial Likely Source of Infection Data</u>
- <u>Raw Data to Download Provincial</u>

### PLEASE NOTE: All data is preliminary and subject to change. Future situation reports will be updated accordingly.

#### Media Relations

Media inquiries should be directed to AdminMedicalOfficer@publichealthgreybruce.on.ca 519-376-9420 or 1-800-263-3456 ext. 3940

Vaccine Data Overview Report

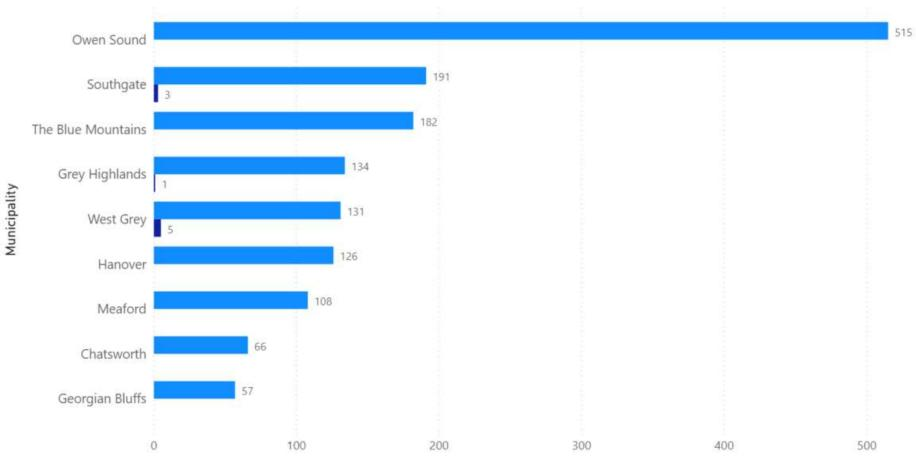


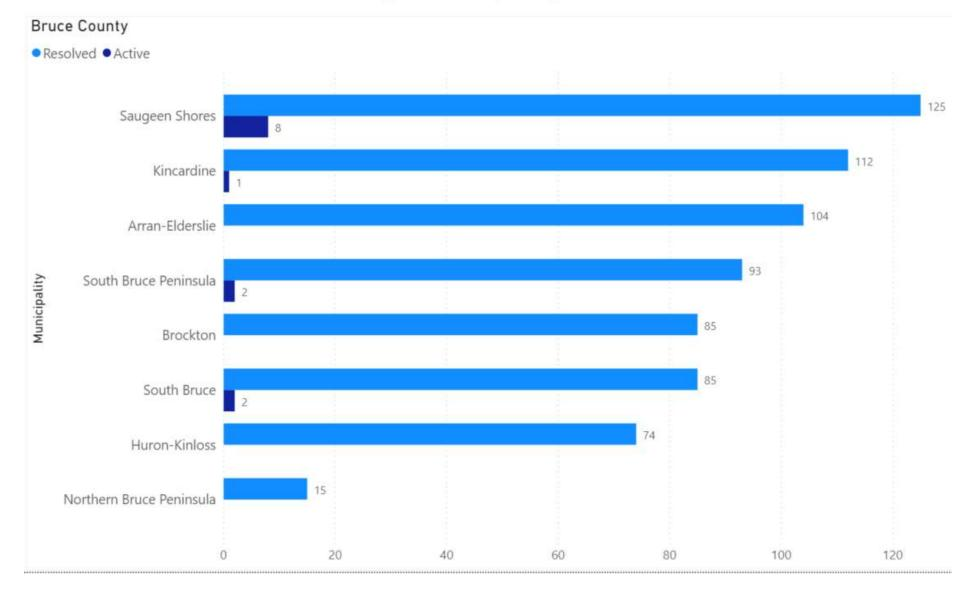
Data notes: Figures 1, 2, 6, and 7 represent COVID-19 vaccines administered in the Grey Bruce Health Region, both by the Grey Bruce Health Unit and participating partner organizations. These figures include all doses administered in Grey Bruce, regardless of whether they were given to Grey Bruce residents. These include first, second and any subsequent doses, and do not represent a unique count of individuals. Figures 3, 4, and 5 represent residents of Grey Bruce, who have received one or more doses of a COVID-19 vaccine, regardless of where the vaccine was received Data source: data extracted from COVax-ON via IntelliHEALTH.

Data last refreshed October 14, 2021. Data are refreshed daily on weekdays and are current up to 11:59 PM on the previous day.

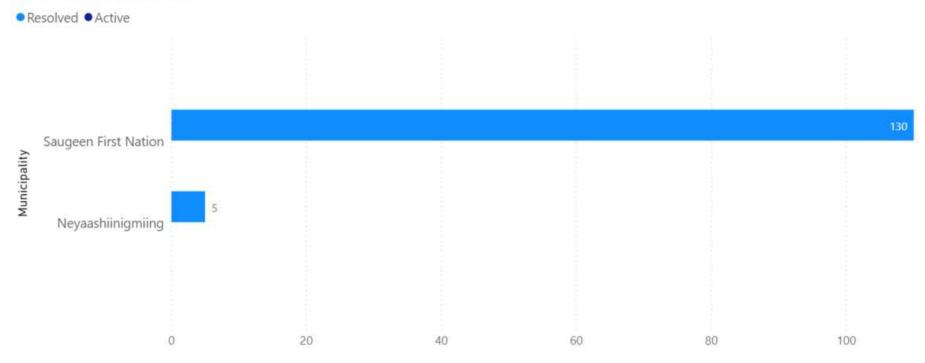








### **First Nation Communities**





### Situation Report #575 COVID-19

Grey Bruce Health Unit | Incident Management System

October 13, 2021

### Current Situation: The province, including Grey Bruce, are in Step 3

### Follow the 3 W's – <u>W</u>ash hands frequently, <u>W</u>atch distance (ideally 6ft), and <u>W</u>ear face covering correctly, and the 2 A's - <u>A</u>void Crowds and <u>A</u>rrange for outdoor activities instead of indoors whenever possible. <u>GET YOUR VACCINE – SEE THE SCHEDULE</u>

Case counts and vaccine data is taken from GBHU Epidemiological Reports as of 23:59 hrs, October 12, 2021: All data is preliminary and subject to change. Future situation reports will be updated accordingly.

- 2 new cases reported in past 24 hours in Grey Bruce: 1 Grey Highlands, 1 South Bruce Peninsula
- 2360 confirmed cases
- 23 active cases
- 178 active high-risk contacts
- 2310 resolved cases
- 1 confirmed local active cases hospitalized in Grey Bruce due to COVID-19
  - $\circ$  2 confirmed case from Grey Bruce is hospitalized outside of Grey Bruce due to COVID-19
- 15 deaths in Grey Bruce
  - +1 death related to a Grey Bruce resident that acquired the infection and was treated outside of Grey Bruce
  - +7 deaths related to Grey Bruce residents that acquired the infection in Grey Bruce however passed away outside of Grey Bruce
  - Local and Provincial data may not align as cases with unconfirmed cause of death are not included above but <u>are</u> included in the Provincial data.
- 120 cases reported in health care workers; reports health care workers living in Grey Bruce and working both in and outside Grey Bruce

### **Active Outbreaks:**

- 0 Facility(ies) in COVID-19 outbreak. Reported in <u>Hospitals</u>
- 0 Facility(ies) in COVID-19 outbreak. Reported in <u>Long-Term Care/Retirement Homes</u>
- 0 Facility(ies) in COVID-19 outbreak. Reported in <u>Schools</u>
- 0 Facility(ies) in COVID-19 outbreak. Reported in <u>Childcare Centres</u>

### Dismissed Cohort(s) – based on 1 case (probable or confirmed) - (more than 1 confirmed case triggers outbreak)

- <u>O Childcare Facility(ies) reporting dismissed cohort(s)</u>
- <u>3 School(s) reporting dismissed cohorts(s)</u>
  - 1 cohort(s) Saugeen District Senior School

- 1 cohort(s) Port Elgin Saugeen Central School
- 4 cohort(s) Kincardine District Senior School

- 1,312 COVID-19 vaccines given in the past 7 days
- 238,221 total doses of COVID-19 vaccine administered in Grey and Bruce

### Future Vaccination Planning: Vaccine Schedule

- For week of October 12th, first and second dose Pop-Up vaccine Clinics details at Vaccine Schedule
- Clinics are walk-in, no appointment needed. Please review the schedule above.

### Actions Taken In the Past 24 Hours:

- Media Release <u>School Cohort COVID-19 Testing Clinic</u>
- GBHU COVID-19 Team continue with case and contact management, reporting, and responding to COVID-19 related calls. Contact tracing exceeds provincial targets with 100% of all cases contacted within 24 hours
- GBHU Team continue to ensure essential public health activities not related to COVID-19

Provincial COVID-19 Data - https://covid-19.ontario.ca/data

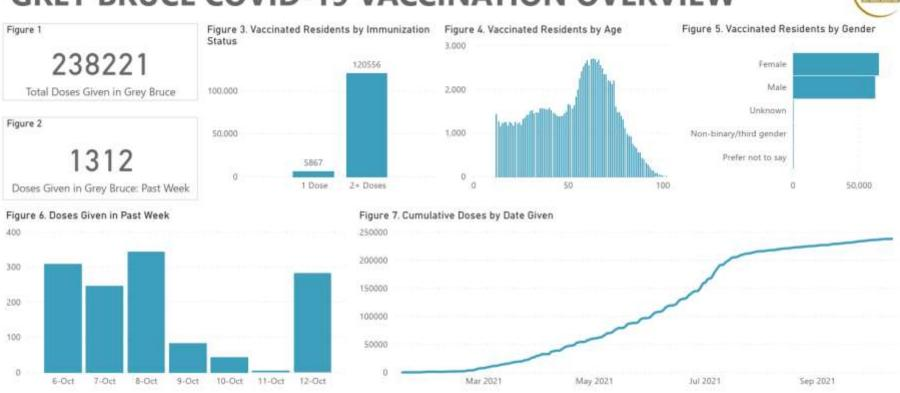
- Provincial Testing Data
- Provincial Hospitalization Data
- Provincial Likely Source of Infection Data
- Raw Data to Download Provincial

### PLEASE NOTE: All data is preliminary and subject to change. Future situation reports will be updated accordingly.

#### Media Relations

Media inquiries should be directed to AdminMedicalOfficer@publichealthgreybruce.on.ca 519-376-9420 or 1-800-263-3456 ext. 3940

### Vaccine Data Overview Report



PUBLIC

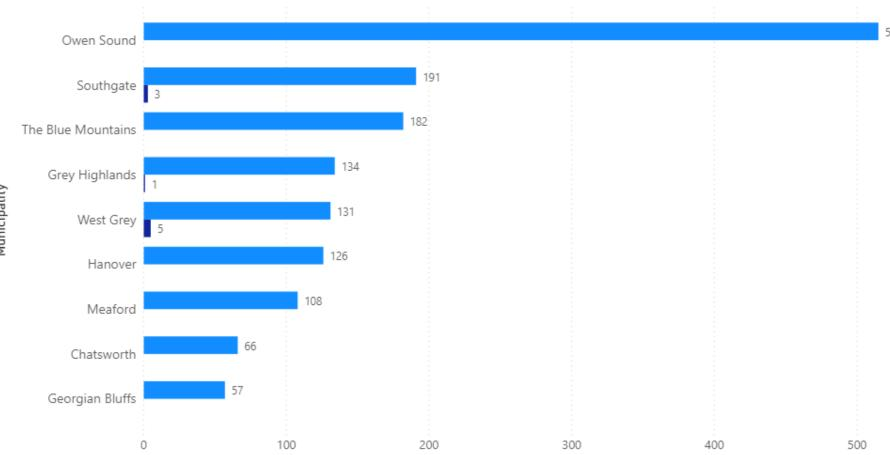
**GREY BRUCE COVID-19 VACCINATION OVERVIEW** 

Data notes: Figures 1, 2, 6, and 7 represent COVID-19 vaccines administered in the Grey Bruce Health Region, both by the Grey Bruce Health Unit and participating partner organizations. These figures include all doses administered in Grey Bruce, regardless of whether they were given to Grey Bruce residents. These include first, second and any subsequent doses, and do not represent a unique count of individuals. Figures 3, 4, and 5 represent residents of Grey Bruce, who have received one or more doses of a COVID-19 vaccine, regardless of where the vaccine was received Data source: data extracted from COVax-ON via IntelliHEALTH.

Data last refreshed October 13, 2021. Data are refreshed daily on weekdays and are current up to 11:59 PM on the previous day.

### Grey County

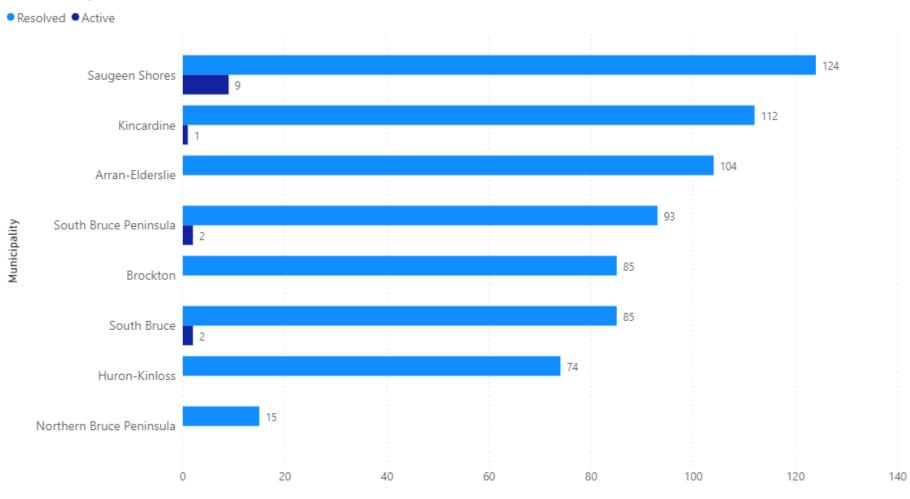
Resolved
Active



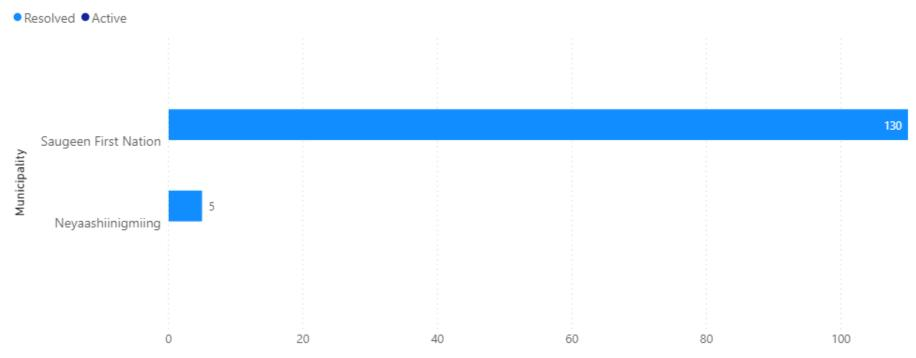
Municipality

515

### Bruce County



### First Nation Communities





### Situation Report #574 COVID-19

Grey Bruce Health Unit | Incident Management System

October 12, 2021

### Current Situation: The province, including Grey Bruce, are in Step 3

### Follow the 3 W's – <u>W</u>ash hands frequently, <u>W</u>atch distance (ideally 6ft), and <u>W</u>ear face covering correctly, and the 2 A's - <u>A</u>void Crowds and <u>A</u>rrange for outdoor activities instead of indoors whenever possible. <u>GET YOUR VACCINE – SEE THE SCHEDULE</u>

Case counts and vaccine data is taken from GBHU Epidemiological Reports as of 23:59 hrs, October 11, 2021: All data is preliminary and subject to change. Future situation reports will be updated accordingly.

- 0 new cases reported in past 24 hours in Grey Bruce:
- 2357 confirmed cases
- 23 active cases
- 100 active high-risk contacts
- 2307 resolved cases
- 1 confirmed local active cases hospitalized in Grey Bruce due to COVID-19
  - $\circ$  1 confirmed case from Grey Bruce is hospitalized outside of Grey Bruce due to COVID-19
- 15 deaths in Grey Bruce
  - +1 death related to a Grey Bruce resident that acquired the infection and was treated outside of Grey Bruce
  - +7 deaths related to Grey Bruce residents that acquired the infection in Grey Bruce however passed away outside of Grey Bruce
  - Local and Provincial data may not align as cases with unconfirmed cause of death are not included above but <u>are</u> included in the Provincial data.
- 120 cases reported in health care workers; reports health care workers living in Grey Bruce and working both in and outside Grey Bruce

### **Active Outbreaks:**

- 0 Facility(ies) in COVID-19 outbreak. Reported in Hospitals
- 0 Facility(ies) in COVID-19 outbreak. Reported in <u>Long-Term Care/Retirement Homes</u>
- 0 Facility(ies) in COVID-19 outbreak. Reported in <u>Schools</u>
- 0 Facility(ies) in COVID-19 outbreak. Reported in <u>Childcare Centres</u>

### Dismissed Cohort(s) – based on 1 case (probable or confirmed) - (more than 1 confirmed case triggers outbreak)

- <u>O Childcare Facility(ies) reporting dismissed cohort(s)</u>
- <u>3 School(s) reporting dismissed cohorts(s)</u>
  - 1 cohort(s) Saugeen District Senior School

- 1 cohort(s) Port Elgin Saugeen Central School
- 4 cohort(s) Kincardine District Senior School

- 1,309 COVID-19 vaccines given in the past 7 days
- 237,898 total doses of COVID-19 vaccine administered in Grey and Bruce

### Future Vaccination Planning: Vaccine Schedule

- For week of October 12th, first and second dose Pop-Up vaccine Clinics details at Vaccine Schedule
- Clinics are walk-in, no appointment needed. Please review the schedule above.

### Actions Taken In the Past 24 Hours:

- GBHU COVID-19 Team continue with case and contact management, reporting, and responding to COVID-19 related calls. Contact tracing exceeds provincial targets with 100% of all cases contacted within 24 hours
- GBHU Team continue to ensure essential public health activities not related to COVID-19

Provincial COVID-19 Data - https://covid-19.ontario.ca/data

- Provincial Testing Data
- Provincial Hospitalization Data
- Provincial Likely Source of Infection Data
- <u>Raw Data to Download Provincial</u>

### PLEASE NOTE: All data is preliminary and subject to change. Future situation reports will be updated accordingly.

#### **Media Relations**

Media inquiries should be directed to AdminMedicalOfficer@publichealthgreybruce.on.ca 519-376-9420 or 1-800-263-3456 ext. 3940

### Vaccine Data Overview Report

Figure 1

Figure 2

400

300

200

100

0

5-Oct

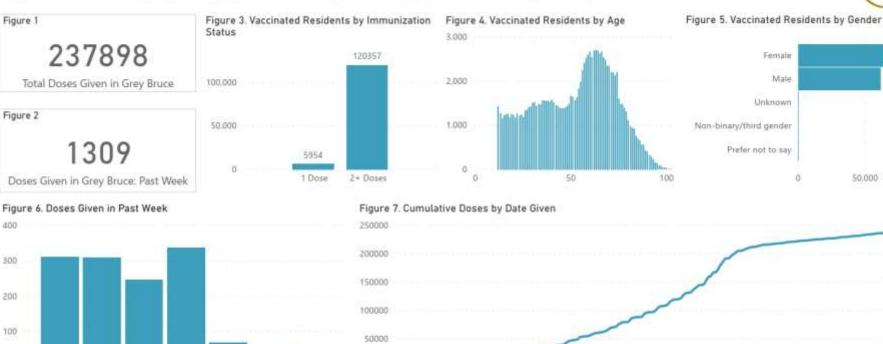
6-Oct

7-Oct

8-Oct

9-Oct

## **GREY BRUCE COVID-19 VACCINATION OVERVIEW**



Mar-2021

May 2021

Jul 2021

Sep 2021

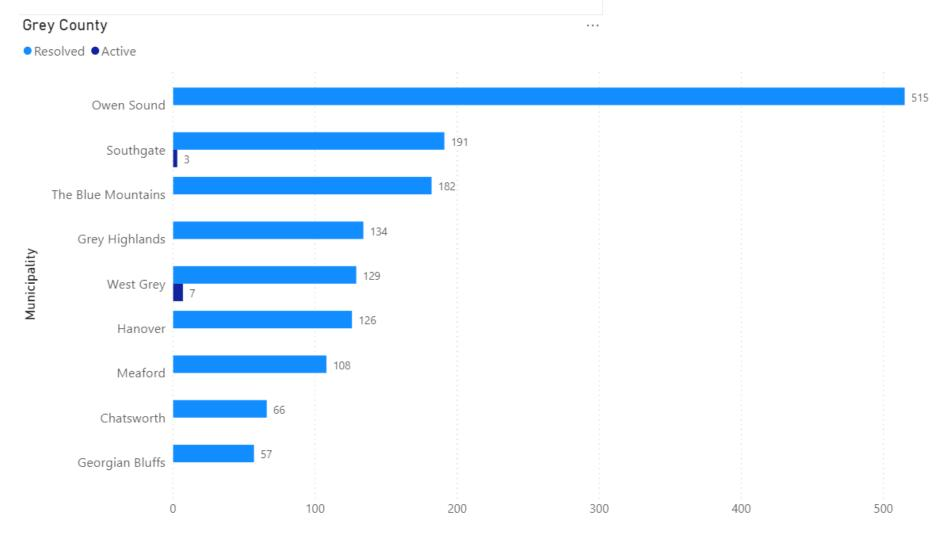
PUBLIC

Data notes: Figures 1, 2, 6, and 7 represent COVID-19 vaccines administered in the Grey Bruce Health Region, both by the Grey Bruce Health Unit and participating partner organizations. These figures include all doses administered in Grey Bruce, regardless of whether they were given to Grey Bruce residents. These include first, second and any subsequent doses, and do not represent a unique count of individuals. Figures 3, 4, and 5 represent residents of Grey Bruce, who have received one or more doses of a COVID-19 vaccine, regardless of where the vaccine was received Data source: data extracted from COVax-ON via IntelliHEALTH.

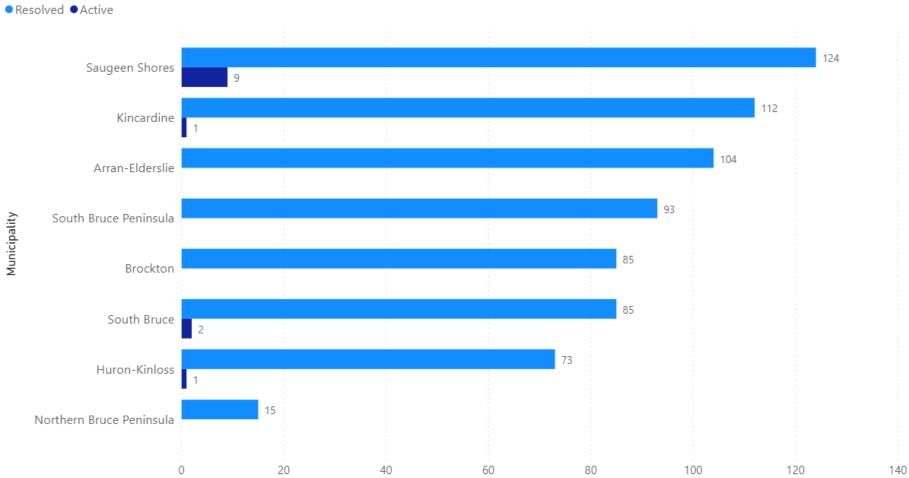
Data last refreshed October 12, 2021. Data are refreshed daily on weekdays and are current up to 11:59 PM on the previous day.

18-Oct

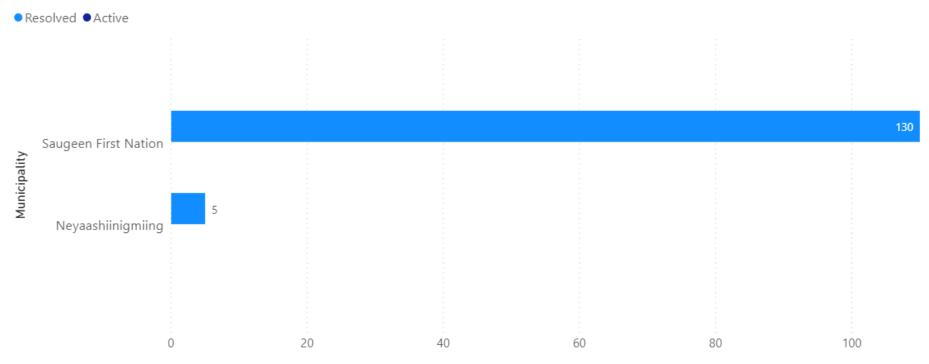
11-Oct



#### Bruce County



### **First Nation Communities**





### Situation Report #573 COVID-19

Grey Bruce Health Unit | Incident Management System

October 11, 2021

### Current Situation: The province, including Grey Bruce, are in Step 3

### Follow the 3 W's – <u>W</u>ash hands frequently, <u>W</u>atch distance (ideally 6ft), and <u>W</u>ear face covering correctly, and the 2 A's - <u>A</u>void Crowds and <u>A</u>rrange for outdoor activities instead of indoors whenever possible. <u>GET YOUR VACCINE – SEE THE SCHEDULE</u>

Case counts and vaccine data is taken from GBHU Epidemiological Reports as of 23:59 hrs, October 10, 2021: All data is preliminary and subject to change. Future situation reports will be updated accordingly.

- 4 new cases reported in past 24 hours in Grey Bruce: 2 South Bruce, 1 Arran-Elderslie, 1 Kincardine
- 2358 confirmed cases
- 26 active cases
- 111 active high-risk contacts
- 2305 resolved cases
- 1 confirmed local active cases hospitalized in Grey Bruce due to COVID-19
  - $\circ$  1 confirmed case from Grey Bruce is hospitalized outside of Grey Bruce due to COVID-19
- 15 deaths in Grey Bruce
  - +1 death related to a Grey Bruce resident that acquired the infection and was treated outside of Grey Bruce
  - +7 deaths related to Grey Bruce residents that acquired the infection in Grey Bruce however passed away outside of Grey Bruce
  - Local and Provincial data may not align as cases with unconfirmed cause of death are not included above but <u>are</u> included in the Provincial data.
- 120 cases reported in health care workers; reports health care workers living in Grey Bruce and working both in and outside Grey Bruce

### **Active Outbreaks:**

- 0 Facility(ies) in COVID-19 outbreak. Reported in Hospitals
- 0 Facility(ies) in COVID-19 outbreak. Reported in <u>Long-Term Care/Retirement Homes</u>
- 0 Facility(ies) in COVID-19 outbreak. Reported in <u>Schools</u>
- 0 Facility(ies) in COVID-19 outbreak. Reported in <u>Childcare Centres</u>

### Dismissed Cohort(s) – based on 1 case (probable or confirmed) - (more than 1 confirmed case triggers outbreak)

- <u>O Childcare Facility(ies) reporting dismissed cohort(s)</u>
- <u>3 School(s) reporting dismissed cohorts(s)</u>
  - 1 cohort(s) Saugeen District Senior School

- 1 cohort(s) Port Elgin Saugeen Central School
- 4 cohort(s) Kincardine District Senior School

- 1,588 COVID-19 vaccines given in the past 7 days
- 237,256 total doses of COVID-19 vaccine administered in Grey and Bruce

### Future Vaccination Planning: Vaccine Schedule

- For week of October 12th, first and second dose Pop-Up vaccine Clinics details at Vaccine Schedule
- Clinics are walk-in, no appointment needed. Please review the schedule above.

### Actions Taken In the Past 24 Hours:

- Media Release COVID-19 Testing in Grey Bruce Rapid Antigen Testing and PCR testing
- GBHU COVID-19 Team continue with case and contact management, reporting, and responding to COVID-19 related calls. Contact tracing exceeds provincial targets with 100% of all cases contacted within 24 hours
- GBHU Team continue to ensure essential public health activities not related to COVID-19

Provincial COVID-19 Data - https://covid-19.ontario.ca/data

- Provincial Testing Data
- Provincial Hospitalization Data
- Provincial Likely Source of Infection Data
- <u>Raw Data to Download Provincial</u>

### PLEASE NOTE: All data is preliminary and subject to change. Future situation reports will be updated accordingly.

#### Media Relations

Media inquiries should be directed to <u>AdminMedicalOfficer@publichealthgreybruce.on.ca</u> 519-376-9420 or 1-800-263-3456 ext. 3940

Vaccine data overview not available on holidays and weekends. Will be updated Tuesday, October 12.

Resolved and Active Case by Municipality data not available on holidays and weekends. Will be updated Tuesday, October 12.



## Situation Report #572 COVID-19

Grey Bruce Health Unit | Incident Management System

October 10, 2021

## Current Situation: The province, including Grey Bruce, are in Step 3

## Follow the 3 W's – <u>W</u>ash hands frequently, <u>W</u>atch distance (ideally 6ft), and <u>W</u>ear face covering correctly, and the 2 A's - <u>A</u>void Crowds and <u>A</u>rrange for outdoor activities instead of indoors whenever possible. <u>GET YOUR VACCINE – SEE THE SCHEDULE</u>

Case counts and vaccine data is taken from GBHU Epidemiological Reports as of 23:59 hrs, October 9, 2021: All data is preliminary and subject to change. Future situation reports will be updated accordingly.

- 3 new cases reported in past 24 hours in Grey Bruce: 2 Southgate, 1 Saugeen Shores
- 2354 confirmed cases
- 28 active cases
- 129 active high-risk contacts
- 2299 resolved cases
- 1 confirmed local active cases hospitalized in Grey Bruce due to COVID-19
  - $\circ$  1 confirmed case from Grey Bruce is hospitalized outside of Grey Bruce due to COVID-19
- 15 deaths in Grey Bruce
  - +1 death related to a Grey Bruce resident that acquired the infection and was treated outside of Grey Bruce
  - +7 deaths related to Grey Bruce residents that acquired the infection in Grey Bruce however passed away outside of Grey Bruce
  - Local and Provincial data may not align as cases with unconfirmed cause of death are not included above but <u>are</u> included in the Provincial data.
- 120 cases reported in health care workers; reports health care workers living in Grey Bruce and working both in and outside Grey Bruce

## **Active Outbreaks:**

- 0 Facility(ies) in COVID-19 outbreak. Reported in Hospitals
- 0 Facility(ies) in COVID-19 outbreak. Reported in <u>Long-Term Care/Retirement Homes</u>
- 0 Facility(ies) in COVID-19 outbreak. Reported in <u>Schools</u>
- 0 Facility(ies) in COVID-19 outbreak. Reported in <u>Childcare Centres</u>

#### Dismissed Cohort(s) – based on 1 case (probable or confirmed) - (more than 1 confirmed case triggers outbreak)

- <u>O Childcare Facility(ies) reporting dismissed cohort(s)</u>
- <u>2 School(s) reporting dismissed cohorts(s)</u>
  - 1 cohort(s) Saugeen District Senior School

• 1 cohort(s) – Port Elgin Saugeen Central School

#### Vaccine – for detailed information please visit Website and Dashboard

- 1,588 COVID-19 vaccines given in the past 7 days
- 237,256 total doses of COVID-19 vaccine administered in Grey and Bruce

## Future Vaccination Planning: Vaccine Schedule

- For week of October 12th, first and second dose Pop-Up vaccine Clinics details at Vaccine Schedule
- Clinics are walk-in, no appointment needed. Please review the schedule above.

### Actions Taken In the Past 24 Hours:

- Media Release COVID-19 Testing in Grey Bruce Rapid Antigen Testing and PCR testing
- GBHU COVID-19 Team continue with case and contact management, reporting, and responding to COVID-19 related calls. Contact tracing exceeds provincial targets with 100% of all cases contacted within 24 hours
- GBHU Team continue to ensure essential public health activities not related to COVID-19

Provincial COVID-19 Data - https://covid-19.ontario.ca/data

- Provincial Testing Data
- Provincial Hospitalization Data
- Provincial Likely Source of Infection Data
- <u>Raw Data to Download Provincial</u>

### PLEASE NOTE: All data is preliminary and subject to change. Future situation reports will be updated accordingly.

#### Media Relations

Media inquiries should be directed to AdminMedicalOfficer@publichealthgreybruce.on.ca 519-376-9420 or 1-800-263-3456 ext. 3940

Vaccine data overview not available on holidays and weekends. Will be updated Tuesday, October 12.

Resolved and Active Case by Municipality data not available on holidays and weekends. Will be updated Tuesday, October 12.



## Situation Report #571 COVID-19

Grey Bruce Health Unit | Incident Management System

October 9, 2021

Current Situation: The province, including Grey Bruce, are in Step 3

## Follow the 3 W's – <u>W</u>ash hands frequently, <u>W</u>atch distance (ideally 6ft), and <u>W</u>ear face covering correctly, and the 2 A's - <u>A</u>void Crowds and <u>A</u>rrange for outdoor activities instead of indoors whenever possible. <u>GET YOUR VACCINE – SEE THE SCHEDULE</u>

# Case counts and vaccine data is taken from GBHU Epidemiological Reports as of 23:59 hrs, October 8, 2021: All data is preliminary and subject to change. Future situation reports will be updated accordingly.

- 3 new cases reported in past 24 hours in Grey Bruce: 3 Saugeen Shores
- 2351 confirmed cases
- 28 active cases
- 82 active high-risk contacts
- 2296 resolved cases
- 1 confirmed local active cases hospitalized in Grey Bruce due to COVID-19
  - 1 confirmed case from Grey Bruce is hospitalized outside of Grey Bruce due to COVID-19
- 15 deaths in Grey Bruce
  - +1 death related to a Grey Bruce resident that acquired the infection and was treated outside of Grey Bruce
  - +7 deaths related to Grey Bruce residents that acquired the infection in Grey Bruce however passed away outside of Grey Bruce
  - Local and Provincial data may not align as cases with unconfirmed cause of death are not included above but <u>are</u> included in the Provincial data.
- 120 cases reported in health care workers; reports health care workers living in Grey Bruce and working both in and outside Grey Bruce

## Active Outbreaks:

- 0 Facility(ies) in COVID-19 outbreak. Reported in Hospitals
- 0 Facility(ies) in COVID-19 outbreak. Reported in Long-Term Care/Retirement Homes
- 0 Facility(ies) in COVID-19 outbreak. Reported in <u>Schools</u>
- 0 Facility(ies) in COVID-19 outbreak. Reported in <u>Childcare Centres</u>

Dismissed Cohort(s) – based on 1 case (probable or confirmed) - (more than 1 confirmed case triggers outbreak)

- <u>O Childcare Facility(ies) reporting dismissed cohort(s)</u>
- <u>2 School(s) reporting dismissed cohorts(s)</u>
  - 1 cohort(s) Saugeen District Senior School
  - 1 cohort(s) Port Elgin Saugeen Central School

#### Vaccine – for detailed information please visit Website and Dashboard

- 1,588 COVID-19 vaccines given in the past 7 days
- 237,256 total doses of COVID-19 vaccine administered in Grey and Bruce

## Future Vaccination Planning: Vaccine Schedule

- For week of October 4th, first and second dose Pop-Up vaccine Clinics details at Vaccine Schedule
- Clinics are walk-in, no appointment needed. Please review the schedule above.

### Actions Taken In the Past 24 Hours:

- Media Release Message from the MOH Seasonal Celebrations
- GBHU COVID-19 Team continue with case and contact management, reporting, and responding to COVID-19 related calls. Contact tracing exceeds provincial targets with 100% of all cases contacted within 24 hours
- GBHU Team continue to ensure essential public health activities not related to COVID-19

#### Provincial COVID-19 Data - https://covid-19.ontario.ca/data

- Provincial Testing Data
- <u>Provincial Hospitalization Data</u>
- <u>Provincial Likely Source of Infection Data</u>
- <u>Raw Data to Download Provincial</u>

## PLEASE NOTE: All data is preliminary and subject to change. Future situation reports will be updated accordingly.

#### **Media Relations**

Media inquiries should be directed to <u>AdminMedicalOfficer@publichealthgreybruce.on.ca</u> 519-376-9420 or 1-800-263-3456 ext. 3940

Vaccine data overview not available on holidays and weekends. Will be updated Tuesday, October 12.

Resolved and Active Case by Municipality data not available on holidays and weekends. Will be updated Tuesday, October 12.



October 8, 2021

Current Situation: The province, including Grey Bruce, are in <u>Step 3</u>

# Follow the 3 W's – <u>W</u>ash hands frequently, <u>W</u>atch distance (ideally 6ft), and <u>W</u>ear face covering correctly, and the 2 A's - <u>A</u>void Crowds and <u>A</u>rrange for outdoor activities instead of indoors whenever possible.

GET YOUR VACCINE – <u>SEE THE SCHEDULE</u>

Case counts and vaccine data is taken from GBHU Epidemiological Reports as of 23:59 hrs, October 7, 2021: All data is preliminary and subject to change. Future situation reports will be updated accordingly.

- 5 new cases reported in past 24 hours in Grey Bruce: 2 Saugeen Shores, 2 Southgate, 1 West Grey
- 2348 confirmed cases
- 26 active cases
- 84 active high-risk contacts
- 2295 resolved cases
- 1 confirmed local active cases hospitalized in Grey Bruce due to COVID-19
  - $\circ$  1 confirmed case from Grey Bruce is hospitalized outside of Grey Bruce due to COVID-19
- 15 deaths in Grey Bruce
  - +1 death related to a Grey Bruce resident that acquired the infection and was treated outside of Grey Bruce
  - +7 deaths related to Grey Bruce residents that acquired the infection in Grey Bruce however passed away outside of Grey Bruce
  - Local and Provincial data may not align as cases with unconfirmed cause of death are not included above but <u>are</u> included in the Provincial data.
- 120 cases reported in health care workers; reports health care workers living in Grey Bruce and working both in and outside Grey Bruce

## **Active Outbreaks:**

- 0 Facility(ies) in COVID-19 outbreak. Reported in Hospitals
- 0 Facility(ies) in COVID-19 outbreak. Reported in Long-Term Care/Retirement Homes
- 0 Facility(ies) in COVID-19 outbreak. Reported in <u>Schools</u>
- 0 Facility(ies) in COVID-19 outbreak. Reported in <u>Childcare Centres</u>

### Dismissed Cohort(s) – based on 1 case (probable or confirmed) - (more than 1 confirmed case triggers outbreak)

• <u>O Childcare Facility(ies) reporting dismissed cohort(s)</u>

• <u>O School(s) reporting dismissed cohorts(s)</u>

#### Vaccine – for detailed information please visit Website and Dashboard

- 1,588 COVID-19 vaccines given in the past 7 days
- 237,256 total doses of COVID-19 vaccine administered in Grey and Bruce

## Future Vaccination Planning: Vaccine Schedule

- For week of October 4th, first and second dose Pop-Up vaccine Clinics details at Vaccine Schedule
- Clinics are walk-in, no appointment needed. Please review the schedule above.

### Actions Taken In the Past 24 Hours:

- GBHU COVID-19 Team continue with case and contact management, reporting, and responding to COVID-19 related calls. Contact tracing exceeds provincial targets with 100% of all cases contacted within 24 hours
- GBHU Team continue to ensure essential public health activities not related to COVID-19

Provincial COVID-19 Data - https://covid-19.ontario.ca/data

- Provincial Testing Data
- Provincial Hospitalization Data
- Provincial Likely Source of Infection Data
- <u>Raw Data to Download Provincial</u>

### PLEASE NOTE: All data is preliminary and subject to change. Future situation reports will be updated accordingly.

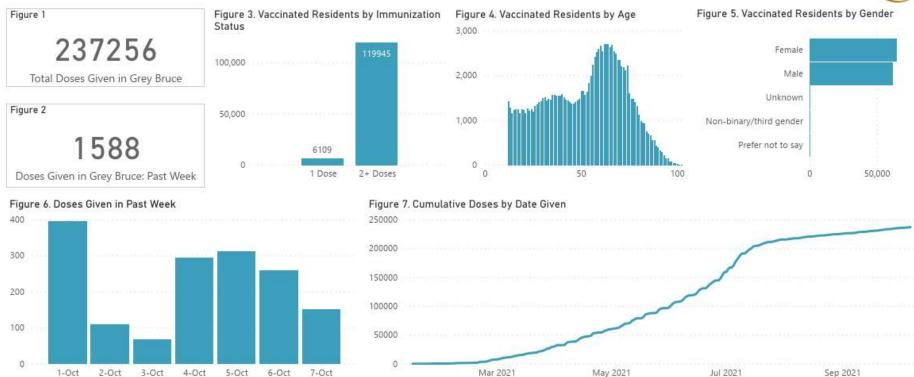
#### **Media Relations**

Media inquiries should be directed to AdminMedicalOfficer@publichealthgreybruce.on.ca 519-376-9420 or 1-800-263-3456 ext. 3940

## Vaccine Data Overview Report

# **GREY BRUCE COVID-19 VACCINATION OVERVIEW**



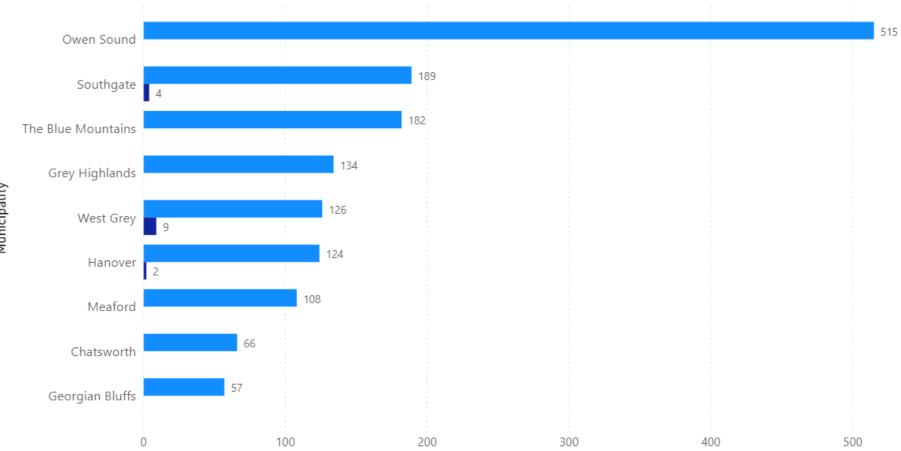


Data notes: Figures 1, 2, 6, and 7 represent COVID-19 vaccines administered in the Grey Bruce Health Region, both by the Grey Bruce Health Unit and participating partner organizations. These figures include all doses administered in Grey Bruce, regardless of whether they were given to Grey Bruce residents. These include first, second and any subsequent doses, and do not represent a unique count of individuals. Figures 3, 4, and 5 represent residents of Grey Bruce, who have received one or more doses of a COVID-19 vaccine, regardless of where the vaccine was received Data source: data extracted from COVax-ON via IntelliHEALTH.

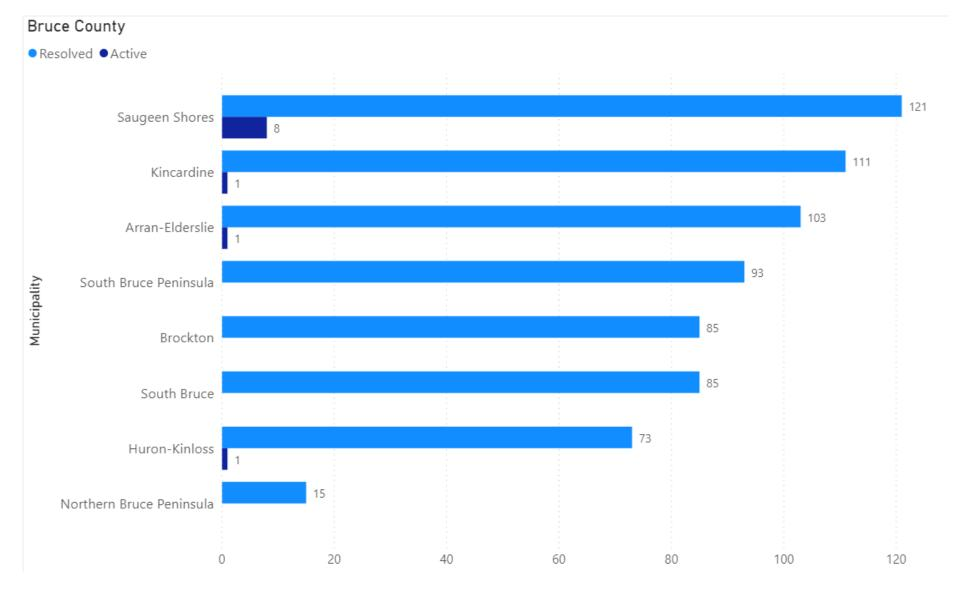
Data last refreshed October 8, 2021. Data are refreshed daily on weekdays and are current up to 11:59 PM on the previous day.

Grey County

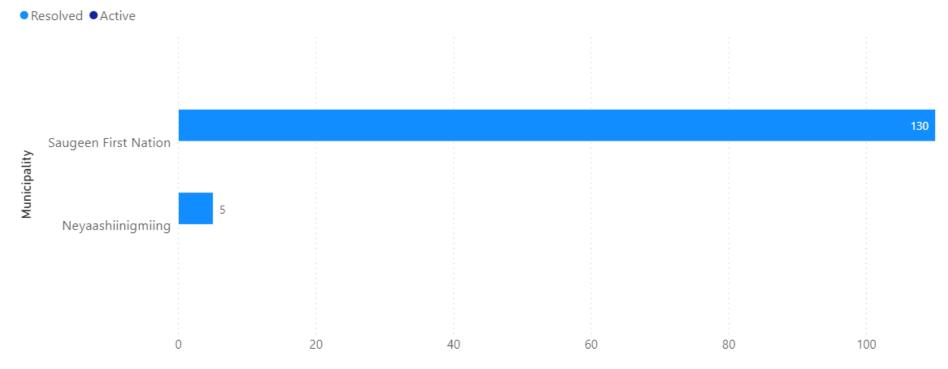
Resolved
Active



Municipality



### **First Nation Communities**





## Situation Report #569 COVID-19

Grey Bruce Health Unit | Incident Management System

October 7, 2021

### Current Situation: The province, including Grey Bruce, are in Step 3

### Follow the 3 W's – <u>W</u>ash hands frequently, <u>W</u>atch distance (ideally 6ft), and <u>W</u>ear face covering correctly, and the 2 A's - <u>A</u>void Crowds and <u>A</u>rrange for outdoor activities instead of indoors whenever possible. <u>GET YOUR VACCINE – SEE THE SCHEDULE</u>

## Case counts and vaccine data is taken from GBHU Epidemiological Reports as of 23:59 hrs, October 6, 2021: All data is preliminary and subject to change. Future situation reports will be updated accordingly.

- 4 new cases reported in past 24 hours in Grey Bruce: 2 Hanover, 2 Saugeen Shores
- 2343 confirmed cases
- 24 active cases
- 77 active high-risk contacts
- 2292 resolved cases
- 1 confirmed local active cases hospitalized in Grey Bruce due to COVID-19
- 15 deaths in Grey Bruce
  - +1 death related to a Grey Bruce resident that acquired the infection and was treated outside of Grey Bruce
  - +7 deaths related to Grey Bruce residents that acquired the infection in Grey Bruce however passed away outside of Grey Bruce
  - Local and Provincial data may not align as cases with unconfirmed cause of death are not included above but <u>are</u> included in the Provincial data.
- 120 cases reported in health care workers; reports health care workers living in Grey Bruce and working both in and outside Grey Bruce

### Active Outbreaks:

- 0 Facility(ies) in COVID-19 outbreak. Reported in Hospitals
- 0 Facility(ies) in COVID-19 outbreak. Reported in <u>Long-Term Care/Retirement Homes</u>
- 0 Facility(ies) in COVID-19 outbreak. Reported in <u>Schools</u>
- 0 Facility(ies) in COVID-19 outbreak. Reported in <u>Childcare Centres</u>

#### Dismissed Cohort(s) – based on 1 case (probable or confirmed) - (more than 1 confirmed case triggers outbreak)

- <u>O Childcare Facility(ies) reporting dismissed cohort(s)</u>
- <u>O School(s) reporting dismissed cohorts(s)</u>

#### Vaccine – for detailed information please visit Website and Dashboard

- 1,650 COVID-19 vaccines given in the past 7 days
- 237,031 total doses of COVID-19 vaccine administered in Grey and Bruce

### Future Vaccination Planning: Vaccine Schedule

- For week of October 4th, first and second dose Pop-Up vaccine Clinics details at Vaccine Schedule
- Clinics are walk-in, no appointment needed. Please review the schedule above.

### Actions Taken In the Past 24 Hours:

- GBHU COVID-19 Team continue with case and contact management, reporting, and responding to COVID-19 related calls. Contact tracing exceeds provincial targets with 100% of all cases contacted within 24 hours
- GBHU Team continue to ensure essential public health activities not related to COVID-19

Provincial COVID-19 Data - https://covid-19.ontario.ca/data

- Provincial Testing Data
- Provincial Hospitalization Data
- Provincial Likely Source of Infection Data
- <u>Raw Data to Download Provincial</u>

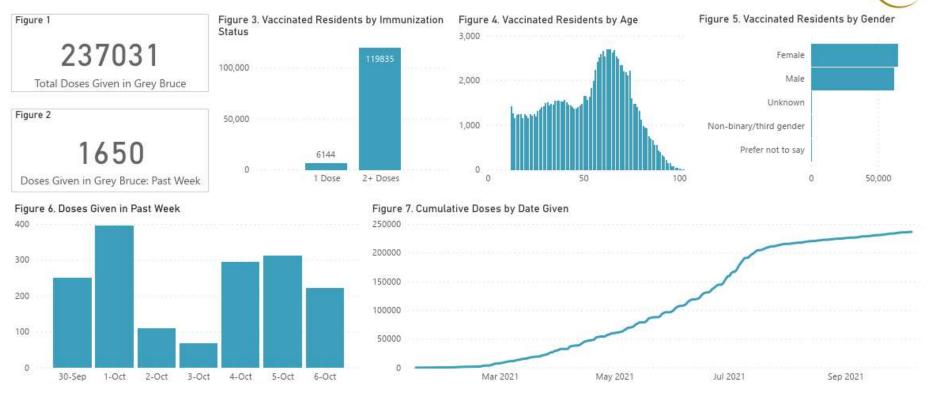
### PLEASE NOTE: All data is preliminary and subject to change. Future situation reports will be updated accordingly.

#### Media Relations

Media inquiries should be directed to AdminMedicalOfficer@publichealthgreybruce.on.ca 519-376-9420 or 1-800-263-3456 ext. 3940

## Vaccine Data Overview Report

## **GREY BRUCE COVID-19 VACCINATION OVERVIEW**



PUBLIC

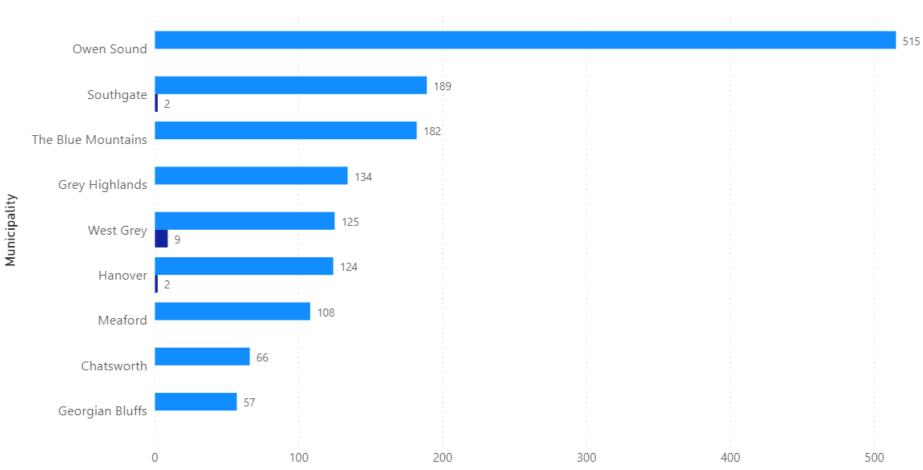
FALTH

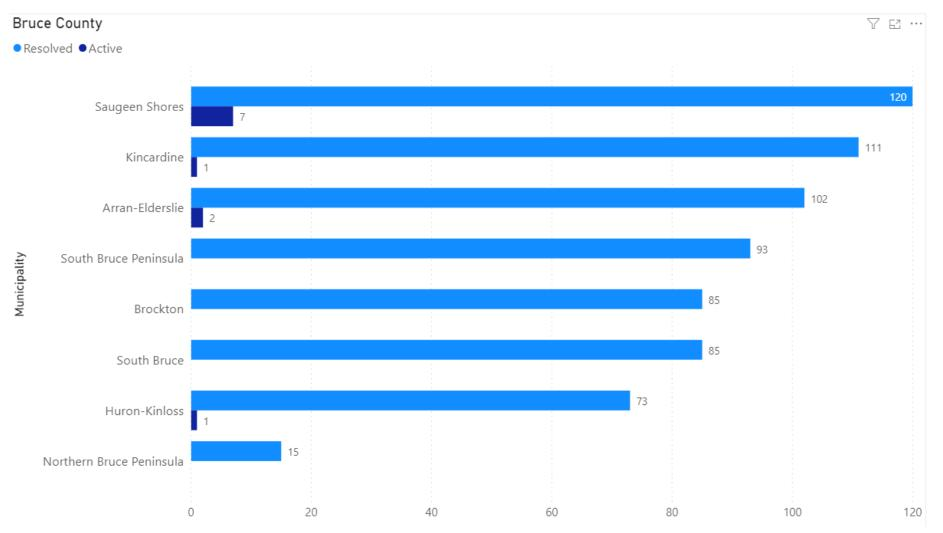
Data notes: Figures 1, 2, 6, and 7 represent COVID-19 vaccines administered in the Grey Bruce Health Region, both by the Grey Bruce Health Unit and participating partner organizations. These figures include all doses administered in Grey Bruce, regardless of whether they were given to Grey Bruce residents. These include first, second and any subsequent doses, and do not represent a unique count of individuals. Figures 3, 4, and 5 represent residents of Grey Bruce, who have received one or more doses of a COVID-19 vaccine, regardless of where the vaccine was received Data source: data extracted from COVax-ON via IntelliHEALTH.

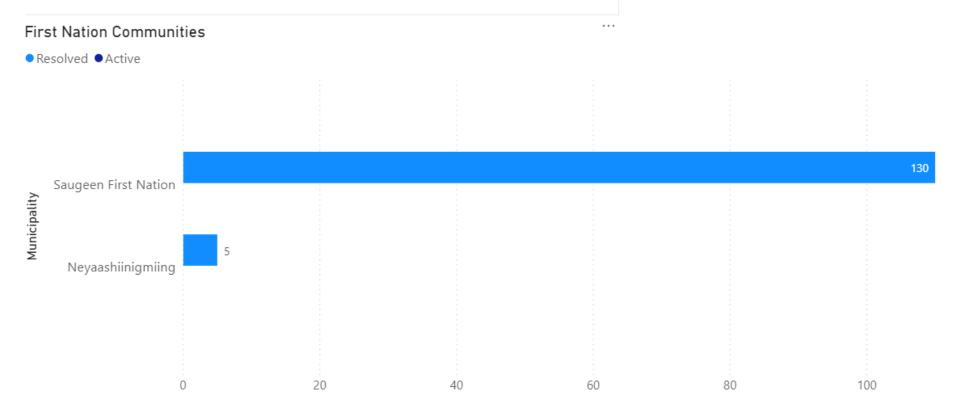
Data last refreshed October 7, 2021. Data are refreshed daily on weekdays and are current up to 11:59 PM on the previous day.

#### Grey County

Resolved Active









## Situation Report #568 COVID-19

Grey Bruce Health Unit | Incident Management System

October 6, 2021

## Current Situation: The province, including Grey Bruce, are in Step 3

## Follow the 3 W's – <u>W</u>ash hands frequently, <u>W</u>atch distance (ideally 6ft), and <u>W</u>ear face covering correctly, and the 2 A's - <u>A</u>void Crowds and <u>A</u>rrange for outdoor activities instead of indoors whenever possible. <u>GET YOUR VACCINE – SEE THE SCHEDULE</u>

Case counts and vaccine data is taken from GBHU Epidemiological Reports as of 23:59 hrs, October 5, 2021: All data is preliminary and subject to change. Future situation reports will be updated accordingly.

- 5 new cases reported in past 24 hours in Grey Bruce: 2 Saugeen Shores, 2 Southgate, 1 Huron-Kinloss
- 2339 confirmed cases
- 21 active cases
- 82 active high-risk contacts
- 2291 resolved cases
- 0 confirmed local active cases hospitalized in Grey Bruce due to COVID-19
- 15 deaths in Grey Bruce
  - +1 death related to a Grey Bruce resident that acquired the infection and was treated outside of Grey Bruce
  - +7 deaths related to Grey Bruce residents that acquired the infection in Grey Bruce however passed away outside of Grey Bruce
  - Local and Provincial data may not align as cases with unconfirmed cause of death are not included above but <u>are</u> included in the Provincial data.
  - 120 cases reported in health care workers; reports health care workers living in Grey Bruce and working both in and outside Grey Bruce

## **Active Outbreaks:**

- 0 Facility(ies) in COVID-19 outbreak. Reported in Hospitals
- 0 Facility(ies) in COVID-19 outbreak. Reported in Long-Term Care/Retirement Homes
- 0 Facility(ies) in COVID-19 outbreak. Reported in <u>Schools</u>
- 0 Facility(ies) in COVID-19 outbreak. Reported in Childcare Centres

### Dismissed Cohort(s) – based on 1 case (probable or confirmed) - (more than 1 confirmed case triggers outbreak)

- <u>0 Childcare Facility(ies) reporting dismissed cohort(s)</u>
- <u>O School(s) reporting dismissed cohorts(s)</u>

## Vaccine – for detailed information please visit Website and Dashboard

- 1,905 COVID-19 vaccines given in the past 7 days
- 236,741 total doses of COVID-19 vaccine administered in Grey and Bruce

### Future Vaccination Planning: Vaccine Schedule

- For week of October 4th, first and second dose Pop-Up vaccine Clinics details at Vaccine Schedule
- Clinics are walk-in, no appointment needed. Please review the schedule above.

### Actions Taken In the Past 24 Hours:

- Media Release Schools and Childcare Settings Stay Home, Screening and Isolation Reminder
- GBHU COVID-19 Team continue with case and contact management, reporting, and responding to COVID-19 related calls. Contact tracing exceeds provincial targets with 100% of all cases contacted within 24 hours
- GBHU Team continue to ensure essential public health activities not related to COVID-19

Provincial COVID-19 Data - https://covid-19.ontario.ca/data

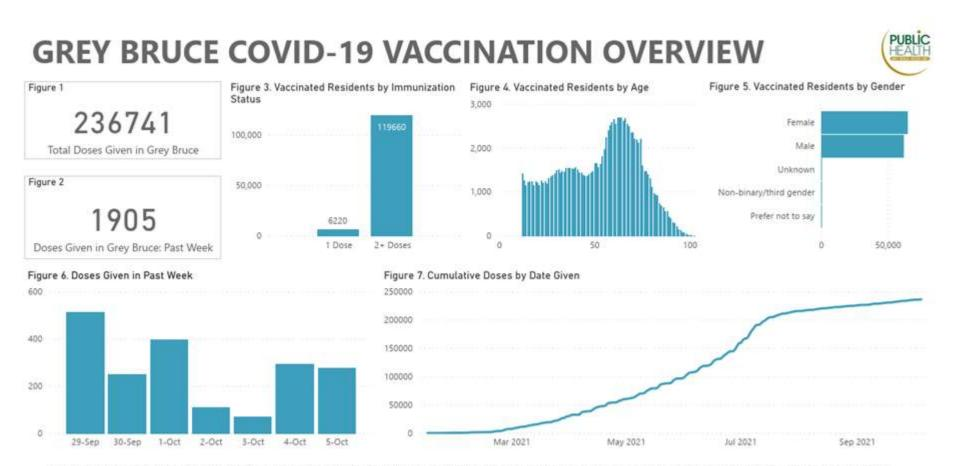
- Provincial Testing Data
- Provincial Hospitalization Data
- Provincial Likely Source of Infection Data
- <u>Raw Data to Download Provincial</u>

## PLEASE NOTE: All data is preliminary and subject to change. Future situation reports will be updated accordingly.

#### **Media Relations**

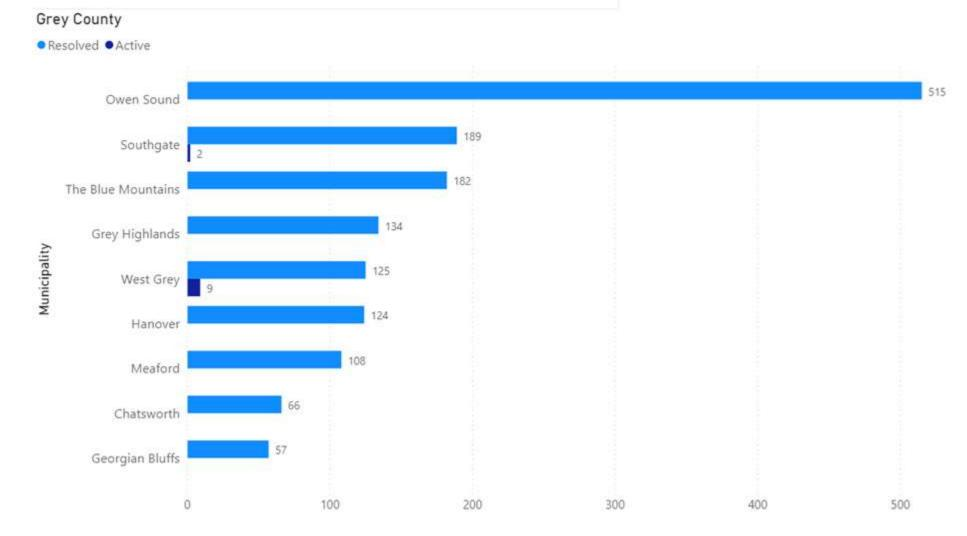
Media inquiries should be directed to <u>AdminMedicalOfficer@publichealthgreybruce.on.ca</u> 519-376-9420 or 1-800-263-3456 ext. 3940

## Vaccine Data Overview Report



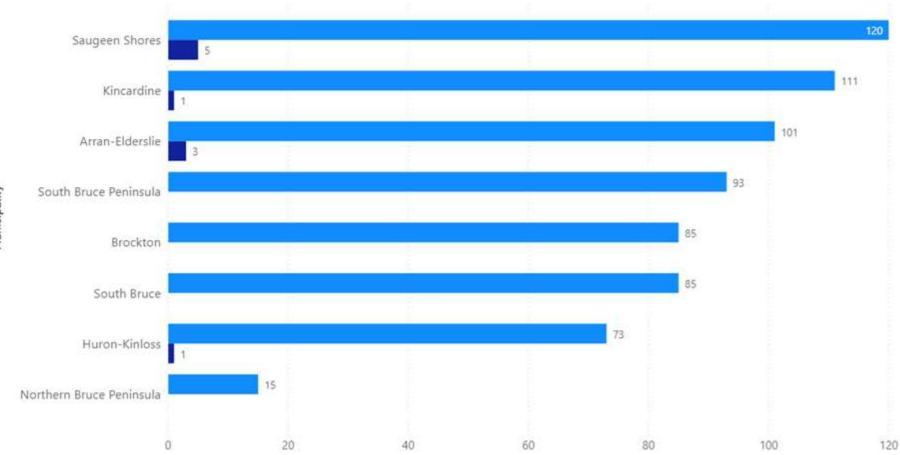
Data notes: Figures 1, 2, 6, and 7 represent COVID-19 vaccines administered in the Grey Bruce Health Region, both by the Grey Bruce Health Unit and participating partner organizations. These figures include all doses administered in Grey Bruce, regardless of whether they were given to Grey Bruce residents. These include first, second and any subsequent doses, and do not represent a unique count of individuals. Figures 3, 4, and 5 represent residents of Grey Bruce, who have received one or more doses of a COVID-19 vaccine, regardless of where the vaccine was received Data source: data extracted from COVax-ON via IntelliHEALTH.

Data last refreshed October 6, 2021. Data are refreshed daily on weekdays and are current up to 11:59 PM on the previous day.



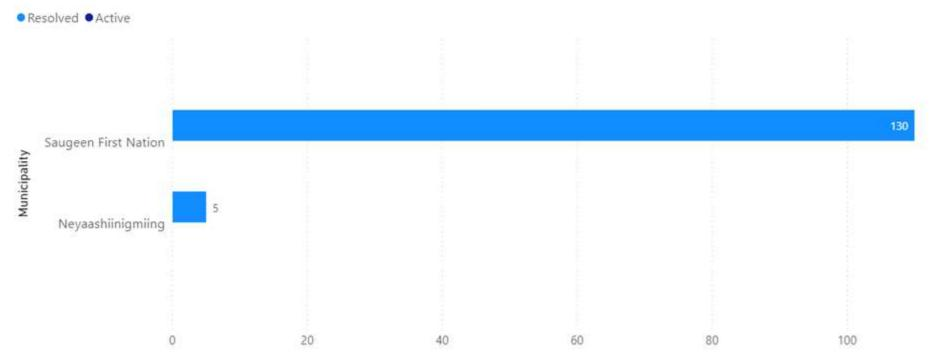
#### Bruce County

Resolved Active



Municipality

#### First Nation Communities





## Situation Report #567 COVID-19

Grey Bruce Health Unit | Incident Management System

October 5, 2021

## Current Situation: The province, including Grey Bruce, are in Step 3

## Follow the 3 W's – <u>W</u>ash hands frequently, <u>W</u>atch distance (ideally 6ft), and <u>W</u>ear face covering correctly, and the 2 A's - <u>A</u>void Crowds and <u>A</u>rrange for outdoor activities instead of indoors whenever possible. <u>GET YOUR VACCINE – SEE THE SCHEDULE</u>

Case counts and vaccine data is taken from GBHU Epidemiological Reports as of 23:59 hrs, October 4, 2021: All data is preliminary and subject to change. Future situation reports will be updated accordingly.

- 6 new cases reported in past 24 hours in Grey Bruce: 5 West Grey, 1 Southgate
- 2334 confirmed cases
- 18 active cases
- 65 active high-risk contacts
- 2295 resolved cases
- 0 confirmed local active cases hospitalized in Grey Bruce due to COVID-19
- 15 deaths in Grey Bruce
  - +1 death related to a Grey Bruce resident that acquired the infection and was treated outside of Grey Bruce
  - +7 deaths related to Grey Bruce residents that acquired the infection in Grey Bruce however passed away outside of Grey Bruce
  - Local and Provincial data may not align as cases with unconfirmed cause of death are not included above but <u>are</u> included in the Provincial data.
- 120 cases reported in health care workers; reports health care workers living in Grey Bruce and working both in and outside Grey Bruce

## **Active Outbreaks:**

- 0 Facility(ies) in COVID-19 outbreak. Reported in Hospitals
- 0 Facility(ies) in COVID-19 outbreak. Reported in Long-Term Care/Retirement Homes
- 0 Facility(ies) in COVID-19 outbreak. Reported in Schools
- 0 Facility(ies) in COVID-19 outbreak. Reported in Childcare Centres

### Dismissed Cohort(s) – based on 1 case (probable or confirmed) - (more than 1 confirmed case triggers outbreak)

- <u>O Childcare Facility(ies) reporting dismissed cohort(s)</u>
- <u>O School(s) reporting dismissed cohorts(s)</u>

## Vaccine – for detailed information please visit Website and Dashboard

- 2,072 COVID-19 vaccines given in the past 7 days
- 236,284 total doses of COVID-19 vaccine administered in Grey and Bruce

### Future Vaccination Planning: Vaccine Schedule

- For week of October 4th, first and second dose Pop-Up vaccine Clinics details at Vaccine Schedule
- Clinics are walk-in, no appointment needed. Please review the schedule above.

### Actions Taken In the Past 24 Hours:

- GBHU COVID-19 Team continue with case and contact management, reporting, and responding to COVID-19 related calls. Contact tracing exceeds provincial targets with 100% of all cases contacted within 24 hours
- GBHU Team continue to ensure essential public health activities not related to COVID-19

Provincial COVID-19 Data - https://covid-19.ontario.ca/data

- Provincial Testing Data
- Provincial Hospitalization Data
- Provincial Likely Source of Infection Data
- <u>Raw Data to Download Provincial</u>

### PLEASE NOTE: All data is preliminary and subject to change. Future situation reports will be updated accordingly.

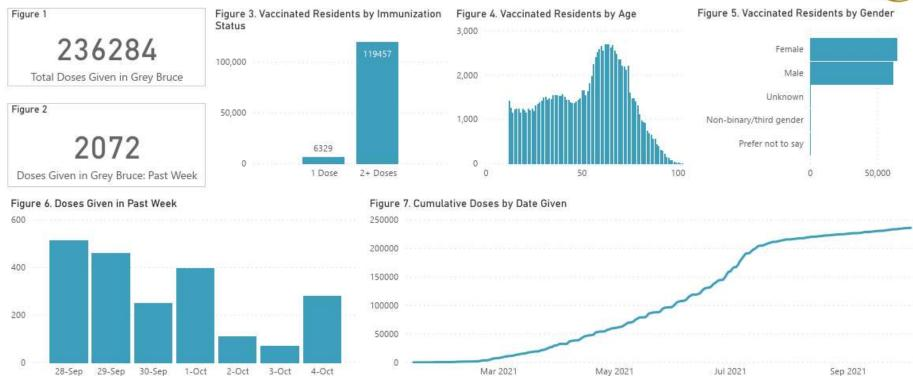
#### **Media Relations**

Media inquiries should be directed to AdminMedicalOfficer@publichealthgreybruce.on.ca 519-376-9420 or 1-800-263-3456 ext. 3940

Vaccine Data Overview Report

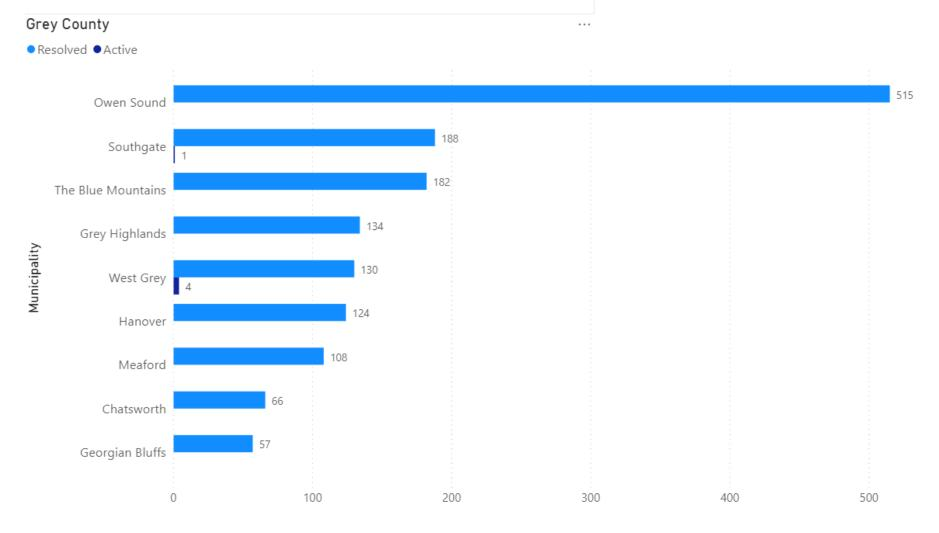
# **GREY BRUCE COVID-19 VACCINATION OVERVIEW**

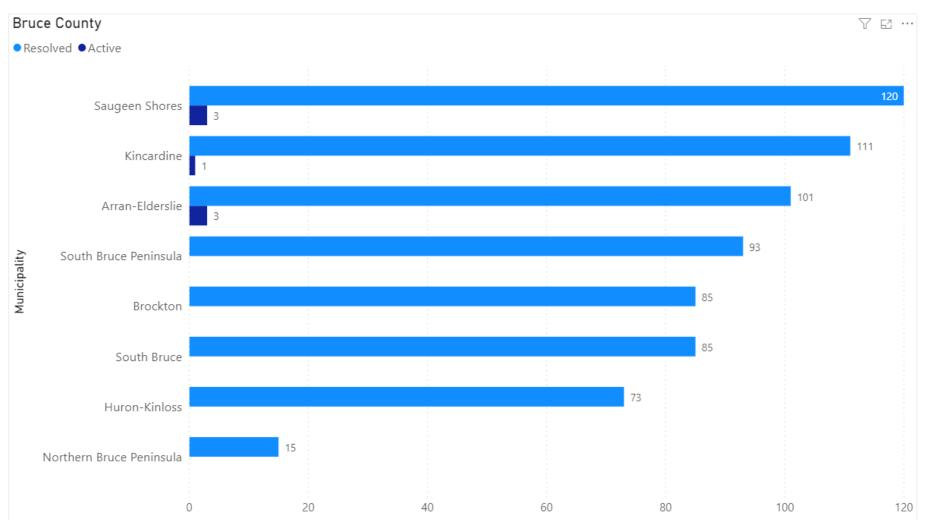




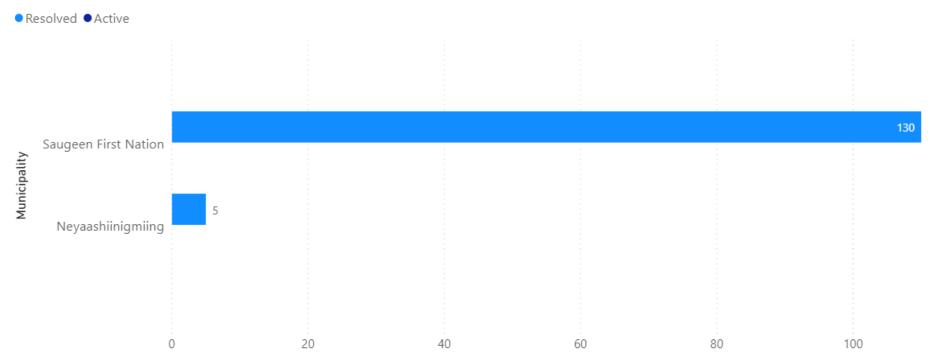
Data notes: Figures 1, 2, 6, and 7 represent COVID-19 vaccines administered in the Grey Bruce Health Region, both by the Grey Bruce Health Unit and participating partner organizations. These figures include all doses administered in Grey Bruce, regardless of whether they were given to Grey Bruce residents. These include first, second and any subsequent doses, and do not represent a unique count of individuals. Figures 3, 4, and 5 represent residents of Grey Bruce, who have received one or more doses of a COVID-19 vaccine, regardless of where the vaccine was received Data source: data extracted from COVax-ON via IntelliHEALTH.

Data last refreshed October 5, 2021. Data are refreshed daily on weekdays and are current up to 11:59 PM on the previous day.





#### First Nation Communities





## Situation Report #566 COVID-19

Grey Bruce Health Unit | Incident Management System

October 4, 2021

## Current Situation: The province, including Grey Bruce, are in Step 3

## Follow the 3 W's – <u>W</u>ash hands frequently, <u>W</u>atch distance (ideally 6ft), and <u>W</u>ear face covering correctly, and the 2 A's - <u>A</u>void Crowds and <u>A</u>rrange for outdoor activities instead of indoors whenever possible. <u>GET YOUR VACCINE – SEE THE SCHEDULE</u>

Case counts and vaccine data is taken from GBHU Epidemiological Reports as of 23:59 hrs, October 3, 2021: All data is preliminary and subject to change. Future situation reports will be updated accordingly.

- 5 new cases reported in past 24 hours in Grey Bruce: 3 West Grey, 2 Arran-Elderslie
- 2328 confirmed cases
- 15 active cases
- 58 active high-risk contacts
- 2287 resolved cases
- 2 confirmed local active cases hospitalized in Grey Bruce due to COVID-19
- 15 deaths in Grey Bruce
  - +1 death related to a Grey Bruce resident that acquired the infection and was treated outside of Grey Bruce
  - +7 deaths related to Grey Bruce residents that acquired the infection in Grey Bruce however passed away outside of Grey Bruce
  - Local and Provincial data may not align as cases with unconfirmed cause of death are not included above but <u>are</u> included in the Provincial data.
- 120 cases reported in health care workers; reports health care workers living in Grey Bruce and working both in and outside Grey Bruce

## **Active Outbreaks:**

- 0 Facility(ies) in COVID-19 outbreak. Reported in Hospitals
- 0 Facility(ies) in COVID-19 outbreak. Reported in Long-Term Care/Retirement Homes
- 0 Facility(ies) in COVID-19 outbreak. Reported in <u>Schools</u>
- 0 Facility(ies) in COVID-19 outbreak. Reported in Childcare Centres

### Dismissed Cohort(s) – based on 1 case (probable or confirmed) - (more than 1 confirmed case triggers outbreak)

- <u>O Childcare Facility(ies) reporting dismissed cohort(s)</u>
- <u>O School(s) reporting dismissed cohorts(s)</u>

## Vaccine – for detailed information please visit Website and Dashboard

- 1,998 COVID-19 vaccines given in the past 7 days
- 235,815 total doses of COVID-19 vaccine administered in Grey and Bruce
  - Reached 80% of the eligible population vaccinated with 2 doses

#### Future Vaccination Planning: Vaccine Schedule

- For week of October 4th, first and second dose Pop-Up vaccine Clinics details at Vaccine Schedule
- Clinics are walk-in, no appointment needed. Please review the schedule above.

#### Actions Taken In the Past 24 Hours:

- Media Release GBHU Vaccine Clinics October 4 October 8
- GBHU COVID-19 Team continue with case and contact management, reporting, and responding to COVID-19 related calls. Contact tracing exceeds provincial targets with 100% of all cases contacted within 24 hours
- GBHU Team continue to ensure essential public health activities not related to COVID-19

Provincial COVID-19 Data - https://covid-19.ontario.ca/data

- Provincial Testing Data
- Provincial Hospitalization Data
- Provincial Likely Source of Infection Data
- <u>Raw Data to Download Provincial</u>

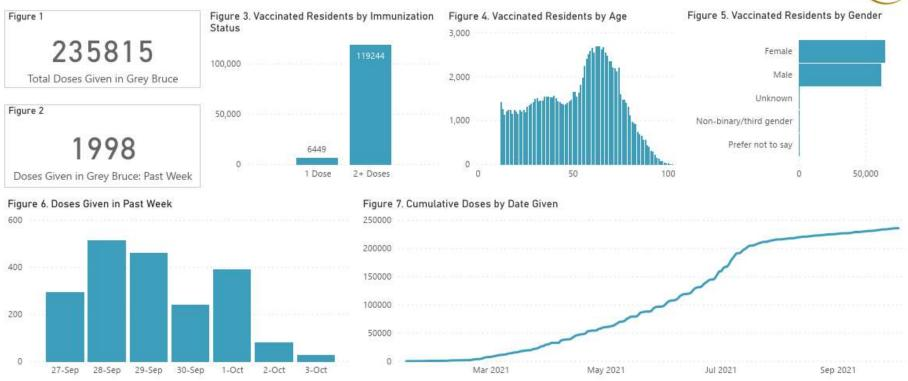
#### PLEASE NOTE: All data is preliminary and subject to change. Future situation reports will be updated accordingly.

#### **Media Relations**

Media inquiries should be directed to <u>AdminMedicalOfficer@publichealthgreybruce.on.ca</u> 519-376-9420 or 1-800-263-3456 ext. 3940

## Vaccine Data Overview Report

# **GREY BRUCE COVID-19 VACCINATION OVERVIEW**



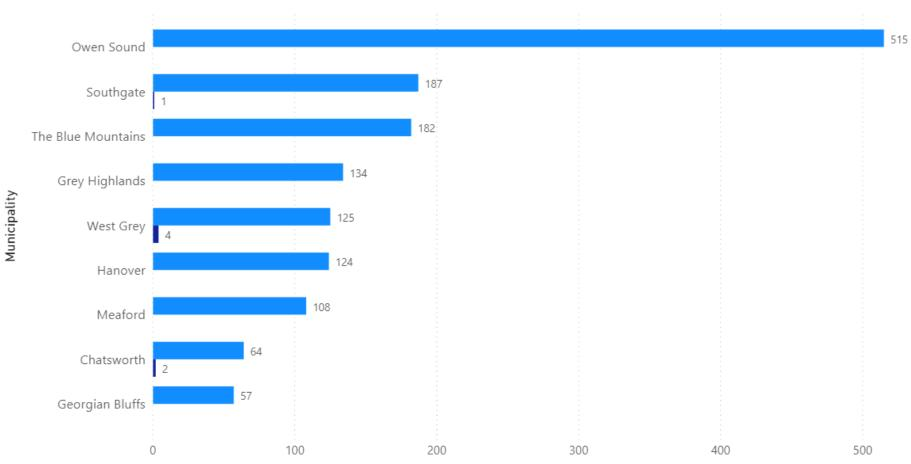
PUBLIC

Data notes: Figures 1, 2, 6, and 7 represent COVID-19 vaccines administered in the Grey Bruce Health Region, both by the Grey Bruce Health Unit and participating partner organizations. These figures include all doses administered in Grey Bruce, regardless of whether they were given to Grey Bruce residents. These include first, second and any subsequent doses, and do not represent a unique count of individuals. Figures 3, 4, and 5 represent residents of Grey Bruce, who have received one or more doses of a COVID-19 vaccine, regardless of where the vaccine was received Data source: data extracted from COVax-ON via IntelliHEALTH.

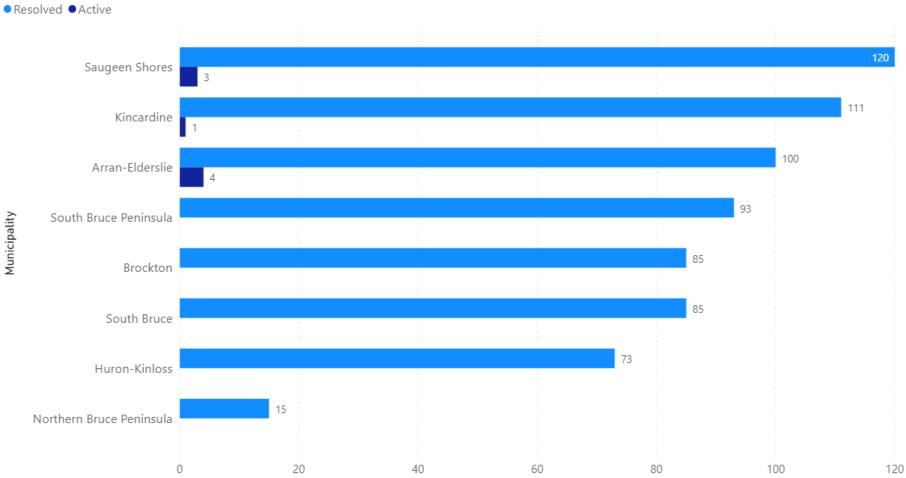
Data last refreshed October 4, 2021. Data are refreshed daily on weekdays and are current up to 11:59 PM on the previous day.

### Grey County

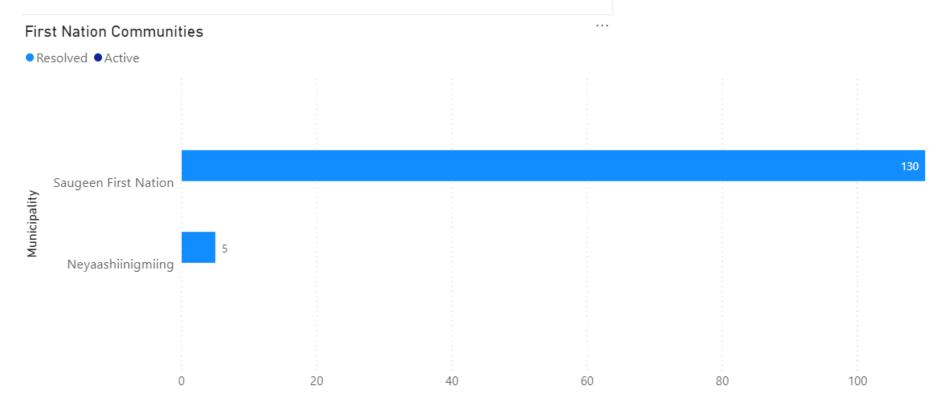
Resolved
Active



#### Bruce County



Municipality





## Situation Report #565 COVID-19

Grey Bruce Health Unit | Incident Management System

October 3, 2021

## Current Situation: The province, including Grey Bruce, are in Step 3

## Follow the 3 W's – <u>W</u>ash hands frequently, <u>W</u>atch distance (ideally 6ft), and <u>W</u>ear face covering correctly, and the 2 A's - <u>A</u>void Crowds and <u>A</u>rrange for outdoor activities instead of indoors whenever possible. <u>GET YOUR VACCINE – SEE THE SCHEDULE</u>

Case counts and vaccine data is taken from GBHU Epidemiological Reports as of 23:59 hrs, October 2, 2021: All data is preliminary and subject to change. Future situation reports will be updated accordingly.

- 1 new cases reported in past 24 hours in Grey Bruce: 1 West Grey
- 2324 confirmed cases
- 10 active cases
- 59 active high-risk contacts
- 2288 resolved cases
- 2 confirmed local active cases hospitalized in Grey Bruce due to COVID-19
- 14 deaths in Grey Bruce
  - +1 death related to a Grey Bruce resident that acquired the infection and was treated outside of Grey Bruce
  - +7 deaths related to Grey Bruce residents that acquired the infection in Grey Bruce however passed away outside of Grey Bruce
  - Local and Provincial data may not align as cases with unconfirmed cause of death are not included above but <u>are</u> included in the Provincial data.
- 120 cases reported in health care workers; reports health care workers living in Grey Bruce and working both in and outside Grey Bruce

## **Active Outbreaks:**

- 0 Facility(ies) in COVID-19 outbreak. Reported in Hospitals
- 0 Facility(ies) in COVID-19 outbreak. Reported in Long-Term Care/Retirement Homes
- 0 Facility(ies) in COVID-19 outbreak. Reported in Schools
- 0 Facility(ies) in COVID-19 outbreak. Reported in Childcare Centres

### Dismissed Cohort(s) – based on 1 case (probable or confirmed) - (more than 1 confirmed case triggers outbreak)

- <u>O Childcare Facility(ies) reporting dismissed cohort(s)</u>
- <u>O School(s) reporting dismissed cohorts(s)</u>

## Vaccine – for detailed information please visit Website and Dashboard

- 2,431 COVID-19 vaccines given in the past 7 days
- 235,257 total doses of COVID-19 vaccine administered in Grey and Bruce

### Future Vaccination Planning: Vaccine Schedule

- For week of September 27, first and second dose Pop-Up vaccine Clinics details at Vaccine Schedule
- Clinics are walk-in, no appointment needed. Please review the schedule above.

#### Actions Taken In the Past 24 Hours:

- GBHU COVID-19 Team continue with case and contact management, reporting, and responding to COVID-19 related calls. Contact tracing exceeds provincial targets with 100% of all cases contacted within 24 hours
- GBHU Team continue to ensure essential public health activities not related to COVID-19

Provincial COVID-19 Data - https://covid-19.ontario.ca/data

- Provincial Testing Data
- Provincial Hospitalization Data
- Provincial Likely Source of Infection Data
- <u>Raw Data to Download Provincial</u>

#### PLEASE NOTE: All data is preliminary and subject to change. Future situation reports will be updated accordingly.

#### **Media Relations**

Media inquiries should be directed to <u>AdminMedicalOfficer@publichealthgreybruce.on.ca</u> 519-376-9420 or 1-800-263-3456 ext. 3940

Vaccine data overview not available on holidays and weekends. Will be updated Monday, October 4.

Resolved and Active Case by Municipality data not available on holidays and weekends. Will be updated Monday, October 4.



## Situation Report #564 COVID-19

Grey Bruce Health Unit | Incident Management System

### Current Situation: The province, including Grey Bruce, are in Step 3

# Follow the 3 W's – <u>W</u>ash hands frequently, <u>W</u>atch distance (ideally 6ft), and <u>W</u>ear face covering correctly, and the 2 A's - <u>A</u>void Crowds and <u>A</u>rrange for outdoor activities instead of indoors whenever possible.

GET YOUR VACCINE - SEE THE SCHEDULE

## Case counts and vaccine data is taken from GBHU Epidemiological Reports as of 23:59 hrs, October 1, 2021: All data is preliminary and subject to change. Future situation reports will be updated accordingly.

- 4 new cases reported in past 24 hours in Grey Bruce: 1 Arran Elderslie, 1 Saugeen Shores, 1 Southgate, 1 West Grey
- 2323 confirmed cases
- 14 active cases
- 71 active high-risk contacts
- 2283 resolved cases
- 2 confirmed local active cases hospitalized in Grey Bruce due to COVID-19
- 14 deaths in Grey Bruce
  - +1 death related to a Grey Bruce resident that acquired the infection and was treated outside of Grey Bruce
  - +7 deaths related to Grey Bruce residents that acquired the infection in Grey Bruce however passed away outside of Grey Bruce
  - Local and Provincial data may not align as cases with unconfirmed cause of death are not included above but <u>are</u> included in the Provincial data.
- 120 cases reported in health care workers; reports health care workers living in Grey Bruce and working both in and outside Grey Bruce

### **Active Outbreaks:**

- 0 Facility(ies) in COVID-19 outbreak. Reported in Hospitals
- 0 Facility(ies) in COVID-19 outbreak. Reported in <u>Long-Term Care/Retirement Homes</u>
- 0 Facility(ies) in COVID-19 outbreak. Reported in Schools
- 0 Facility(ies) in COVID-19 outbreak. Reported in Childcare Centres

#### Dismissed Cohort(s) – based on 1 case (probable or confirmed) - (more than 1 confirmed case triggers outbreak)

- 1 Childcare Facility(ies) reporting dismissed cohort(s)
  - Kids N Us Childcare Centre Dundalk
- <u>O School(s) reporting dismissed cohorts(s)</u>

#### Vaccine – for detailed information please visit Website and Dashboard

- 2,431 COVID-19 vaccines given in the past 7 days
- 235,257 total doses of COVID-19 vaccine administered in Grey and Bruce

### Future Vaccination Planning: Vaccine Schedule

- For week of September 27, first and second dose Pop-Up vaccine Clinics details at Vaccine Schedule
- Clinics are walk-in, no appointment needed. Please review the schedule above.

### Actions Taken In the Past 24 Hours:

- GBHU COVID-19 Team continue with case and contact management, reporting, and responding to COVID-19 related calls. Contact tracing exceeds provincial targets with 100% of all cases contacted within 24 hours
- GBHU Team continue to ensure essential public health activities not related to COVID-19

Provincial COVID-19 Data - https://covid-19.ontario.ca/data

- Provincial Testing Data
- Provincial Hospitalization Data
- Provincial Likely Source of Infection Data
- <u>Raw Data to Download Provincial</u>

#### PLEASE NOTE: All data is preliminary and subject to change. Future situation reports will be updated accordingly.

#### Media Relations

Media inquiries should be directed to AdminMedicalOfficer@publichealthgreybruce.on.ca 519-376-9420 or 1-800-263-3456 ext. 3940

Vaccine data overview not available on holidays and weekends. Will be updated Monday, October 4.

Resolved and Active Case by Municipality data not available on holidays and weekends. Will be updated Monday, October 4.



## Situation Report #563 COVID-19

Grey Bruce Health Unit | Incident Management System

October 1, 2021

Current Situation: The province, including Grey Bruce, are in Step 3

## Follow the 3 W's – <u>W</u>ash hands frequently, <u>W</u>atch distance (ideally 6ft), and <u>W</u>ear face covering correctly, and the 2 A's - <u>A</u>void Crowds and <u>A</u>rrange for outdoor activities instead of indoors whenever possible. <u>GET YOUR VACCINE – SEE THE SCHEDULE</u>

# Case counts and vaccine data is taken from GBHU Epidemiological Reports as of 23:59 hrs, September 30, 2021: All data is preliminary and subject to change. Future situation reports will be updated accordingly.

- 4 new cases reported in past 24 hours in Grey Bruce: 1 Grey Highlands 1 Kincardine, 2 Saugeen Shores
- 2319 confirmed cases
- 12 active cases
- 54 active high-risk contacts
- 2281 resolved cases
- 2 confirmed local active cases hospitalized in Grey Bruce due to COVID-19
- 14 deaths in Grey Bruce
  - +1 death related to a Grey Bruce resident that acquired the infection and was treated outside of Grey Bruce
  - +7 deaths related to Grey Bruce residents that acquired the infection in Grey Bruce however passed away outside of Grey Bruce
  - Local and Provincial data may not align as cases with unconfirmed cause of death are not included above but <u>are</u> included in the Provincial data.
- 120 cases reported in health care workers; reports health care workers living in Grey Bruce and working both in and outside Grey Bruce

## **Active Outbreaks:**

- 0 Facility(ies) in COVID-19 outbreak. Reported in Hospitals
- 0 Facility(ies) in COVID-19 outbreak. Reported in Long-Term Care/Retirement Homes
- 0 Facility(ies) in COVID-19 outbreak. Reported in Schools
- 0 Facility(ies) in COVID-19 outbreak. Reported in Childcare Centres

### Dismissed Cohort(s) – based on 1 case (probable or confirmed) - (more than 1 confirmed case triggers outbreak)

- <u>1 Childcare Facility(ies) reporting dismissed cohort(s)</u>
  - Kids N Us Childcare Centre Dundalk
- <u>O School(s) reporting dismissed cohorts(s)</u>

### Vaccine – for detailed information please visit Website and Dashboard

- 2,431 COVID-19 vaccines given in the past 7 days
- 235,257 total doses of COVID-19 vaccine administered in Grey and Bruce

## Future Vaccination Planning: Vaccine Schedule

• For week of September 27, first and second dose Pop-Up vaccine Clinics – details at Vaccine Schedule

• Clinics are walk-in, no appointment needed. Please review the schedule above.

#### Actions Taken In the Past 24 Hours:

- GBHU COVID-19 Team continue with case and contact management, reporting, and responding to COVID-19 related calls. Contact tracing exceeds provincial targets with 100% of all cases contacted within 24 hours
- GBHU Team continue to ensure essential public health activities not related to COVID-19

Provincial COVID-19 Data - https://covid-19.ontario.ca/data

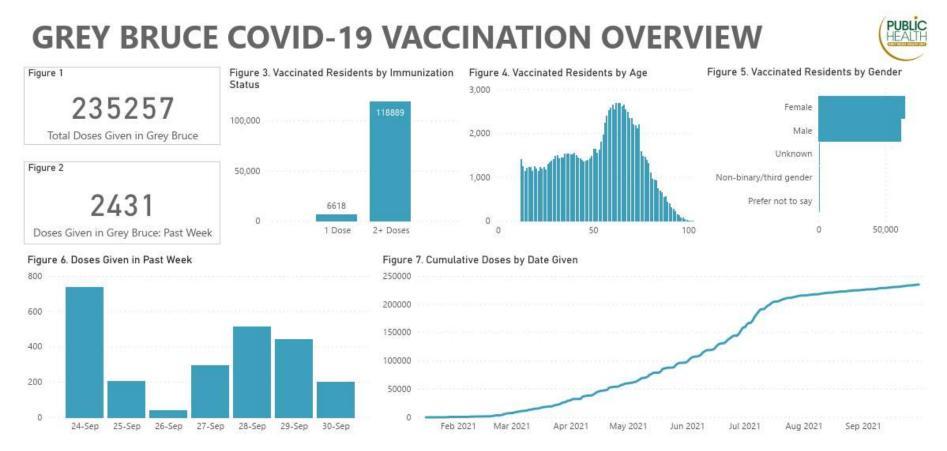
- Provincial Testing Data
- Provincial Hospitalization Data
- Provincial Likely Source of Infection Data
- <u>Raw Data to Download Provincial</u>

#### PLEASE NOTE: All data is preliminary and subject to change. Future situation reports will be updated accordingly.

#### **Media Relations**

Media inquiries should be directed to <u>AdminMedicalOfficer@publichealthgreybruce.on.ca</u> 519-376-9420 or 1-800-263-3456 ext. 3940

Vaccine Data Overview Report



Data notes: Figures 1, 2, 6, and 7 represent COVID-19 vaccines administered in the Grey Bruce Health Region, both by the Grey Bruce Health Unit and participating partner organizations. These figures include all doses administered in Grey Bruce, regardless of whether they were given to Grey Bruce residents. These include first, second and any subsequent doses, and do not represent a unique count of individuals. Figures 3, 4, and 5 represent residents of Grey Bruce, who have received one or more doses of a COVID-19 vaccine, regardless of where the vaccine was received Data source: data extracted from COVax-ON via IntelliHEALTH.

Data last refreshed October 1, 2021. Data are refreshed daily on weekdays and are current up to 11:59 PM on the previous day.

